

# YOLO COUNTY BOARD OF EDUCATION REGULAR BOARD MEETING

10/12/2021 03:30 PM

Yolo County Office of Education - 1280 Santa Anita Court, Suite 120, Woodland, CA 95776

Woodland Conference Room, Open Session - 3:30 PM



Printed: 10/08/2021 01:58 PM

# **AGENDA**

The Yolo County Office of Education's vision is to be a model of excellence in educational service, innovation, and impact.



Scan the above QR code with your phone to view this meeting agenda on your phone.

# **BOARD MEMBERS**

Matt Taylor, President Melissa Moreno, Vice President Carol Souza Cole Shelton Yip Tico Zendejas

1. OPENING PROCEDURES	6
1. Call to Order and Roll Call	7
2. Pledge of Allegiance	8
3. Land Acknowledgement Statement	9
4. Approval of Agenda  Motion to Approve Agenda.	10
5. Public Comment	11

This item is placed on the agenda for the purpose of providing visitors the opportunity to address the



Printed: 10/08/2021 01:58 PM

Boara on any Item(s) of pusiness that ages not appear on the formal agenaa. You may request recognition by completing the form provided at the door.

Visitors may also request recognition from the chairperson, to address the Board concerning an item on the agenda by completing the form provided at the door.

The Board reserves the right to establish a time limit on these discussions, or to refer them to the next regular meeting for further deliberation.

For those individuals who wish to make a public comment, please do so in the following manner:

• In person at the Yolo County Office of Education, 1280 Santa Anita Court, Suite 120 in the Woodland Conference Room. Please wear a mask and adhere to social distancing rules.

Comments may not exceed three (3) minutes.

2. REPORTS	12
<ol> <li>Board Member(s)/Superintendent/Superintendent's Advisory Team/Committee(s)</li> <li>a. Board Reports</li> <li>b. Superintendent         <ol> <li>i. Employee of the Month Recognition</li> <li>ii. California Indian Curriculum &amp; Professional Learning Advisory Update - Deb Bruns, Director, Teaching and Learning</li> <li>c. Superintendent's Advisory Team (SAT)</li> <li>d. Committees</li> <li>For Information.</li> </ol> </li> </ol>	13
2. Associations (This Item provides an opportunity for YEA/CSEA/AFSCME representatives to address the Board and public	18
3. CONSENT AGENDA These items are expected to be routine and non-controversial. They will be acted upon by the Board at one time without discussion unless a Trustee or citizen requests that an item(s) be removed for discussion and separate consideration. In that case the designated item(s) will be considered following approval of the	19

# Approval of Minutes:

remaining items:

- a. September 14, 2021 Regular Meeting
- b. TCCs



Printed: 10/08/2021 01:58 PM

ACTION ITEMS	34
<ol> <li>RESOLUTION #21-22/16 Declaring the Week of November 7-13, 2021 as California Retired Teachers Week</li> <li>Staff recommends approval of Resolution #21-22/16 Declaring the Week of November 7- 13, 2021 as California Retired Teachers Week</li> </ol>	35
<ol> <li>RESOLUTION #21-22/17 Sikh American Awareness and Appreciation Month - (November 2021)</li> <li>Staff recommends approval of Resolution #21-22/17 Sikh American Awareness and Appreciation Month - (November 2021)</li> </ol>	38
<ol> <li>RESOLUTION #21-22/19 Indigenous People's Day (October 11, 2021)</li> <li>Staff recommends approval of RESOLUTION #21-22/19 Indigenous People's Day -October 11, 2021</li> </ol>	41
<ol> <li>RESOLUTION #21-22/20 Native American Indian Heritage Month - November 2021</li> <li>Staff recommends approval of RESOLUTION #21-22/20 Native American Heritage Month - November 2021</li> </ol>	44
5. Committed Fund Balance  For action.	47
<ol> <li>Committed Fund Balance Pension Contribution </li> <li>For action.</li> </ol>	49
7. Adoption of the 2020-2021 and 2021-2022 Gann Limit 🕖 For action.	51
<ol> <li>ESSER III Expenditure Plan  This item is presented both for information and action. It is staff's recommendation that the board approve the plan as presented.</li> </ol>	53
<ol> <li>RESOLUTION #21-22/18 Resolution of the Yolo County Board of Education Regarding Brown Act Compliance and Possible Teleconferencing Pursuant to Government Code Section 54953, as Amended by Assembly Bill 361, During the COVID-19 Pandemic </li> <li>For Discussion and Possible Action.</li> </ol>	68
INFORMATION ITEMS	71
<ol> <li>Decennial Census Update Process for County Board Trustee Areas (2020)</li> <li>Presentation by David A. Soldani, Partner, Atkinson, Andelson, Loya, Ruud &amp; Romo.</li> <li>For Information and discussion.</li> </ol>	72
2. EPIC Charter Annual Report 🥏	00
This item is information only.	83
3. Juvenile Detention Facility Update 🥒	99
	1. RESOLUTION #21-22/16 Declaring the Week of November 7-13, 2021 as California Retired Teachers Week  Staff recommends approval of Resolution #21-22/16 Declaring the Week of November 7-13, 2021 as California Retired Teachers Week  2. RESOLUTION #21-22/17 Sikh American Awareness and Appreciation Month - (November 2021)  Staff recommends approval of Resolution #21-22/17 Sikh American Awareness and Appreciation Month - (November 2021)  3. RESOLUTION #21-22/19 Indigenous People's Day (October 11, 2021)  Staff recommends approval of RESOLUTION #21-22/19 Indigenous People's Day -October 11, 2021  4. RESOLUTION #21-22/20 Native American Indian Heritage Month - November 2021  Staff recommends approval of RESOLUTION #21-22/20 Native American Heritage Month - November 2021  5. Committed Fund Balance  For action.  6. Committed Fund Balance Pension Contribution  For action.  7. Adoption of the 2020-2021 and 2021-2022 Gann Limit  For action.  8. ESSER III Expenditure Plan  This item is presented both for information and action. It is staff's recommendation that the board approve the plan as presented.  9. RESOLUTION #21-22/18 Resolution of the Yolo County Board of Education Regarding Brown Act Compliance and Possible Teleconferencing Pursuant to Government Code Section 54953, as Amended by Assembly Bill 361, During the COVID-19 Pandemic For Discussion and Possible Action.  NFORMATION ITEMS  1. Decennial Census Update Process for County Board Trustee Areas (2020)  Presentation by David A. Soldani, Partner, Atkinson, Andelson, Loya, Ruud & Romo. For Information and discussion.  2. EPIC Charter Annual Report  This item is information only.



Printed: 10/08/2021 01:58 PM

7.	ADJOURNMENT	313
6.	Suggested Future Agenda Item(s)	312
	9. Monthly Board Financial Report  For information.	310
	8. 2021-2022 Budget Development Calendar Ø For information.	307
	7. 2020-2021 Unaudited Actuals  For information.	169
	<ul> <li>a. Enrollment update - this is a standing report to the Board</li> <li>b. Program - this is a standing report to the Board</li> <li>c. Financial Reports - this is a standing report to the Board</li> <li>d. Policy Council Meeting Agenda - this is a standing report to the Board</li> <li>e. Policy Council Meeting Minutes - this is a standing report to the Board</li> <li>For Information.</li> </ul>	
	6. Head Start/ Early Head Start Reports  The following reports are being presented to the Board as information:	129
	5. Monthly Attendance Report  This item is information only.	122
	This item is information only. 4. Curriculum Adoption Process  This item is for information only.	115

#### AGENDA PACKETS ARE AVAILABLE FOR REVIEW AT THE FOLLOWING LOCATIONS:

- Four calendar days prior to the meeting, a full Board packet is available for review at the office of the Yolo County Office of Education Reception Desk, 1280 Santa Anita Court, Suite #100, Woodland (8:00 a.m. 5 p.m., Monday through Friday excluding County Office of Education holidays).
- Agenda documents distributed to the Board less than 72 hours before the meeting will be made available at the office of the Yolo County Office of Education Reception Desk, 1280 Santa Anita Court, Suite #100, Woodland (8:00 a.m. - 5:00 p.m., Monday through Friday - excluding County Office of Education holidays). [Government Code section 54957.5]
- Board Agenda are posted outside the YCOE Administrative Office building at 1280 Santa Anita Court, Suite #100 and #120, in weather-protected glass cases.
- Four (4) calendar days prior to the meeting, a full Board packet is available for review on the Yolo County Office of Education website: www.ycoe.org



Printed: 10/08/2021 01:58 PM

# 1. OPENING PROCEDURES



Printed: 10/08/2021 01:58 PM

# 1. 1. Call to Order and Roll Call



Printed: 10/08/2021 01:58 PM

# 1. 2. Pledge of Allegiance



Printed: 10/08/2021 01:58 PM

# 1. 3. Land Acknowledgement Statement

#### Description

The Yocha Dehe Tribal Council approved a Land Acknowledgement Statement on July 23, 2019, which is applicable for use in Yolo County:

We should take a moment to acknowledge the land on which we are gathered. For thousands of years, this land has been the home of Patwin people. Today, there are three federally recognized Patwin tribes: Cachil Dehe Band of Wintun Indians of the Colusa Indian Community, Kletsel Dehe Band of Wintun Indians, and Yocha Dehe Wintun Nation.

The Patwin people have remained committed to the stewardship of this land over many centuries. It has been cherished and protected, as elders have instructed the young through generations. We are honored and grateful to be here today on their traditional lands.



Printed: 10/08/2021 01:58 PM

# 1. 4. Approval of Agenda

# Recommendation

Motion to Approve Agenda.



Printed: 10/08/2021 01:58 PM

#### 1. 5. Public Comment

# **Quick Summary / Abstract**

This item is placed on the agenda for the purpose of providing visitors the opportunity to address the Board on any item(s) of business that does not appear on the formal agenda. You may request recognition by completing the form provided at the door.

Visitors may also request recognition from the chairperson, to address the Board concerning an item on the agenda by completing the form provided at the door.

The Board reserves the right to establish a time limit on these discussions, or to refer them to the next regular meeting for further deliberation.

For those individuals who wish to make a public comment, please do so in the following manner:

 In person at the Yolo County Office of Education, 1280 Santa Anita Court, Suite 120 in the Woodland Conference Room. Please wear a mask and adhere to social distancing rules.

Comments may not exceed three (3) minutes.



Printed: 10/08/2021 01:58 PM

# 2. REPORTS



Printed: 10/08/2021 01:58 PM

# 2. 1. Board Member(s)/Superintendent/Superintendent's Advisory Team/Committee(s)



### **Quick Summary / Abstract**

- a. Board Reports
- b. Superintendent
  - i. Employee of the Month Recognition
  - ii. California Indian Curriculum & Professional Learning Advisory Update Deb Bruns, Director,

Teaching and Learning

- c. Superintendent's Advisory Team (SAT)
- d. Committees

#### Recommendation

For Information.

# **Supporting Documents**



**EMPLOYEES OF THE MONTH** 



Admin Services update 10.2021



2021- October Board Report - Ed Services

# \*\*EMPLOYEES OF THE MONTH\*\*

On behalf of the Superintendent's Advisory Team, it is my pleasure to announce

# Heather Williams, Sarah Jull, Jonathon Monin, Roni Morales, Caitlyn Tsutsui

as the Employees of the Month for October.

Heather, Sarah, Jonathan, Roni and Caitlyn have displayed a deep level of collaborative spirit to the students and staff on the Greengate campus. In response

to low Staff numbers, these educators have worked as a team with neighboring classes to ensure

that students receive the necessary supports while at school. They have provided a welcoming environment

for students to join their class during art, music therapy, communitybased instruction, and other

engaging activities (including practicing fire safety making s'mores).

All Special Education

staff have risen to the challenges that this year has brought so far and this team exemplifies that commitment.

#### **ADMINISTRATIVE SERVICES OCTOBER 2021 UPDATES**

Crissy Huey - Associate Superintendent, Administrative Services

#### **External Business Services**

Director, Veronica Moreno

- Final cash reconciliations with the County's books to close out FY 2020-21.
- Reviewing 2020-21 Unaudited Actual reports and will be submitting all files to CDE by October 15.

#### **Internal Business Services**

Director, Debra Hinely

- Closed the 2020-21 fiscal year and will submit the Unaudited Actuals Report to the state by October 15.
- Continue to adjust budgets with information that was unknown during budget development.
- Adding budgets to recently received monies.
- Ongoing budget meetings with programs.
- Adding prior year carryover from 2020-2021 to the 2021-2022 budget.
- Continue training new staff on day-to-day processes.
- Continue to recruit for the Senior Business Services Technician vacancy.

#### **Support Operations Services**

Director, Matthew Juchniewicz

# **Information & Technology Services**

Director, Carl Fahle

- New hire for the Network Systems Administrator position to start October 4.
- Implementation of new PO Change Order functionality within YCOE FIS (POCO).
- SIS/CALPADS Census Day, October 6, 2021.
- Support and consultation with Yolo County LEA's addressing SIS data governance for AB 167 signed by Governor Newsom earlier this month authorizing the use of independent study for students on COVID-19 quarantine.

#### **EDUCATIONAL SERVICES UPDATES**

#### Micah Studer – Assistant Superintendent, Equity and Support Services

- We kicked of our second annual ACSA Equity Academy which is co-directed by YCOE and Solano COE.
- We met with all our districts and charters regarding the ESSER III writing and approval process.
- We received formal approval of our YCOE LCAP document and are finalizing our YCOE ESSER
   III proposal for the board's consideration.

# <u>Teaching and Learning / College and Career Readiness Department Director, Deb Bruns</u>

- Thirty-four (34) school site teams in Yolo County are participating in Positive Behavior Interventions and Supports (PBIS) trainings. We launched trainings for Tier 1 (universal supports), Tier 2 (intervention supports) and Tier 2+ (2 cohorts for implementation support) in September. Site teams will attend monthly sessions throughout the school year. Learn more about the Yolo County PBIS Consortium trainings at <a href="https://www.ycoe.org/pbis">https://www.ycoe.org/pbis</a>
- Trainings in partnership with English Learner Roadmap Implementation for Systemic Excellence (EL RISE!) are underway including multi-session offerings for K-12 teachers and administrators too many to list here! Learn more about <u>YCOE's Multilingual Student Services</u> and our professional learning offerings at our new webpage.
- College & Career Readiness team has developed and is leading a series of "soft skills" (aka "employability skills") sessions this month for YCCP students.
- The Teaching & Learning Department is supporting Winters JUSD Professional Learning Day on October 11 with sessions on Designated & Integrated ELD for Elementary & Secondary teachers and on Elementary Science Instruction (taking students outdoors to support social emotional health, science instruction and literacy!)

#### Early Childhood Education (ECE) Department

# Director, Shannon McClarin

- Head Start Family Support Services Staff continue to recruit families. We are at 72% of enrollment overall, up 11% from last month!
- We have applied for additional American Rescue Plan funds offered through the CDE.
- Our work with our CDE Quality Grant funding is underway. This funding is to support quality
  programming in state funded, as well as private preschool centers. In addition, we have funding
  to support family childcare licensed providers.

#### **Special Education**

#### Director, Jessica Burrone

- Fully staffed via Non-Public Agencies middle of October as we continue to fill vacancies
- Adult Living Skills programs relocated to SOL WEST as of 9/15. If anyone would like to take tour, please let me know and I can arrange it with staff.
- Planning year for the restructuring of our Horizon ED programs with emphasis on 4 target areas
  to include social emotional/mental health, curriculum and instruction, behavioral management
  systems and inclusive opportunities.
- See below-somehow summarizing that this is monumental and long overdue. "Today was a great day for Californians with disabilities who want to work in the competitive labor market. By ending the discriminatory practice of paying people with disabilities less than the federally-protected minimum wage, Governor Newsom has helped California reassert its role as a national leader in disability rights and worker rights," said Andy Imparato, executive director of Disability Rights California, which co-sponsored the bill.

#### Full release below:

 https://www.gov.ca.gov/2021/09/27/governor-newsom-signs-legislation-creating-nation-leadingworker-protections-for-garment-industry-additional-measures-to-combat-unfair-pay-practices-andimprove-workplace-conditions/



Printed: 10/08/2021 01:58 PM

2. 2. Associations (This Item provides an opportunity for YEA/CSEA/AFSCME representatives to address the Board and public



Printed: 10/08/2021 01:58 PM

#### 3. CONSENT AGENDA



# **Quick Summary / Abstract**

These items are expected to be routine and non-controversial. They will be acted upon by the Board at one time without discussion unless a Trustee or citizen requests that an item(s) be removed for discussion and separate consideration. In that case the designated item(s) will be considered following approval of the remaining items:

### Approval of Minutes:

a. September 14, 2021 Regular Meeting

b. TCCs

# **Supporting Documents**



9-14-21 Minutes



TCC's September 2021 10 totals

# YOLO COUNTY BOARD OF EDUCATION Regular Meeting: September 14, 2021 MINUTES

# 1.0 OPENING PROCEDURES

- 1.1 <u>Call to Order and Roll Call</u>. The Yolo County Board of Education Meeting met on September 14, 2021 at 3:35 p.m. in a hybrid Regular meeting session in person and on a Zoom conference call. Board Members present were: Matt Taylor and Carol Souza Cole. By Zoom: Melissa Moreno and Tico Zendejas. President Taylor presided. Superintendent Garth Lewis was present. (Roll Call held).
- 1.2 Pledge of Allegiance. The pledge of allegiance was conducted.
- 1.3 <u>Approval of Agenda.</u> Motion to Approve Agenda.

**MOTION:** Zendejas **SECOND:** Souza Cole **AYES:** Zendejas, Souza Cole, Moreno, Taylor **NOES:** None **ABSENT:** None

#### **ROLL CALL VOTE:**

TAYLOR: AYE
MORENO: AYE
SOUZA COLE: AYE
ZENDEJAS: AYE

1.4 Public Comment.

None

# 2.0 RESOLUTION #21-22/07 California Native American Day – September 24, 2021

Superintendent Lewis reviewed this item in the Board packet. He discussed work that the Yolo County Office of Education (YCOE) is engaging in with Deb Bruns, Director, Teaching and Learning who is working with community leaders, educators and scholars in an effort to highlight contributions that Native American communities have made locally.

YCOE is working towards moving more in the direction of acknowledging Native Americans here locally and across the US. Trustee Zendejas asked if this was a paid holiday for staff and stated that hopefully in future it will be and Trustee Moreno thanked Superintendent Lewis for bringing this resolution forward and recommends in the future that the WHEREAS' language be more pragmatic and to consider local action in the resolution to make it feel more alive.

Motion to approve RESOLUTION #21-22/07 California Native American Day – September 24, 2021

\_\_\_\_\_\_

**MOTION:** Zendejas **SECOND:** Souza Cole **AYES:** Zendejas, Souza Cole, Moreno, Taylor **NOES:** None **ABSENT:** None

#### **ROLL CALL VOTE:**

TAYLOR: AYE
MORENO: AYE
SOUZA COLE: AYE
ZENDEJAS: AYE

#### 3.0 RESOLUTION #21-22/09 Honoring Pastor Clarence Jefferson, Sr.

Superintendent Lewis reviewed this item in the Board packet. Pastor Jefferson passed away in August 2021. YCOE was asked to present a resolution for his role in mentoring and advising young people. He also provided job training.

Superintendent Lewis represented the Board and attended the funeral services. Trustee Souza Cole thanked Superintendent Lewis for representing the Board and YCOE at the service for Pastor Jefferson. She also commented on his entrepreneurship in carpentry.

Motion to approve RESOLUTION #21-22/09 Honoring Pastor Clarence Jefferson, Sr.

**MOTION:** Souza Cole **SECOND:** Moreno **AYES:** Souza Cole, Moreno, Taylor, Zendejas **NOES:** None **ABSENT:** None

#### **ROLL CALL VOTE:**

TAYLOR: AYE
MORENO: AYE
SOUZA COLE: AYE
ZENDEJAS: AYE

#### 4.0 RESOLUTION #21-22/08 Bullying Prevention Month – October 2021

Superintendent Lewis reviewed this item in the Board packet. YCOE presents this resolution on an annual basis because of the importance of calling out bullying prevention. This is especially important right now since students are coming back to school with potential stressors and this resolution highlights the importance of keeping kids in school and safe physically and emotionally.

Trustee Souza Cole commented on bringing forward the role of bullying and creating an environment for students in which they don't want to attend school. The role of bystanders is also so important to teach kids what to do in this situation and give them skills to deal with this issue, especially in a digital space. Trustee Moreno's heart goes out to Salinas USD who is dealing with resolution for their latest incident of racial bullying. She has been invited to join a discussion on this issue on Saturday.

Motion to approve RESOLUTION #21-22/08 Bullying Prevention Month – October 2021

**MOTION:** Zendejas **SECOND:** Souza Cole **AYES**: Zendejas, Souza Cole, Moreno, Taylor **NOES:** None **ABSENT:** None

#### **ROLL CALL VOTE:**

TAYLOR: AYE
MORENO: AYE
SOUZA COLE: AYE
ZENDEJAS: AYE

# 5.0 ACTION TO FILL TRUSTEE AREA 4 BOARD MEMBER JERRY JIMENEZ VACANCY TO THE YOLO COUNTY BOARD OF EDUCATION; PROVISIONAL APPOINTMENT [Educ. Code Section 5091 & 5093; BB 9223]

#### 5.1 Review of Process

Board President Matt Taylor reviewed the process to fill Trustee Area 4 Board member vacancy to the Yolo County Board Education; Provisional Appointment.

Each trustee had an interview sheet to conduct and rate the interview. (If a trustee completes the form it will be included in the record).

- There will be an opportunity for public comment after interviews
  - Comments will not exceed 3 minutes.
- Board will deliberate.
- Board will seek a motion to appoint.
- Oath of office will be conducted after motion to appoint.

Trustee Souza Cole asked if there had been other applications that were not moved forward. President Taylor stated yes that we received 2 applications:

- One person worked for a district within Yolo County which is not allowed while on the Yolo County Board of Education and the other application was received AFTER the deadline so we could not accept it.
- 5.2 <u>Yolo County Board of Education Candidate Applications</u>
  - a. Shelton Yip's application was reviewed.
- 5.3 <u>Board Trustee, Area 4, Provisional Appointment Candidate Interviews</u>
  a. Board conducted an interview with Shelton Yip for Area 4 Provisional Appointment.

#### 5.4 Public Comment

Received from Cory Wiegel on 9/13/21 at 9:12 a.m. re: Board Trustee, Area 4

Shelton Yip would be an excellent Board Trustee for Area 4, whether temporarily or long-term, due to his varied and lengthy experience in education, balanced and good natured temperament, positive relationships with others, and thoughtful

contributions. The Yolo County Board of Education would greatly benefit from his

He does seem to have trouble remembering people's names, though, so perhaps he needs a cheat sheet with their pictures, names, and titles. If something like that is good enough for Joe Biden then it's good enough for Shelton!

#### 5.5 Deliberation Process

service.

Each Trustee made a comment:

Trustee Souza Cole stated that she takes this role very seriously and they are stepping in the role of the voter. The decision is fairly straightforward, not just because of one candidate but because he is excellently qualified and has eight (8) years of serving on this Board previously. Mr. Yip knows the procedures and policies and can easily step right in. He has also been elected twice before for this seat and she supports an appointment for Shelton Yip.

Trustee Zendejas agrees with Trustee Souza Cole and stated that Mr. Yip is the reason that he wanted to be on the Board.

Trustee Moreno thanked YCOE and the Board for this process. She also thanked Mr. Yip who she feels shares the same values and beliefs. He has been inspirational in his work with colleagues across Yolo County and beyond with his honesty and volunteer work that he does across the state and with other schools which is very much needed. Mr. Yip is able and willing to return and serve and supports his appointment to Trustee Area 4.

Trustee Taylor stated that the voters have expressed two (2) previous times during past elections to accept this candidate and he feels comfortable and confident appointing him to the Yolo County Board of education.

#### 5.6 Motion to Appoint Candidate

Motion to appoint Shelton Yip to the remainder of the Trustee Area 4 Board member vacancy of the Yolo County Board of Education.

**MOTION:** Souza Cole **SECOND:** Zendejas **AYES:** Souza Cole, Zendejas, Moreno, Taylor **NOES:** None **ABSENT:** None

#### **ROLL CALL VOTE:**

TAYLOR: AYE
MORENO: AYE
SOUZA COLE: AYE
ZENDEJAS: AYE

#### 5.7 Oath of Office

President Matt Taylor recited the Oath of Office to Shelton Yip.

# 6.0 REPORTS

# 6.1 Board Reports

#### Trustee Moreno

- Thanked staff for their hard work.
- Thanked Trustee Taylor for his support and organization of the California County Board of Education (CCBE) Conference.
  - o Enjoyed the Artificial Intelligence workshop.
  - Enjoyed the workshop with discussions on students being more involved with computer science education.
- Attended a great presentation with President Taylor on increasing the diversity amongst teachers and building for tomorrow.
  - o Building teachers and leaders within.
  - o Excellent collaboration.
  - Build on resources for county offices of education and local universities to create a pipeline.
- Stated that the California Department of Education will be contacting COEs or consulting with them to develop a model curriculum for Hmong and Native Americans which is scheduled for 2025.
  - o California Department of Education will be expecting and depending on COEs to support districts with model curriculum.

#### Trustee Zendejas

- Welcomed Trustee Yip to Board.
- Attended CCBE conference in person.
  - o Enjoyed workshops.
  - o Glaring need for computer science in schools.
    - Very interesting and disheartening.
    - Numbers alarming in communities of color.
  - Discussion on American Rescue Plan.
    - Increase allocation to children, youth and families.
    - Discussion with the board of supervisors on this issue.
- Discussed rural communities and shortage of substitutes in districts.
  - Qualified staff from RISE have been helping meet needs in some districts.
  - We need substitutes.

#### **President Taylor**

- Commented that the Legislature just changed rules for substitutes 60 days to serve as a long term substitute.
- Trustee Yip cautioned that with CalSTRS, if a person is involved in a buyout with a district, they are not eligible and there is a conflict.
- Lots of work needs to be done to gather data in computer science for school districts and counties.
  - o Improve career options.

\_\_\_\_\_\_

- o Going to move the county and districts forward.
- o Data states enrollment gender gap in computer science.
- o Ethnic gap is also extreme.

#### Trustee Souza Cole

- Thanked President Taylor for all his work on the CCBE conference.
  - Appreciate focus on computer science at the conference.
- Please agendize computer science at the next board agenda as a discussion item.
  - YCOE needs a self-evaluation on this issue.
  - Where we are in understanding issues.
  - Language skills.
  - YCOE should be champions for computer science.
- Discussed recent Davis Joint USD board meeting.
  - Presentation on declining enrollment.
  - Focused on localized factors.
  - Birth rate declining.
    - Superintendent Lewis stated that there are other school districts that are seeing similar types of decline in enrollment.
    - o Anticipated 3% decline in Yolo County.
    - o Increase in Winters because of housing developments.
    - o Better sense in October 2021 on enrollment.
  - San Mateo county.
    - o Discussed teacher residency.

#### Trustee Yip

- Thanked staff and Board on return to Board.
- Interesting discussion on computer science at CCBE Conference
- Female registration in STEM classes (robotics) has increased.
  - Trustee Souza Cole stated that college enrollment is now 60% for women which is a concern regarding boys and young men and what are we doing to prepare men for college.

#### **Superintendent**

- Welcomed Trustee Yip back to the Yolo County Board of Education.
- Welcomed Associate Superintendent, Educational Services Maria Arvizu-Espinoza to YCOE.
- Thanked Dr. Micah Studer, Assistant Superintendent, Equity and Support Services for filling in the role of Interim Associate Superintendent of Educational Services and helping with the tasks and responsibilities since February.
- Discussed Mr. Willard Ingraham and his recent memorial services.
  - Mr. Ingraham was denied a high school diploma due to Jim Crow laws.
  - o Superintendent Lewis shared a proclamation with the executive

director from CAASAA that was presented in honor of Mr. Ingraham.

- Reported that all school districts welcomed educators to school with focus on health and safety of staff.
  - o There is a lack of substitute teachers across the county and nation.
- Appreciates creativity of Trustee Zendejas and RISE on helping with lack of substitute teachers.
- Commented on webinar on school safety which made an appeal to the community on the challenges of staffing.
- Tomorrow evening 9/15 will participate at the African American parent advisory committee at Jack Slaven Park.
- Reported that the California Indian Advisory Committee is hosting a session on Native American Cultural Understanding of Education.
  - o Free registration.
- The virtual Excellence in Education (EIE) awards will be on September 27, 2021 at 5 pm.

#### SAT

Crissy Huey, Associate Superintendent, Administrative Services presented her report in the Board packet.

- Maria Arvizu-Espinoza, Associate Superintendent, Educational Services introduced herself to the Board and thanked Superintendent Lewis and Board for welcoming her to YCOE.
- Thanked Dr. Studer for all his hard work and help during transition.

#### Discussed

- Career Technical Education (CTE)
- PBIS training for LEAs
- Been out in field visiting sites.
- Trustee Souza Cole had a question regarding a parent of a fourth grader who didn't learn a lot in third grade and wanted to know what do districts offer to students who are behind?
  - o After school programs.
  - o Tutoring.
  - LEA's in California received additional funding for supplemental instruction.
  - o Hiring paraprofessionals.
  - Specific to each district to support students in learning loss.
  - o Dr. Studer also commented that there are a lot of plans and designs for districts going to great lengths to keep open.
    - o Participating in PBIS for missed learning opportunities.
  - Trustee Zendejas stated that it has been rough for districts using after school funds.
    - o Social and emotional support.
    - o Shelter in place.
    - o Looking at services for families.

\_\_\_\_\_\_

# Committees

Trustee Souza Cole commented that the Facilities committee is meeting next week.

#### 6.2 Associations

None

# 7.0 <u>CONSENT AGENDA</u>

Motion to approve consent agenda.

MOTION: Zendejas SECOND: Souza Cole AYES: Zendejas, Souza Cole, Moreno, Taylor, Yip NOES: None ABSENT: None

# **ROLL CALL VOTE:**

TAYLOR: AYE
MORENO: AYE
SOUZA COLE: AYE
YIP: ABSTAIN
ZENDEJAS: AYE

8.0 A PUBLIC HEARING WILL BE CONDUCTED TO RECEIVE COMMENTS FROM PARENTS, TEACHERS, MEMBERS OF THE COMMUNITY, AND BARGAINING UNIT LEADERS REGARDING THE STIPULATION OF THE STATE INSTRUCTIONAL MATERIALS PROGRAM, AND THE SUFFICIENCY OF INSTRUCTIONAL MATERIALS IN THE YOLO COUNTY ALTERNATIVE EDUCATION PROGRAMS, GRADES 9-12, FISCAL YEAR 2021-22. Public Hearing opened at 5:07 and closed at 5:09

#### 9.0 ACTION ITEMS

#### 9.1 Resolution #21-22/04 Instructional Materials

Dr. Micah Studer, Assistant Superintendent, Equity and Support Services presented this item in the Board packet and responded to questions from the Board. Board thanked Dr. Studer for adding the publishing dates. He understands the quality is insufficient and will be addressed this year. The resolution is focused on quantity. At the next board meeting the process to update publications will include a calendar and how to approach the process. Trustee Souza Cole stated that she is looking forward to adopting the new curriculum and addressing standards. Dr. Studer also stated that the student's individualized learning plan is responsive to student needs and the culture of COE.

Trustee Moreno had questions.

- How often do COEs renew or order new materials?
- She had concerns about the cultural competency piece and whether most COEs have this.

\_\_\_\_\_\_

- Is YCOE purchasing supplemental or complimentary materials.
  - o Is funding being used?

Dr. Studer stated the focus is on supplementary curriculum. In regards to how other COEs handle materials is dependent on their size. Yolo COE is a smaller COE so purchasing supplementary is common practice but admits woefully outdated. There are funds to buy supplementary materials for students.

Superintendent Lewis stated that historically the COE has adopted materials in school districts in which the program is operated. It is appropriate to evaluate the materials and supplemental items. Vice President Moreno asked if a vote today to adopt the resolution is to support materials listed. Superintendent Lewis stated that it is for sufficient quantity only. A vote to support the resolution does not support materials in substance. The resolution is in regards to enough materials for each student. Dr. Studer stated that curriculum must be adopted every 7 years per subject area answering Trustee Zendejas question on this issue.

During the first vote, Trustee Moreno stated that she was going to abstain and Trustee Souza Cole asked her why the abstention vote? Trustee Moreno stated that she needed to learn more about what this resolution means and finds it concerning. Trustee Taylor stated that the Board is supportive of current publication dates and quality but states that this is an obligation from the Williams settlement that states that the staff has to count the books and there is the correct amount of books.

Dr. Studer stated that every LEA Board certifies the sufficient amount and/or provides a quantity of books per the Williams settlement. Superintendent Lewis gave a history of Williams settlement on past remedies to correct that every student would have a textbook. Trustee Souza Cole stated that YCOE is working towards excellence, but we still need to meet state requirements on counting the books, which is what the resolution is about. Next month the processing calendar will be discussed and introduced regarding purchasing current and sufficient publications. YCOE will also be looking at digital curriculum and access to devices and connectivity in relation to computer science.

Motion to adopt Resolution #21-22/04 Instructional Materials quantity

**MOTION:** Souza Cole **SECOND:** Yip **AYES:** Souza Cole, Yip, Moreno, Taylor, Zendejas **NOES:** None **ABSENT:** None

#### **ROLL CALL VOTE:**

TAYLOR: **AYE**MORENO: **AYE**SOUZA COLE: **AYE** 

YIP: AYE

ZENDEJAS: AYE

# 9.2 <u>Appoint a Trustee to the Yolo County School Boards Association (YCSBA)</u> Executive Board

President Taylor presented this item and responded to questions from the Board.

Motion to appoint Vice President Moreno to the Yolo County School Boards Association (YCSBA) Executive Board through December 31, 2021.

**MOTION:** Zendejas **SECOND:** Yip **AYES:** Zendejas, Yip, Moreno, Souza Cole, Taylor **NOES:** None **ABSENT:** None

#### **ROLL CALL VOTE:**

TAYLOR: **AYE**MORENO: **AYE**SOUZA COLE: **AYE** 

YIP: AYE

ZENDEJAS: AYE

#### 9.3 <u>Second Reading of Board Policies – 6000 Series</u>

BP 6158 Independent Study

Dr. Micah Studer, Assistant Superintendent, Equity & Support Services presented this item in the Board packet and responded to questions from the Board. Discussed AB 167 and stated that he will have this policy and another one in a month to reflect and align what is now in place. Questions that need clarification include - how we conduct independent study and student quarantine.

Headings on policies will also be included on all future policies. There are also many Extended School Year (ESY) questions and YCOE is currently working with the California Department of Education (CDE) on comprehensive language. Trustee Souza Cole commented on a report on Independent Study that is made to Board yearly that is mentioned in policy and asked when will they have an update on program. Superintendent Lewis stated the report may happen in June with LCAP (will put on recurring items list).

Motion to approve BP 6158 Independent Study

MOTION: Zendejas SECOND: Moreno AYES: Zendejas, Moreno,

Souza Cole, Taylor, Yip NOES: None ABSENT: None

#### **ROLL CALL VOTE:**

TAYLOR: **AYE**MORENO: **AYE**SOUZA COLE: **AYE** 

YIP: AYE

ZENDEJAS: AYE

#### 10.0 INFORMATION ITEMS

#### 10.1 Head Start/Early Head Start Reports

Shannon McClarin, Director, Early Childhood Education presented this item in the Board packet and responded to questions from the Board.

#### Discussion items:

- Enrollment.
  - o Currently there are Head Start slots in Woodland
- Tuition
- Trustee Moreno had a question on outreach strategies and have they changed? This is what is currently done:
  - o Bilingual mutual housing contacted.
  - Local Spanish churches and other non-English programs and programming are contacted.
  - Last week in Davis distributed pamphlets (300) and canvassed certain neighborhoods in DAVIS FSSA bilingual.
    - Would appreciate the Board getting word out on program.
  - O Vehicle advertisement as part of recruitment.
  - Signs everywhere in rural part of county.
    - Trustee Zendejas made a comment on lack of substitute teachers and openings all over.
    - YCOE managers filling in for substitutes.
- Trustee Souza Cole had questions on Head Start funding.
  - o Do we get paid more per student?
    - Debra Hinely, Director, Internal Business Services stated the funding is based on a flat amount increase in the COLA.
  - Funding benchmark would like to know how it compares to places where benchmark has a lower cost of living or on a national level.
    - Ms. Hinely stated that she can research this question. Superintendent Lewis stated that there are issues 1. Competitive wages 2. Wanting to increase Head Start funding beyond the Federal COLA. 3. Threshold for families to qualify for services. Ms. Hinely stated that funding is also used for advertising purposes and projects are planned with improvements for staff and classroom.
- Planning for TK currently Gail Nadal still working for us will run point on this issue.

#### 10.2 Monthly Attendance Reports

Gayelynn Gerhart, Principal, Alternative Education presented this item in the Board packet and responded to questions from the Board.

#### Discussion items:

- President Taylor asked if we were anticipating additional enrollment.
  - o Principal Gayelynn Gerhart stated that yes there are currently more referrals.
- Transportation.
- YCCP students on independent study.

# Trustee Zendejas stepped out 6:10 pm and returned at 6:12 pm

- 10.3 Quarterly Report of Investments for Period Ending March 31, 2021
  Debra Hinely, Director, Internal Business Services presented this item.in the Board packet and responded to questions from the Board. Trustee Souza Cole asked how long has YCOE used PFM for portfolio? Ms.
  Hinely can research this question and ask other county offices/treasurers who they use and if they are satisfied with the portfolio.
- 10.4 Quarterly Report of Investments for Period Ending June 30, 2021

  Debra Hinely, Director, Internal Business Services presented this item in the Board packet and responded to questions from the Board.
- 10.5 <u>Monthly Board Financial Report</u>

Debra Hinely, Director, Internal Business Services presented this item in the Board packet and responded to questions from the Board. Ending fund balance to be on report in November.

#### 11.0 Suggested future agenda items.

- Add curriculum adoption process and calendar.
- Add current expiration order for virtual Board meetings deadline on September 30. We may no longer have Zoom meetings without noticing location and will need to publish the address where you are meeting from if you are meeting online and post on agenda where you are meeting from.
  - Trustee Moreno intends to attend the next meeting in person.
- Add a discussion item about supporting a program we heard about at the conference on the diversification of teachers and substitute teachers.
- Trustee Souza Cole requested adding discussion items for computer science and what is the role of YCOE.
  - She stated there is a program on computer science that has funding to train 20 administrators at COEs to be the leader of curriculum to support districts for professional development training.

\_\_\_\_\_

- She would like a discussion on designating a local county leader on computer science and education.
  - Superintendent Lewis commented that discussions can take place on this issue at the Board level but ultimately it will be a decision with him and staff if they have the capacity to take this on.
- Trustee Moreno clarified that none of these projects are just about YCOE, they are about collaboration and communication and they are about COE's supporting districts on this issue.
  - Superintendent Lewis stated that we are currently involved with a number of initiatives and are engaged with COEs as part of a consortium on independent study, etc. and can discuss this offline with her.
  - Trustee Moreno requested a report on current projects and collaborations that YCOE does to support districts – President Taylor stated that we can talk about issue at executive committee.

# 12.0 <u>ADJOURNMENT</u>. The meeting adjourned at 6:26 p.m.

**MOTION:** Souza Cole **SECOND:** Zendejas **AYES:** Souza Cole, Zendejas, Moreno, Taylor, Yip **NOES:** None **ABSENT:** None

#### **ROLL CALL VOTE:**

TAYLOR: **AYE**MORENO: **AYE**SOUZA COLE: **AYE** 

YIP: AYE

ZENDEJAS: AYE

Garth Lewis, Superintendent

13

# YOLO COUNTY OFFICE OF EDUCATION TEMPORARY COUNTY CERTIFICATES FOR DISTRICTS

# September 2021

#### **Davis Joint Unified School District**

Applicant Name	Type of Credential/Permit/Certificate
Jeffrey Mels	Education Specialist Credential
Kanwardeep Singh	General Education Limited Assignment

# **Esparto Unified School District**

Applicant Name	Type of Credential/Permit/Certificate

# Washington Unified School District

Applicant Name	Type of Credential/Permit/Certificate

#### Winters Joint Unified School District

Applicant Name	Type of Credential/Permit/Certificate

#### Woodland Joint Unified School District

Applicant Name	Type of Credential/Permit/Certificate
Evelyn Ortega	30-Day Substitute Permit
Carlos Viera	Single Subject Credential
Jessica Duarte	Multiple Subject Credential
Kimberly Oliver	Emergency CLAD

# Yolo County Office of Education

Applicant Name	Type of Credential/Permit/Certificate
Melissa Westergaard	30-Day Substitute Permit
Kandice Richardson Fowler	Short Term Staff Permit
Amy Samrick	30-Day Substitute Permit
Jose Martinez	Administrative Services Credential

**Total TCC's for the Month of September 2021: 10** 



Printed: 10/08/2021 01:58 PM

# 4. ACTION ITEMS



Printed: 10/08/2021 01:58 PM

# 4. 1. RESOLUTION #21-22/16 Declaring the Week of November 7-13, 2021 as California Retired Teachers Week

#### Description

Approve Resolution #21-22/16 Declaring the Week of November 7-13, 2021 as California Retired Teachers Week

#### Recommendation

Staff recommends approval of Resolution #21-22/16 Declaring the Week of November 7-13, 2021 as California Retired Teachers Week

# **Supporting Documents**



Cal Retired Teachers

#### **Contact Person**

Superintendent Garth Lewis will present this item.



# Yolo County Board of Education and Yolo County Superintendent of Schools

# Resolution #20-21/16: California Retired Teachers Week (Week of November 7-13, 2021)

WHEREAS, the California Retired Teachers Association was formed by Laura E. Settle in 1929 at the start of the Great Depression with the goal of relieving the economic hardships suffered by retired teachers and has since become a leading advocate for providing teachers with sufficient retirement income; and

**WHEREAS**, California Retired Teachers Association also provides continuing support to active and future teachers, including grants, scholarships and donations of more than \$750,000 a year; and

**WHEREAS**, a vast majority of California's retired teachers share a commitment to improve their communities through volunteer activities; and

**WHEREAS**, retired teachers led by example, including dozens of members who have given more than 4,000 hours of services; and

**WHEREAS**, statewide retired teachers can be found serving their communities in a host of activities; and

**WHEREAS**, educators from Division 83 in Yolo County have donated 51,087.50 volunteer hours, equal to the dollar value of \$1,583,712.50; and

**WHEREAS**, their volunteer time has been dedicated to directly support healthcare, civic and cultural areas, religious and educational organizations, assisting other seniors, and other areas of need; and

**WHEREAS**, the annual dollar value of volunteer time donated throughout the state by retired teachers reached more than \$65 million during the most recent reporting period;

**NOW, THEREFORE BE IT RESOLVED,** that the Yolo County Board of Education and the Yolo County Superintendent of Schools proclaim the week of November 7-13, 2021 as "California Retired Teachers Week", in recognition of the vital role retired teachers fulfill in every community in California, and to honor their ongoing commitment to all teachers.

PASSED AND ADOPTED this 12th day of O	ctober 2021 by the following vote:
AYES:	
NOES:	
ABSTAIN:	
ABSENT:	
Matt Taylor, President	Garth Lewis
Yolo County Board of Education	Yolo County Superintendent of Schools



Printed: 10/08/2021 01:58 PM

# 4. 2. RESOLUTION #21-22/17 Sikh American Awareness and Appreciation Month - (November 2021)

## Description

Approve Resolution #21-22/17 Sikh American Awareness and Appreciation Month - (November 2021)

#### Recommendation

Staff recommends approval of Resolution #21-22/17 Sikh American Awareness and Appreciation Month - (November 2021)

# **Supporting Documents**



Sikh American Awareness and Appreciation Month



# Yolo County Board of Education and Yolo County Superintendent of Schools

#### **Resolution #20-21/17:**

# California Sikh American Awareness and Appreciation Month (November 2021)

**WHEREAS**, Sikhs have been living in the United States for more than 100 years, and during the early 20<sup>th</sup> century, thousands of Sikh Americans worked on farms, in lumber mills and mines, and on the Oregon, Pacific and Eastern Railroad; and

**WHEREAS**, Sikhs, who originated in Punjab, India, first entered California in 1899 through the Angel Island Immigration Station in San Francisco, California; and

**WHEREAS**, by 1910, these pioneers turned to farming in the Sacramento, San Joaquin, and Imperial Valleys; and

**WHEREAS,** in 1912, the first Sikh house of worship (gurdwara) in the United States was founded in Stockton by Jawala Singh and Wasakha Singh and still continues welcome worshippers and visitors today; and

WHEREAS, Sikhism is the fifth largest religion in the world; and

**WHEREAS,** legislation to authorize Sikhs and other East Indian immigrants to naturalize as United States citizens was not enacted until 1946; and

**WHEREAS**, roughly half of the estimated 500,000 Americans of Sikh origin in the United States reside in California; and

**WHEREAS**, Sikh Americans pursue diverse professions and walks of life, making rich contributions to the social, cultural and economic vibrancy of California and the nation; and

**WHEREAS**, Sikh Americans have made significant contributions to our great nation in agriculture, trucking, medicine and technology; and

**WHEREAS**, Sikh farmers contribute abundantly towards production of peaches, raisins, grapes, almonds, pistachios, okra, and other specialized crops of fruits, vegetables, and nuts; and

**WHEREAS**, in 2016, the California State Board of Education passed a recommendation to include Sikh history in the state's History-Social Science Framework, ensuring that Sikhism is accurately preserved; and

**NOW, THEREFORE, BE IT RESOLVED** that the Yolo County Board of Education is proclaiming November as "California Sikh American Awareness and Appreciation Month" and encourages its students, staff, and administration to participate in meaningful activities to better understand, recognize, and appreciate the rich history and shared principles of Sikh Americans.

PASSED AND ADOPTED this 12th day of C	October 2021 by the following vote:
AYES:	
NOES:	
ABSTAIN:	
ABSENT:	
Matt Taylor, President	Garth Lewis
Yolo County Board of Education	Yolo County Superintendent of Schools



Printed: 10/08/2021 01:58 PM

# 4. 3. RESOLUTION #21-22/19 Indigenous People's Day (October 11, 2021)



## Description

Approve RESOLUTION #21-22/19 Indigenous People's Day -October 11, 2021

#### Recommendation

Staff recommends approval of RESOLUTION #21-22/19 Indigenous People's Day -October 11, 2021

## **Supporting Documents**



Indigenous Peoples' Day

#### **Contact Person**

Superintendent Garth Lewis will present this item.



# Yolo County Board of Education and Yolo County Superintendent of Schools

# Resolution #21/22-19 Indigenous Peoples' Day (October 11, 2021)

**WHEREAS**, Native Americans are considered to be the first Americans to live in and populate the United States and by the time the first explorers and settlers arrived from Europe, Native Americans had populated the entire North American continent, from the Atlantic to the Pacific, and from the Gulf of Mexico all the way to the northern reaches of Canada; and

**WHEREAS**, many of our students and families are descended from the Indigenous People of the Americas, including the original inhabitants of the lands that now constitute the United States, Canada, Mexico, Central and South America and the Caribbean; and

**WHEREAS**, "Indigenous Peoples' Day" reimagines Columbus Day and changes a celebration of colonialism into an opportunity to reveal historical truths about the genocide and oppression of indigenous peoples in the Americas, to organize against current injustices, and to celebrate indigenous resistance; and

**WHEREAS**, Indigenous Peoples' Day was first proposed in 1977 by a delegation of Native Nations to the United Nations sponsored International Conference on Discrimination Against Indigenous Populations in the Americas; and

**WHEREAS**, in 2011, the Affiliated Tribes of Northwest Indians, representing 59 Tribes from Washington, Oregon, Idaho, Northern California, Western Montana, and some Alaskan Tribes, passed resolution #11-57 to "Support to Change Columbus Day (2<sup>nd</sup> Monday of October) to Indigenous Peoples' Day"; and

**NOW, THEREFORE BE IT RESOLVED,** that the Yolo County Board of Education and the Yolo County Superintendent of Schools shall recognize October 11, 2021, as "Indigenous Peoples' Day" and encourage the participation in meaningful activities that recognize the contributions of Indigenous Peoples to the community, state and nation.

<b>PASSED AND ADOPTED</b> by the Yolo Cou Superintendent of Schools at a meeting held on C	
AYES: NOES: ABSTAIN: ABSENT:	
Matt Taylor, President Yolo County Board of Education	Garth Lewis County Superintendent of Schools



Printed: 10/08/2021 01:58 PM

# 4. 4. RESOLUTION #21-22/20 Native American Indian Heritage Month - November 2021



## Description

Approve RESOLUTION #21-22/20 Native American Heritage Month - November 2021

#### Recommendation

Staff recommends approval of RESOLUTION #21-22/20 Native American Heritage Month - November 2021

# **Supporting Documents**



National American Indian Heritage Month

#### **Contact Person**

Superintendent Garth Lewis will present this item.



# Yolo County Board of Education and Yolo County Superintendent of Schools

# Resolution #20/21-20 National American Indian Heritage Month (November 1-30, 2021)

**WHEREAS**, Native Americans are considered to be the first Americans to live in and populate the United States and by the time the first explorers and settlers arrived from Europe, Native Americans had populated the entire North American continent, from the Atlantic to the Pacific, and from the Gulf of Mexico all the way to the northern reaches of Canada; and

**WHEREAS**, in 1990, the United States Congress passed Public Law 101-343, which authorized and requested the President to issues a proclamation designating the month of November as "National American Indian Heritage Month" to recognize significant contributions and rich legacies of Native Americans; and

**WHEREAS**, California Governor Newsom in fall of 2019 acknowledged California Indian genocide and wants Californians to learn Native American history; and

WHEREAS, Section 51204.5 of the California Education Code states that instruction in social sciences shall include the early history of California and a study of the role and contributions of both men and women, Native Americans, and members of other ethnic and cultural groups (i.e., African Americans, Mexican Americans, Asian Americans, Pacific Islanders, European Americans, lesbian, gay, bisexual, and transgender Americans, persons with disabilities) to the economic, political, and social development of California and the United States of America, with particular emphasis on portraying the role of these groups in contemporary society;

**WHEREAS**, the Yolo County Board of Education recognizes that our county office of education is located on the territory of the Patwin people, including the Yocha Dehe Wintun Nation; and

**WHEREAS**, the Yocha Dehe Tribal Council approved a Land Acknowledgement Statement on July 23, 2019, which is applicable for use in Yolo County;

We should take a moment to acknowledge the land on which we are gathered. For thousands of years, this land has been the home of Patwin people. Today, there are three federally recognized Patwin tribes: Cachil Dehe Band of Wintun Indians of the Colusa Indian Community, Kletsel Dehe Band of Wintun Indians, and Yocha Dehe Wintun Nation.

The Patwin people have remained committed to the stewardship of this land over many centuries. It has been cherished and protected, as elders have instructed the young

through generations. We are honored and grateful to be here today on their traditional lands.

**WHEREAS**, the Yocha Dehe Wintun Nation is preserving Patwin traditions and cultures by helping families, protecting the environment and supporting communities in need; and

**WHEREAS**, National American Heritage Month provides an opportunity to learn about the history of the original stewards of our land and their vibrant cultures, rich traditions and deeprooted heritages; and

**WHEREAS**, in 2020, the Yolo County Office of Education convened the Yolo California Indian Curriculum and Professional Learning Advisory Group, to introduce culturally responsive approaches to teaching and learning that reflect the accurate perspectives and histories of California's indigenous people; and

**NOW, THEREFORE BE IT RESOLVED,** that the Yolo County Board of Education and the Yolo County Superintendent of Schools shall recognize the month of November as National American Indian Heritage Month and encourage educational sites to recognize the contributions of Native Americans through our curriculum and activities at school; and

**BE IT FURTHER RESOLVED,** that the Yolo County Office of Education continue to advance the work of the Yolo California Indian Curriculum and Professional Learning Advisory Group to: provide on-going professional learning opportunities to educators; share and support the implementation of Tribal and community approved land acknowledgements and maps; develop professional learning and curriculum resources correlated to California's History Social-Sciences (CA HSS) standards; and focus on Wintun homeland history, ecology, and contemporary lived experience.

**BE IT FURTHER RESOLVED,** that this resolution be distributed to every district in Yolo County.

<b>PASSED</b>	AND	<b>ADOPTED</b>	by the	Yolo	County	Board	of	Education	and	the	Yolo	County
Superinter	ndent c	of Schools at a	n meeti	ng held	l on Octo	ber 12,	202	21 by the fo	ollow	ing	vote:	

AYES:	
NOES:	
ABSTAIN:	
ABSENT:	
Matt Taylor, President	Garth Lewis
Yolo County Board of Education	County Superintendent of Schools



Printed: 10/08/2021 01:58 PM

#### 4. 5. Committed Fund Balance



# Description

The Governmental Accounting Standards Board (GASB) issued Statement No. 54 which establishes a hierarchy clarifying the constraints that govern how a government entity can use amounts reported as fund balance. The committed fund balance classification reflects amounts subject to internal constraints self-imposed by formal action of the government's highest level of decision-making authority.

LEA's that wish to continue to use Fund 14 for purposes of deferred maintenance of its facilities may do so only if a substantial portion of these fund inflows are restricted or committed revenue sources and, further, only if those restricted or committed revenue sources are expected to continue. This requires taking formal action to commit state revenues for the purposes of deferred maintenance.

Resolution #21-22/10 is attached.

Recommendation

For action.

**Supporting Documents** 



**COMMITTED FUND BALANCE RESOLUTION FUND 14** 

#### **Contact Person**

Debra Hinely, Director, Internal Business Services, will present this item.

# BOARD RESOLUTION NO. 21-22/10 COMMITTED FUND BALANCE

WHEREAS, the Government Standards Accounting Board (GASB) has issued Statement No. 54, establishing a hierarchy clarifying the constraints that govern how a government entity can use amounts reported as fund balance; and

WHEREAS, the Governing Board is the highest level of decision-making authority, and has the authority to commit, assign, or evaluate existing fund balance classifications and identify the intended uses of committed or assigned funds; and

WHEREAS, the committed fund balance classification reflects amounts subject to internal constraints self-imposed by the Governing Board; and

WHEREAS, once the committed fund balance constraints are imposed, it requires the constraint to be removed by the Governing Board prior to redirecting the funds for other purposes; and

WHEREAS, the Governing Board has determined it will continue to use Fund 14 for the purpose of maintaining the Deferred Maintenance Program.

NOW, THEREFORE, be it resolved, that the Governing Board of the Yolo County Office of Education, in accordance with the provisions of GASB 54 hereby commits all state and federal funding for the Deferred Maintenance Program in Fund 14, as indicated by the Committed Fund classification, and funds cannot be used for any purpose other than directed above, unless the Governing Board adopts another resolution to remove or change the constraint.

PASSED AND ADOPTED this 12th day of October, 2021, by the Governing Board of the Yolo County Office of Education, California, by the following vote:

Matt Taylor, President Yolo County Board of Education
dent of Schools and Secretary Ex-Officio

of the Yolo County Board of Education



Printed: 10/08/2021 01:58 PM

# 4. 6. Committed Fund Balance Pension Contribution



# Description

Attached is Resolution #21-22/11 Committed Fund Balance for Pension Contributions.

#### Recommendation

For action.

## **Supporting Documents**



COMMITTED FUND BALANCE PENSION CONTRIBUTIONS

#### **Contact Person**

Debra Hinely, Director, Internal Business Services, will present this item.

# BOARD RESOLUTION NO. 21-22/11 COMMITTED FUND BALANCE FOR PENSION CONTRIBUTIONS

WHEREAS, the Government Standards Accounting Board (GASB) has issued Statement No. 54, establishing a hierarchy clarifying the constraints that govern how a government entity can use amounts reported as fund balance; and

WHEREAS, the Governing Board is the highest level of decision-making authority, and has the authority to commit, assign, or evaluate existing fund balance classifications and identify the intended uses of committed or assigned funds; and

WHEREAS, the committed fund balance classification reflects amounts subject to internal constraints self-imposed by the Governing Board; and

WHEREAS, once the committed fund balance constraints are imposed, it requires the constraint to be removed by the Governing Board prior to redirecting the funds for other purposes; and

WHEREAS, the Governing Board has determined it will commit \$529,567 in FY 2021-2022 for the projected increased costs of STRS/PERS pension contributions in FY 2022-2023, and will continue to adjust committed funds in out years for future increased costs of STRS/PERS pension contributions; and

NOW, THEREFORE, be it resolved, that the Governing Board of the Yolo County Office of Education, in accordance with the provisions of GASB 54 hereby commits funding as indicated by the Committed Fund classification, and funds cannot be used for any purpose other than directed above, unless the Governing Board adopts another resolution to remove or change the constraint.

PASSED AND ADOPTED this 12th day of October, 2021, by the Governing Board of the Yolo County Office of Education, California, by the following vote:

AYES: NOES: ABSENT: ABSTAIN:	
	Matt Taylor, President Yolo County Board of Education
ATTEST:	

Garth Lewis, County Superintendent of Schools and Secretary Ex-Officio of the Yolo County Board of Education



Printed: 10/08/2021 01:58 PM

# 4. 7. Adoption of the 2020-2021 and 2021-2022 Gann Limit @



#### Description

The Gann Amendment, Proposition 4, 1979, added Government Code 7902.1, which establishes maximum appropriation limits for state and local governments, including county offices of education. The state law that implemented the Gann Amendment requires that all county offices of education establish their appropriation limits each year by Board resolution.

#### **History**

California Proposition 4, the "Gann Limit" Initiative, was on the November 6, 1979 statewide special election ballot in California as an initiated constitutional amendment. It was sponsored by Paul Gann, which was approved the previous year.

The Gann Limit was approved by 74 percent of California voters. That was during the height of the tax revolt, as just 18 months beforehand Golden State residents enacted Proposition 13, granting themselves some much-needed property tax relief. However, after the passage of Proposition 13, fiscal conservatives were concerned that state spending increases would prompt California lawmakers to increase other taxes to compensate for the reduction in property tax revenues. As such, the Gann Limit was proposed as a mechanism to limit state spending.

Resolution #21-22/12 (refer to attached) sets forth the 2020-2021 Gann Limit of \$11,525,042.09 and states that the appropriations for the 2021-2022 fiscal year does not exceed the Gann Limit.

The worksheets used to establish the Gann Limit calculations are developed annually by the California Department of Education. The completed worksheets are also available for review in the Internal Business Services Department.

#### Recommendation

For action.

#### Supporting Documents



GANN Limit Resln 20-21 and 21-22

#### Contact Person

Debra Hinely, Director, Internal Business Services, will present this item.

#### YOLO COUNTY BOARD OF EDUCATION

## RESOLUTION #21-22/12 ADOPTION OF THE 2020-2021 AND 2021-2022 GANN LIMITS

- WHEREAS, in November of 1979, the California electorate did adopt Proposition 4, commonly called the Gann Amendment, which added Article XIIIB to the California Constitution; and
- WHEREAS, the provisions of that Article establish maximum appropriation limitations, commonly called "Gann Limits," for public agencies, including school districts, county offices; and
- WHEREAS, the County Office must establish a Gann Limit in accordance with the provisions of Article XIIIB and applicable statutory law;

NOW, THEREFORE, BE IT RESOLVED, that this Board does provide public notice that the attached calculations and documentation of the Gann Limit for the above referenced fiscal years are made in accord with applicable constitutional and statutory law;

AND BE IT FURTHER RESOLVED, that this Board does hereby declare that the appropriations in the Budget for the 2020-2021 and 2021-2022 fiscal years do not exceed the limitations imposed by Proposition 4;

AND BE IT FURTHER RESOLVED, that the Superintendent provide copies of this resolution along with appropriate attachments to interested citizens of this county.

AYES:	
NOES:	
ABSENT:	
ABSTAIN:	
	Matt Taylor, President
	Yolo County Board of Education

ATTEST:

PASSED AND ADOPTED this 12th day of October, 2021.

Garth Lewis, County Superintendent of Schools and Secretary Ex-Officio of the Yolo County Board of Education



Printed: 10/08/2021 01:58 PM

# 4. 8. ESSER III Expenditure Plan



#### Description

The American Rescue Plan requires that all LEAs that receive Elementary and Secondary School Emergency Relief (ESSER) III funds develop an expenditure plan for how ESSER III funds will be used to address students' academic, social, emotional, and mental health needs, as well as the opportunity gaps that existed before, and were exacerbated by, the COVID-19 pandemic. This plan must be adopted prior to October 29, 2021.

The plan presented to the board is consistent with the board's adopted LCAP plan from June and meets the additional consultation requirements set out in the template's instruction. Additionally, the presented plan satisfies the 20% requirement to address learning loss. Once adopted, the document will be made publicly available on the website.

#### Recommendation

This item is presented both for information and action. It is staff's recommendation that the board approve the plan as presented.

# **Supporting Documents**



2021\_ESSER\_III\_Expenditure\_Plan\_Yolo\_County\_Office\_of\_Education\_20211005

#### **Supporting Links**

CDE ESSER III Resource - https://simbli.eboardsolutions.com/SU/Tl1NslygfshUbPmKNBaOfQ==

#### **Contact Person**

Dr. Micah Studer, Assistant Superintendent of Equity and Support Services, will present this item.



# **ESSER III Expenditure Plan**

Local Educational Agency (LEA) Name	Contact Name and Title	Email and Phone
Yolo County Office of Education	Dr. Micah Studer Assistant Superintendent, Equity and Support Services	micah.studer@ycoe.org 530-668-3711

School districts, county offices of education, or charter schools, collectively known as LEAs, that receive Elementary and Secondary School Emergency Relief (ESSER) funds under the American Rescue Plan Act, referred to as ESSER III funds, are required to develop a plan for how they will use their ESSER III funds. In the plan, an LEA must explain how it intends to use its ESSER III funds to address students' academic, social, emotional, and mental health needs, as well as any opportunity gaps that existed before, and were worsened by, the COVID-19 pandemic. An LEA may also use its ESSER III funds in other ways, as detailed in the Fiscal Requirements section of the Instructions. In developing the plan, the LEA has flexibility to include community input and/or actions included in other planning documents, such as the Local Control and Accountability Plan (LCAP), provided that the input and actions are relevant to the LEA's Plan to support students.

For more information please see the Instructions.

# Other LEA Plans Referenced in this Plan

Plan Title	Where the Plan May Be Accessed
YCOE 2021-2022 Local Control and Accountability	YCOE Homepage (http://ycoe-
Plan	ca.schoolloop.com/file/1515658754403/1616224473285/4907558067423856734.pdf)

# **Summary of Planned ESSER III Expenditures**

Below is a summary of the ESSER III funds received by the LEA and how the LEA intends to expend these funds in support of students.

# Total ESSER III funds received by the LEA

\$1,227,008

Plan Section	Total Planned ESSER III
Strategies for Continuous and Safe In-Person Learning	
Addressing Lost Instructional Time (a minimum of 20 percent of the LEAs ESSER III funds)	\$268,300
Use of Any Remaining Funds	\$958,708

#### Total ESSER III funds included in this plan

\$1,227,008

# **Community Engagement**

An LEA's decisions about how to use its ESSER III funds will directly impact the students, families, and the local community. The following is a description of how the LEA meaningfully consulted with its community members in determining the prevention and mitigation strategies, strategies to address the academic impact of lost instructional time, and any other strategies or activities to be implemented by the LEA. In developing the plan, the LEA has flexibility to include input received from community members during the development of other LEA Plans, such as the LCAP, provided that the input is relevant to the development of the LEA's ESSER III Expenditure Plan.

For specific requirements, including a list of the community members that an LEA is required to consult with, please see the Community Engagement section of the Instructions.

A description of the efforts made by the LEA to meaningfully consult with its required community members and the opportunities provided by the LEA for public input in the development of the plan.

As part of the 2021-2022 LCAP development, YCOE consulted with community members around the ESSER III funding. This led ultimately to LCAP Goal 4 which outlined actions for all one-time grant funding related to the COVID-19 pandemic response. The following stakeholder groups were consulted as part of the LCAP development process:

- Student Stakeholder Groups- 03/09/2021 and 03/11/2021
- Community Stakeholder Group- 03/16/2021
- Staff (Including Administrators, Teachers, Local Bargaining Units, and other School Staff)- 02/17/2021 and 03/31/2021
- SELPA Consultation- 02/17/2021 and 03/31/2021
- Site Councils and Parent Advisory Committees- 02/18/2021 and 02/24/21, 06/01/2021
- Posting for Public Comment- 05/28/2021

Public Hearing- 06/08/2021

In line with the additional community member consultation requirements outlined in the ESSER III instructions, YCOE also met with:

- Civil rights organizations, including disability rights organizations- 09/13/2021 and 09/15/2021
- Individuals or advocates representing the interests of children with disabilities, English learners, homeless students, foster youth, migratory students, children who are incarcerated, and other underserved students- 09/13/2021 and 09/15/2021

Groups and individuals that were unable to attend stakeholder meetings were contacted via email and phone calls.

Upon review of the community member engagement criteria, YCOE determined that it does not directly serve tribal members through its programs and that input from the tribes within partner district boundaries will be captured in their ESSER III documents.

#### A description of how the development of the plan was influenced by community input.

From community member input, we developed the plan to engage in strategic planning for the alternative education program that better helps us understand how the pandemic affected our students and how we can design our program to address the ongoing impacts of the pandemic on our student population. Additionally, community members reiterated YCOE's commitment to providing strategic academic, social-emotional, and behavioral students through our Multi-Tiered System of Supports. To achieve this level of support, we ensured that students will have access to additional staff members who are able to increase the level of individualized services to our students. Finally, the community spoke up about needing additional outdoor learning space. As part of this work, YCOE is seeking to leverage multiple streams of funding by engaging with other partners to offer new outdoor learning spaces, expanded child development, and CTE offerings to our students to increase attendance and engagement. We recognize that this is still in a developmental stage but are committed to maximizing this one-time public investment through a thoughtful partnership process to ensure the best possible outcomes for our students.

# **Actions and Expenditures to Address Student Needs**

The following is the LEA's plan for using its ESSER III funds to meet students' academic, social, emotional, and mental health needs, as well as how the LEA will address the opportunity gaps that existed before, and were exacerbated by, the COVID-19 pandemic. In developing the plan, the LEA has the flexibility to include actions described in existing plans, including the LCAP and/or Expanded Learning Opportunity (ELO) Grant Plan, to the extent that the action(s) address the requirements of the ESSER III Expenditure Plan. For specific requirements, please refer to the Actions and Expenditures to Address Student Needs section of the Instructions.

# Strategies for Continuous and Safe In-Person Learning

A description of how the LEA will use funds to continuously and safely operate schools for in-person learning in a way that reduces or prevents the spread of the COVID-19 virus.

# Total ESSER III funds being used to implement strategies for continuous and safe in-person learning

\$0

Plan Alignment (if applicable)	Action Title	Action Description	Planned ESSER III Funded Expenditures
N/A	N/A	N/A	\$0

# **Addressing the Impact of Lost Instructional Time**

A description of how the LEA will use funds to address the academic impact of lost instructional time.

# Total ESSER III funds being used to address the academic impact of lost instructional time

\$266,460

Plan Alignment (if applicable)	Action Title	Action Description	Planned ESSER III Funded Expenditures
LCAP Goal 4, Action 2	Stabilize Support Services for Students	This action provides academic support during the school day by providing tutoring, credit recovery classes, small group instruction, direct instruction, one-on-one support, differentiated materials, academic advising, and facilitation of CFT meetings with school staff. This is accomplished by providing an additional .6 FTE intervention teacher to support the individualization of student instruction. This action also provides .75 FTE to ensure full-time educational support and Dan Jacobs.	\$150,000
LCAP Goal 4, Action 5	Strategic Planning	As part of a larger strategic planning process, perform an equity audit to assess equity barriers to student academic performance and use the findings and other tools to construct a graduate profile strategic plan that enhances supports for students at Chavez.	\$63,300

Plan Alignment (if applicable)	Action Title		Planned ESSER III Funded Expenditures
LCAP Goal 4, Action 8	Program Specialist, Youth Development	Provide a 1.0 FTE Youth Mentor Coordinator to establish relationships and rapport with students to support motivation, achievement, and student engagement. (.5 FTE)	\$55,000

# **Use of Any Remaining Funds**

A description of the how the LEA will use any remaining ESSER III funds, as applicable.

# Total ESSER III funds being used to implement additional actions

\$958,708

Plan Alignment (if applicable)	Action Title	Action Description	Planned ESSER III Funded Expenditures
LCAP Goal 4, Action 7	Outdoor Learning Spaces	Construct outdoor learning spaces that help limit the spread of infectious diseases through increased distancing and ventilation. The spaces will also be designed to provide additional learning options that support social-emotional wellbeing and academic achievement.	\$840,709
N/A	Approved Indirect Costs	Provide for grant management and fiscal support. The indirect cost rate is approved at 10.64%	\$117,999

# **Ensuring Interventions are Addressing Student Needs**

The LEA is required to ensure its interventions will respond to the academic, social, emotional, and mental health needs of all students, and particularly those students most impacted by the COVID–19 pandemic. The following is the LEA's plan for ensuring that the actions and expenditures in the plan are addressing the identified academic, social, emotional, and mental health needs of its students, and particularly those students most impacted by the COVID–19 pandemic.

Action Title(s)	How Progress will be Monitored	Frequency of Progress Monitoring
Stabilize Support Services for Students	Progress will be monitored through attendance report to the board of trustees.	Monthly
Strategic Planning	Updates to the board of trustees about implementation activities.	Quarterly
Program Specialist, Youth Development	Indicators on the California Healthy Kids Survey	Annually
Outdoor Learning Spaces	Updates to the board of trustees on implementation activities.	Quarterly
Approved Indirect Costs	Regular fiscal reports to the board.	Quarterly

# **ESSER III Expenditure Plan Instructions**

#### Introduction

School districts, county offices of education (COEs), or charter schools, collectively known as local educational agencies (LEAs), that receive Elementary and Secondary School Emergency Relief (ESSER) funds under the American Rescue Plan (ARP) Act, referred to as ESSER III funds, are required to develop a plan for how they will use ESSER III funds to, at a minimum, address students' academic, social, emotional, and mental health needs, as well as the opportunity gaps that existed before, and were exacerbated by, the COVID-19 pandemic.

The plan must be adopted by the local governing board or body of the LEA at a public meeting on or before October 29, 2021 and must be submitted for review and approval within five days of adoption. A school district must submit its ESSER III Expenditure Plan to its COE for review and approval; a COE must submit its plan to the California Department of Education for review and approval. A charter school must submit its plan to its chartering authority for review and to the COE of the county in which the charter school operates for review and approval.

In addition, consistent with the requirements of the ARP, Volume 86, *Federal Register*, page 21201, April 22, 2021, the ESSER III Expenditure Plan must be:

- Written in an understandable and uniform format;
- Written in a language that parents can understand, to the extent practicable;
  - o If it is not practicable to provide written translations to a parent with limited English proficiency, the plan must be orally translated for parents
- Provided in an alternative format to a parent who is an individual with a disability as defined by the Americans with Disabilities Act, upon request; and
- Be made publicly available on the LEA's website.

For additional information regarding ESSER III funding please see the ARP Act Funding web page at https://www.cde.ca.gov/fg/cr/arpact.asp.

For technical assistance related to the completion of the ESSER III Expenditure Plan, please contact <a href="mailto:EDReliefFunds@cde.ca.gov">EDReliefFunds@cde.ca.gov</a>.

# **Fiscal Requirements**

- The LEA must use at least 20 percent (20%) of its ESSER III apportionment for expenditures related to addressing the academic impact of lost instructional time through the implementation of evidence-based interventions, such as summer learning or summer enrichment, extended day, comprehensive afterschool programs, or extended school year programs.
  - o For purposes of this requirement, "evidence-based interventions" include practices or programs that have **evidence** to show that they are effective at producing results and improving outcomes when implemented. This kind of evidence has generally been produced through formal studies and research. There are four tiers, or levels, of evidence:

- **Tier 1 Strong Evidence**: the effectiveness of the practices or programs is supported by one or more well-designed and well-implemented randomized control experimental studies.
- Tier 2 Moderate Evidence: the effectiveness of the practices or programs is supported by one or more well-designed and well-implemented guasi-experimental studies.
- **Tier 3 Promising Evidence**: the effectiveness of the practices or programs is supported by one or more well-designed and well-implemented correlational studies (with statistical controls for selection bias).
- **Tier 4 Demonstrates a Rationale**: practices that have a well-defined logic model or theory of action, are supported by research, and have some effort underway by a State Educational Agency, LEA, or outside research organization to determine their effectiveness.
- For additional information please see the Evidence-Based Interventions Under the ESSA web page at <a href="https://www.cde.ca.gov/re/es/evidence.asp">https://www.cde.ca.gov/re/es/evidence.asp</a>.
- The LEA must use the remaining ESSER III funds consistent with section 2001(e)(2) of the ARP Act, including for:
  - o Any activity authorized by the Elementary and Secondary Education Act (ESEA) of 1965;
  - o Any activity authorized by the Individuals with Disabilities Education Act (IDEA);
  - Any activity authorized by the Adult Education and Family Literacy Act;
  - o Any activity authorized by the Carl D. Perkins Career and Technical Education Act of 2006;
  - Coordination of preparedness and response efforts of LEAs with State, local, Tribal, and territorial public health departments, and other relevant agencies, to improve coordinated responses among such entities to prevent, prepare for, and respond to COVID-19;
  - Activities to address the unique needs of low-income students, students with disabilities, English learners, racial and ethnic
    minorities, homeless students, and foster youth, including how outreach and service delivery will meet the needs of each population;
  - o Developing and implementing procedures and systems to improve the preparedness and response efforts of LEAs;
  - o Training and professional development for staff of the LEA on sanitation and minimizing the spread of infectious diseases;
  - Purchasing supplies to sanitize and clean the facilities of an LEA, including buildings operated by such agency;
  - Planning for, coordinating, and implementing activities during long-term closures, including providing meals to eligible students, providing technology for online learning to all students, providing guidance for carrying out requirements under IDEA, and ensuring other educational services can continue to be provided consistent with all Federal, State, and local requirements;
  - Purchasing education technology (including hardware, software, and connectivity) for students who are served by the LEA that aids
    in regular and substantive educational interaction between students and their classroom instructors, including low-income students
    and children with disabilities, which may include assistive technology or adaptive equipment;
  - Providing mental health services and supports, including through the implementation of evidence-based full-service community schools;
  - Planning and implementing activities related to summer learning and supplemental after school programs, including providing classroom instruction or online learning during the summer months and addressing the needs of underserved students;

- Addressing learning loss among students, including underserved students, by:
  - Administering and using high-quality assessments that are valid and reliable, to accurately assess students' academic progress and assist educators in meeting students' academic needs, including through differentiated instruction,
  - Implementing evidence-based activities to meet the comprehensive needs of students,
  - Providing information and assistance to parents and families of how they can effectively support students, including in a distance learning environment, and
  - Tracking student attendance and improving student engagement in distance education;

**Note:** A definition of "underserved students" is provided in the Community Engagement section of the instructions.

- School facility repairs and improvements to enable operation of schools to reduce risks of virus transmission and exposure to environmental health hazards, and to support student health needs;
- o Inspection, testing, maintenance, repair, replacement, and upgrade projects to improve the indoor air quality in school facilities, including mechanical and nonmechanical heating, ventilation, and air conditioning systems, filtering, purification and other air cleaning, fans, control systems, and window and door replacement;
- Developing strategies and implementing public health protocols including, to the greatest extent practicable, policies in line with guidance from the Centers for Disease Control and Prevention (CDC) for the reopening and operation of school facilities to effectively maintain the health and safety of students, educators, and other staff;
- Other activities that are necessary to maintain the operation of and continuity of services in LEAs and continuing to employ existing staff of the LEA.

#### Other LEA Plans Referenced in this Plan

In developing the plan, the LEA has flexibility to include community input and/or actions included in other planning documents, such as the Local Control and Accountability Plan (LCAP) and/or the Expanded Learning Opportunities (ELO) Grant Plan, provided that the input and/or actions address the requirements of the ESSER III Expenditure Plan.

An LEA that chooses to utilize community input and/or actions from other planning documents must provide the name of the plan(s) referenced by the LEA and a description of where the plan(s) may be accessed by the public (such as a link to a web page or the street address of where the plan(s) are available) in the table. The LEA may add or delete rows from the table as necessary.

An LEA that chooses not to utilize community input and/or actions from other planning documents may provide a response of "Not Applicable" in the table.

# **Summary of Expenditures**

The Summary of Expenditures table provides an overview of the ESSER III funding received by the LEA and how the LEA plans to use its ESSER III funds to support the strategies and interventions being implemented by the LEA.

#### Instructions

For the 'Total ESSER III funds received by the LEA,' provide the total amount of ESSER III funds received by the LEA.

In the Total Planned ESSER III Expenditures column of the table, provide the amount of ESSER III funds being used to implement the actions identified in the applicable plan sections.

For the 'Total ESSER III funds included in this plan,' provide the total amount of ESSER III funds being used to implement actions in the plan.

# **Community Engagement**

## **Purpose and Requirements**

An LEA's decisions about how to use its ESSER III funds will directly impact the students, families, and the local community, and thus the LEA's plan must be tailored to the specific needs faced by students and schools. These community members will have significant insight into what prevention and mitigation strategies should be pursued to keep students and staff safe, as well as how the various COVID–19 prevention and mitigation strategies impact teaching, learning, and day-to-day school experiences.

An LEA must engage in meaningful consultation with the following community members, as applicable to the LEA:

- Students:
- Families, including families that speak languages other than English;
- School and district administrators, including special education administrators;
- Teachers, principals, school leaders, other educators, school staff, and local bargaining units, as applicable.

"Meaningful consultation" with the community includes considering the perspectives and insights of each of the required community members in identifying the unique needs of the LEA, especially related to the effects of the COVID-19 pandemic. Comprehensive strategic planning will utilize these perspectives and insights to determine the most effective strategies and interventions to address these needs through the programs and services the LEA implements with its ESSER III funds.

Additionally, an LEA must engage in meaningful consultation with the following groups to the extent that they are present or served in the LEA:

- Tribes;
- Civil rights organizations, including disability rights organizations (e.g. the American Association of People with Disabilities, the American Civil Liberties Union, National Association for the Advancement of Colored People, etc.); and
- Individuals or advocates representing the interests of children with disabilities, English learners, homeless students, foster youth, migratory students, children who are incarcerated, and other underserved students.
  - o For purposes of this requirement "underserved students" include:
    - Students who are low-income;

- Students who are English learners;
- Students of color:
- Students who are foster youth;
- Homeless students;
- Students with disabilities; and
- Migratory students.

LEAs are also encouraged to engage with community partners, expanded learning providers, and other community organizations in developing the plan.

Information and resources that support effective community engagement may be found under *Resources* on the following web page of the CDE's website: <a href="https://www.cde.ca.gov/re/lc">https://www.cde.ca.gov/re/lc</a>.

#### Instructions

In responding to the following prompts, the LEA may reference or include input provided by community members during the development of existing plans, including the LCAP and/or the ELO Grant Plan, to the extent that the input is applicable to the requirements of the ESSER III Expenditure Plan. Descriptions provided should include sufficient detail yet be sufficiently succinct to promote a broad understanding among the LEA's local community.

A description of the efforts made by the LEA to meaningfully consult with its required community members and the opportunities provided by the LEA for public input in the development of the plan.

A sufficient response to this prompt will describe how the LEA sought to meaningfully consult with its required community members in the development of the plan, how the LEA promoted the opportunities for community engagement, and the opportunities that the LEA provided for input from the public at large into the development of the plan.

As noted above, a description of "meaningful consultation" with the community will include an explanation of how the LEA has considered the perspectives and insights of each of the required community members in identifying the unique needs of the LEA, especially related to the effects of the COVID-19 pandemic.

### A description of the how the development of the plan was influenced by community input.

A sufficient response to this prompt will provide clear, specific information about how input from community members and the public at large was considered in the development of the LEA's plan for its use of ESSER III funds. This response must describe aspects of the ESSER III Expenditure Plan that were influenced by or developed in response to input from community members.

- For the purposes of this prompt, "aspects" may include:
  - Prevention and mitigation strategies to continuously and safely operate schools for in-person learning;

- Strategies to address the academic impact of lost instructional time through implementation of evidence-based interventions (e.g. summer learning or summer enrichment, extended day, comprehensive afterschool programs, or extended school year programs);
- Any other strategies or activities implemented with the LEA's ESSER III fund apportionment consistent with section 2001(e)(2) of the ARP Act; and
- Progress monitoring to ensure interventions address the academic, social, emotional, and mental health needs for all students, especially those students disproportionately impacted by COVID-19

For additional information and guidance, please see the U.S. Department of Education's Roadmap to Reopening Safely and Meeting All Students' Needs Document, available here: https://www2.ed.gov/documents/coronavirus/reopening-2.pdf.

#### **Planned Actions and Expenditures**

# **Purpose and Requirements**

As noted in the Introduction, an LEA receiving ESSER III funds is required to develop a plan to use its ESSER III funds to, at a minimum, address students' academic, social, emotional, and mental health needs, as well as the opportunity gaps that existed before, and were exacerbated by, the COVID-19 pandemic.

#### Instructions

An LEA has the flexibility to include actions described in existing plans, including the LCAP and/or ELO Grant Plan, to the extent that the action(s) address the requirements of the ESSER III Expenditure Plan. When including action(s) from other plans, the LEA must describe how the action(s) included in the ESSER III Expenditure Plan supplement the work described in the plan being referenced. The LEA must specify the amount of ESSER III funds that it intends to use to implement the action(s); these ESSER III funds must be in addition to any funding for those action(s) already included in the plan(s) referenced by the LEA. Descriptions of actions provided should include sufficient detail yet be sufficiently succinct to promote a broad understanding among the LEA's local community.

## Strategies for Continuous and Safe In-Person Learning

Provide the total amount of funds being used to implement actions related to Continuous and Safe In-Person Learning, then complete the table as follows:

- If the action(s) are included in another plan, identify the plan and provide the applicable goal and/or action number from the plan. If the action(s) are not included in another plan, write "N/A".
- Provide a short title for the action(s).
- Provide a description of the action(s) the LEA will implement using ESSER III funds for prevention and mitigation strategies that are, to the greatest extent practicable, in line with the most recent CDC guidance, in order to continuously and safely operate schools for in-person learning.

• Specify the amount of ESSER III funds the LEA plans to expend to implement the action(s); these ESSER III funds must be in addition to any funding for those action(s) already included in the plan(s) referenced by the LEA.

#### Addressing the Impact of Lost Instructional Time

As a reminder, the LEA must use not less than 20 percent of its ESSER III funds to address the academic impact of lost instructional time. Provide the total amount of funds being used to implement actions related to addressing the impact of lost instructional time, then complete the table as follows:

- If the action(s) are included in another plan, identify the plan and provide the applicable goal and/or action number from the plan. If the action(s) are not included in another plan, write "N/A".
- Provide a short title for the action(s).
- Provide a description of the action(s) the LEA will implement using ESSER III funds to address the academic impact of lost instructional time
  through the implementation of evidence-based interventions, such as summer learning or summer enrichment, extended day,
  comprehensive afterschool programs, or extended school year programs.
- Specify the amount of ESSER III funds the LEA plans to expend to implement the action(s); these ESSER III funds must be in addition to any funding for those action(s) already included in the plan(s) referenced by the LEA.

# **Use of Any Remaining Funds**

After completing the Strategies for Continuous and Safe In-Person Learning and the Addressing the Impact of Lost Instructional Time portions of the plan, the LEA may use any remaining ESSER III funds to implement additional actions to address students' academic, social, emotional, and mental health needs, as well as to address opportunity gaps, consistent with the allowable uses identified above in the Fiscal Requirements section of the Instructions. LEAs choosing to use ESSER III funds in this manner must provide the total amount of funds being used to implement actions with any remaining ESSER III funds, then complete the table as follows:

- If the action(s) are included in another plan, identify the plan and provide the applicable goal and/or action number from the plan. If the action(s) are not included in another plan, write "N/A".
- Provide a short title for the action(s).
- Provide a description of any additional action(s) the LEA will implement to address students' academic, social, emotional, and mental health
  needs, as well as to address opportunity gaps, consistent with the allowable uses identified above in the Fiscal Requirements section of the
  Instructions. If an LEA has allocated its entire apportionment of ESSER III funds to strategies for continuous and safe in-person learning
  and/or to addressing the impact of lost instructional time, the LEA may indicate that it is not implementing additional actions.
- Specify the amount of ESSER III funds the LEA plans to expend to implement the action(s); these ESSER III funds must be in addition to any funding for those action(s) already included in the plan(s) referenced by the LEA. If the LEA it is not implementing additional actions the LEA must indicate "\$0".

# **Ensuring Interventions are Addressing Student Needs**

The LEA is required to ensure its interventions will respond to the academic, social, emotional, and mental health needs of all students, and particularly those students most impacted by the COVID–19 pandemic, including students from low-income families, students of color, English learners, children with disabilities, students experiencing homelessness, children in foster care, and migratory students.

The LEA may group actions together based on how the LEA plans to monitor the actions' progress. For example, if an LEA plans to monitor the progress of two actions in the same way and with the same frequency, the LEA may list both actions within the same row of the table. Each action included in the ESSER III Expenditure Plan must be addressed within the table, either individually or as part of a group of actions.

# Complete the table as follows:

- Provide the action title(s) of the actions being measured.
- Provide a description of how the LEA will monitor progress of the action(s) to ensure that they are addressing the needs of students.
- Specify how frequently progress will be monitored (e.g. daily, weekly, monthly, every 6 weeks, etc.).

California Department of Education June 2021



Printed: 10/08/2021 01:58 PM

4. 9. RESOLUTION #21-22/18 Resolution of the Yolo County Board of Education Regarding Brown Act Compliance and Possible Teleconferencing Pursuant to Government Code Section 54953, as Amended by Assembly Bill 361, During the COVID-19 Pandemic

#### Description

Discussion and possible Action on the attached Resolution to Authorize remote (teleconference/videoconference) meetings by finding, pursuant to Assembly Bill 361, that, as a result of the COVID-19 pandemic, meeting in person would present imminent risks to the health and safety of attendee.

#### Recommendation

For Discussion and Possible Action.

#### **Supporting Documents**



Remote Meetings Resolution

#### **Contact Person**

Superintendent Garth Lewis will present this item.



# Yolo County Board of Education and Yolo County Superintendent of Schools

#### **RESOLUTION #20/21-18**

Resolution of the Yolo County Board of Education Regarding Brown Act Compliance and Teleconferencing Pursuant to Government Code Section 54953, as Amended by Assembly Bill 361, During the COVID-19 Pandemic

**WHEREAS**, on March 4, 2020, Governor Gavin Newsom issued a Proclamation of State of Emergency in response to the novel coronavirus (a disease now known as COVID-19); and

**WHEREAS**, the County Health Officer declared a local health emergency related to the COVID-19 on March 6, 2020. The County Administrator, acting in his capacity as the Director of Emergency Services, proclaimed the existence of a local emergency related to COVID-19 on March 6, 2020.

**WHEREAS,** on March 17, 2020, Governor Newsom issued Executive Order N-29-20, which suspended and modified the teleconferencing requirements under the Brown Act (California Government Code Section 54950 *et seq.*) so that local legislative bodies can hold public meetings via teleconference (with audio or video communications, without a physical meeting location), as long as the meeting agenda identifies the teleconferencing procedures to be used: and

**WHEREAS,** on June 4, 2021, the Governor clarified that the "reopening" of California on June 15, 2021 did not include any change to the proclaimed state of emergency or the powers exercised thereunder; and

**WHEREAS,** on June 11, 2021, the Governor issued Executive Order N-08-21, which extended the provision of N-29-20 concerning the conduct of public meetings through September 30, 2021, and the Governor subsequently signed legislation revising Brown Act requirements for teleconferenced public meetings (Assembly Bill 361, referred to hereinafter as "AB 361"); and

**WHEREAS,** as of the date of this Resolution, neither the Governor nor the Legislature have exercised their respective powers pursuant to California Government Code section 8629 to lift the state of emergency either by proclamation or by concurrent resolution in the state Legislature; and

**WHEREAS,** as of the date of this Resolution, neither the County Health Officer nor the County Administrator have exercised their powers to lift the local health emergency and local state of emergency declared and proclaimed on March 6, 2020; and

**WHEREAS**, the County Health Officer has confirmed that continued local rates of transmission of the virus and variants causing COVID-19 are such that meeting in person would present imminent risks to the health or safety of attendees of public meetings; and

WHEREAS, the Yolo County Board of Education has considered all information related to this matter, including the associated staff report and September 22, 2021 memorandum from the County Public Health Officer and other information relating to COVID-19; and

#### NOW, THEREFORE, BE IT RESOLVED AND FOUND as follows:

- 1. The Yolo County Board of Education hereby finds that the fact set forth in the above recitals are true and correct, and establish the factual basis for the adoption of this Resolution;
- 2. There is an ongoing proclaimed state of emergency relating to the novel coronavirus causing the disease known as COVID-19 and as a result of that emergency, meeting in person would present imminent risks to the health or safety of attendees of in-person meetings of this legislative body within the meaning of California Government Code section 54953(e)(1).
- 3. Under the present circumstances, including the risks mentioned in the preceding paragraph, the Yolo County Board of Education determines that authorizing teleconferenced public meetings consistent with Assembly Bill 361 is necessary and appropriate.
- 4. Staff are directed to take all actions necessary to implement this Resolution in accordance with the foregoing provisions and the requirements of Government Code section 54953, as amended by Assembly Bill 361, including but not limited to returning for ratification of this Resolution every 30 days after teleconferencing for the first time pursuant to Assembly Bill 361 for so long as either of the following circumstances exists: (a) the state of emergency continues to directly impact the ability of this legislative body to meet in person; and/or (b) state or local officials, including but not limited to the County Health Officer, continue to impose or recommend measures to promote social distancing.

**PASSED AND ADOPTED** by the Yolo County Board of Education and the Yolo County Superintendent of Schools at a meeting held on October 12, 2021 by the following vote:

AYES: NOES: ABSTAIN: ABSENT:	
Matt Taylor, President Yolo County Board of Education	Garth Lewis County Superintendent of Schools

A WITTO



Printed: 10/08/2021 01:58 PM

# **5. INFORMATION ITEMS**



Printed: 10/08/2021 01:58 PM

# 5. 1. Decennial Census Update Process for County Board Trustee Areas (2020)



## **Quick Summary / Abstract**

Presentation by David A. Soldani, Partner, Atkinson, Andelson, Loya, Ruud & Romo.

#### Recommendation

For Information and discussion.

## **Supporting Documents**



YCOE Redistricting Presentation.10.12.21



YCOE Redistricting Presentation.10.12.21

#### **Contact Person**

Superintendent Garth Lewis will present this item.

## Decennial Census Update Process for County Board Trustee Areas (2020)



David A. Soldani, Partner Atkinson, Andelson, Loya, Ruud and Romo

**YCOE October 12, 2021** 

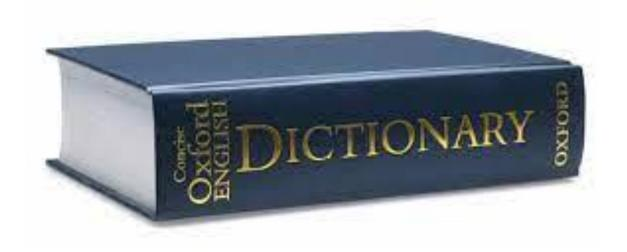


### **Presentation Overview**

 For school districts and county boards that already elect their governing board members "by-trustee area", we will discuss the process required by Education 5019.5 to update their maps



## But First, Some Definitions and Background Information





### **At-Large Elections**

Candidates must reside within the District's boundaries and are elected by all the voters who reside in the District's boundaries. (Education Code Section 5030(a).)

### From-Trustee Area Elections

Candidates must reside in specific geographic areas within the District's boundaries called "Trustee Areas", but are elected by all the voters who reside in the District's boundaries. (Education Code Section 5030(c).)

### By-Trustee Area Elections

Candidates must reside in specific Trustee Areas within the District's boundaries and are elected only by the voters who reside in the same Trustee Areas. (Education Code Section 5030(b).) \*\*This is the only method immune from liability under the CVRA



### Process for *Updating* Trustee Areas

### **Decennial Updates**

- By Law, Trustee Areas must be updated following every decennial census. (Education Code Section 5019.5).
- The 2010 census results were released in April of 2011
- The 2020 census results were delayed but finally released in September of 2021
- Must be updated by February 28, 2022



### Process for Updating Trustee Areas

### **Decennial Updates**

- Areas must remain "population balanced" utilizing latest census data.
- A MUCH more truncated process than creating areas.
- No specific process requirement but we recommend at least one public hearing.
- No further approvals needed from SBE or County Committee on School District Organization.
- What if no significant population change?



## Process for Updating Trustee Areas For County Boards of Education

### **Decennial Updates**

- Education Code section 1002(b) governs the decennial redistricting of County Board of Education's Trustee Areas
- Most notably, the County Committee on School District Organization is charged with making these decennial map updates on behalf of the County Board
- Same legal standard of "population balance" applies to County Board update



# Question Answer

## Thank You

For questions or comments, please contact:





### Disclaimer

This AALRR presentation is intended for informational purposes only and should not be relied upon in reaching a conclusion in a particular area of law. Applicability of the legal principles discussed may differ substantially in individual situations. Receipt of this or any other AALRR presentation/publication does not create an attorney-client relationship. The Firm is not responsible for inadvertent errors that may occur in the publishing process.

© 2021 Atkinson, Andelson, Loya, Ruud & Romo





### YOLO COUNTY BOARD OF EDUCATION REGULAR BOARD MEETING 10/12/2021 - 03:30 PM

Printed: 10/08/2021 01:58 PM

### 5. 2. EPIC Charter Annual Report @



### Description

EPIC Charter schools will present their annual report to the Yolo County Board of Education.

### Recommendation

This item is information only.


### **Supporting Documents**



EPIC\_YCOE Annual Report 10.12.2021 (1)

### **Contact Person**

Dr. Micah Studer, Assistant Superintendent of Equity and Support Services, will present this item.



### EPIC 600d Things!

- Capturing Kids Hearts National Showcase School
- Full IB Authorization
- Implicit Bias Training for all staff
- Trauma Informed Practices Training (3 part series for all staff)
- Increased and updated technology (SMART boards, Chromebooks, etc)
- Received ASES funding for After School Program
- Improved Physical Education Space
- Partnership with YCOE on COVID related health support



LIDESMANIA.COM - Jennifer Leban & Omar Lóp

### **IB** learner profile

The aim of all IB programmes is to develop internationally minded people who, recognizing their common humanity and shared guardianship of the planet, help to create a better and more peaceful world.

### As IB learners we strive to be:

### **INQUIRERS**

We nurture our curiosity, developing skills for inquiry and research. We know how to learn independently and with others. We learn with enthusiasm and sustain our love of learning throughout life.

### KNOWLEDGEABLE

We develop and use conceptual understanding, exploring knowledge across a range of disciplines. We engage with issues and ideas that have local and global significance.

### **THINKERS**

We use critical and creative thinking skills to analyse and take responsible action on complex problems. We exercise initiative in making reasoned, ethical decisions.

### COMMUNICATORS

We express ourselves confidently and creatively in more than one language and in many ways. We collaborate effectively, listening carefully to the perspectives of other individuals and groups.

### **PRINCIPLED**

We act with integrity and honesty, with a strong sense of fairness and justice, and with respect for the dignity and rights of people everywhere. We take responsibility for our actions and their consequences.

### **OPEN-MINDED**

We critically appreciate our own cultures and personal histories, as well as the values and traditions of others. We seek and evaluate a range of points of view, and we are willing to grow from the experience.

### CARING

We show empathy, compassion and respect. We have a commitment to service, and we act to make a positive difference in the lives of others and in the world around us.

### **RISK-TAKERS**

We approach uncertainty with forethought and determination; we work independently and cooperatively to explore new ideas and innovative strategies. We are resourceful and resilient in the face of challenges and change.

### **BALANCED**

We understand the importance of balancing different aspects of our lives—intellectual, physical, and emotional—to achieve well-being for ourselves and others. We recognize our interdependence with other people and with the world in which we live.

### REFLECTIVE

We thoughtfully consider the world and our own ideas and experience. We work to understand our strengths and weaknesses in order to support our learning and personal development.

The IB learner profile represents 10 attributes valued by IB World Schools. We believe these attributes, and others like them, can help individuals and groups become responsible members of local, national and global communities.



### Student Learning and Academic Outcomes

- Comprehensive Support and Improvement
  - Mathematics
  - English Language Arts
  - Chronic Absenteeism
- Continued work on developing coherent systems
  - School site team is leading collaborative inquiry cycles (every 6- 8 weeks)

- Curriculum coach partnering with site leadership to support academic achievement
- Focused use multiple data sets (qualitative and quantitative) to drive instructional practices.
- Focused work on identifying essential and priority standards and the development of integrated
   IB units for PYP and MYP
- Improving outcomes for English Learners by providing professional learning to teachers to support both integrated and designated ELD using the English Learner Roadmap.



## Diversity, Equity, and Inclusion

- ☐ Implicit Bias Training for all staff
- ☐ Trauma Informed Practices Training (3 part series for all staff)
- Exploration of the Ethnic Studies Model Curriculum
  - Review of the K-12 Pedagogy and Instructional Guidance
- Administrator Book Study (Culturally Proficient Coaching)
- ☐ Site based Equity Vision and Equity Goal
  - Utilizing data to identify equity gaps

SLIDESMANIA.COM - Jennifer Leban & Omar López



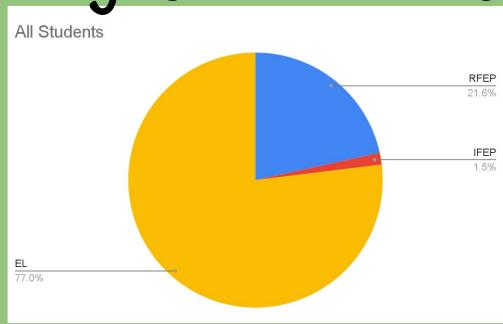




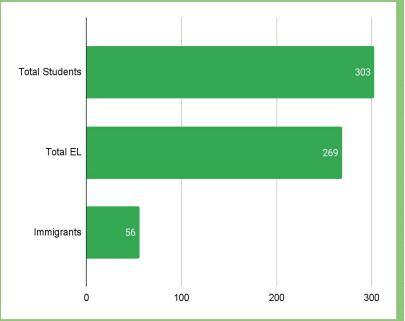
Grade	Enrollment	
К	16	
1	38	
2	35	
3	37	
4	34	
5	44	
6	38	
7	35	
8	26	
Total	303	

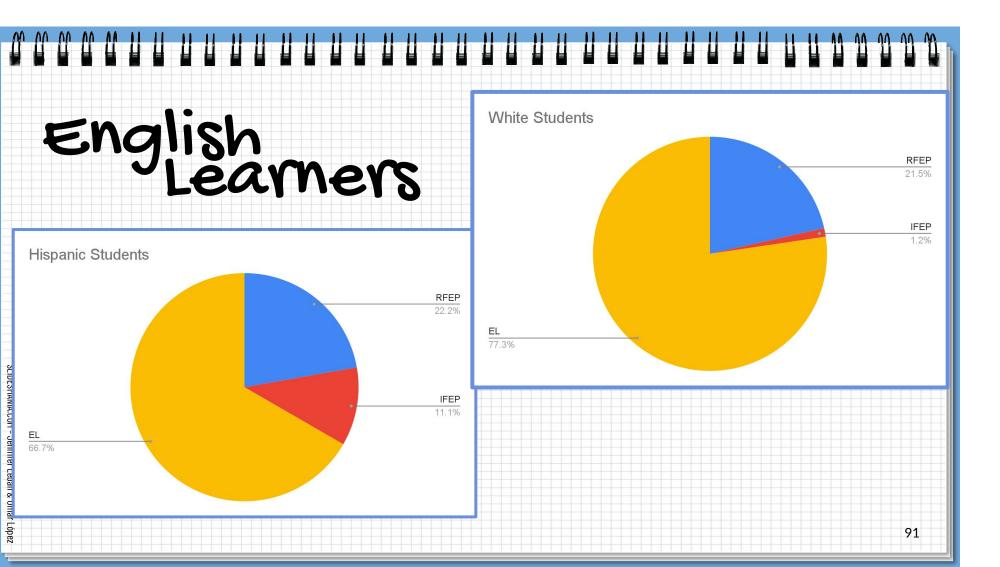
SLIDESMANIA.COM - Jennifer Leban & Omar López

## English Learners



SLIDESMANIA.COM - Jennifer Leban & Omar López



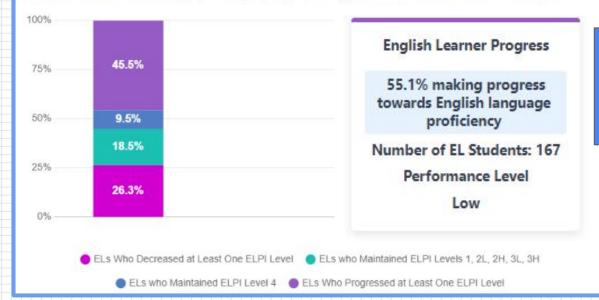


## English Learner Progress



SLIDESMANIA.COM - Jennifer Leban & Omar López

The percentage of current EL students who progressed at least one ELPI level, maintained ELPI level 4, maintained lower ELPI levels (i.e, levels 1, 2L, 2H, 3L, or 3H), or decreased at least one ELPI Level.



2019 Dashboard Results

## Fiscal Highlights

	Revised Budget 2020-2021	Unaudited Actuals	Variance
Revenues	\$6,328,222	\$5,857,645	(\$470,577)
Expenses	\$5,853,634	\$5,245,497	(\$608,137)
Increase to Net Assets	\$474,588	\$612,148	\$137,560
Beginning Fund Balance	\$1,471,604	\$1,471,604	-
Ending Fund Balance	\$1,946,192	\$2,083,752	\$137,560

### Revenue variance -

 470k - ESSER reclass from fund balance/restricted ending to deferred revenue/unearned, Prior Year LCFF Adjustment, and SPED savings

### Expense variance -

- Unrestricted -\$475K savings are from Unrestricted
  Resources virtual learning and Covid additional resources offset unrestricted expenses.
   \$117K in salary savings, and
   \$358K in supplies and services
- Restricted \$133K savings in SPED expenses, mainly in contracts but overall savings in SPED of \$66K, we also had savings in CSI (ESSA School Improvement) of \$61K which carries over for spending in 21-22.

# Outreach and Recruitment



# SLIDESMANIA.COM - Jennifer Leban & Omar Lópe:

### Outreach and Recruitment

- Intentional outreach to West Sacramento Community (immigrant communities and refugees)
- Community Engagement Specialist (Bilingual)
- West Sacramento Community Radio Program (1430 AM), AFISHA broadcasting
- Advertising ongoing enrollment
- Community event to showcase school and programs

### Outreach and Recruitment

- Marketing in Multiple language and ethnic media
- Community Event participation
- Community newspaper advertisement
- Pre-school and day care providers outreach efforts
- Mass mail campaign to households with school age children in West Sacramento
- Digital Marketing

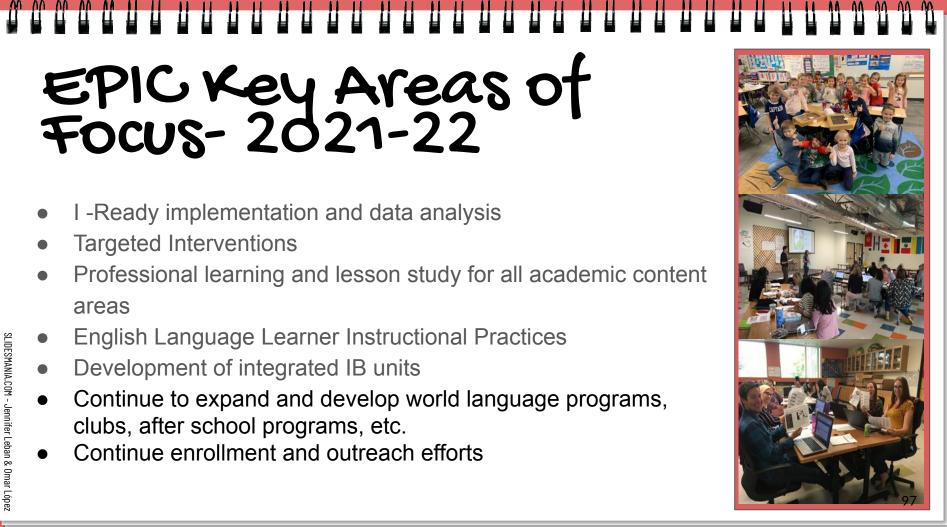


96

# SLIDESMANIA.COM - Jennifer Leban & Omar Lópe

## EPIC Key Areas of Focus-2021-22

- I -Ready implementation and data analysis
- **Targeted Interventions**
- Professional learning and lesson study for all academic content areas
- English Language Learner Instructional Practices
- Development of integrated IB units
- Continue to expand and develop world language programs, clubs, after school programs, etc.
- Continue enrollment and outreach efforts



## Thank you!





### YOLO COUNTY BOARD OF EDUCATION REGULAR BOARD MEETING 10/12/2021 - 03:30 PM

Printed: 10/08/2021 01:58 PM

### 5. 3. Juvenile Detention Facility Update



### Description

Staff will present an update on the Juvenile Detention Facility closure.

### Recommendation

This item is information only.

### **Supporting Documents**



JDF Update



JDF Update



10301\_51\_-\_JDF\_Reuse\_Presentation

### **Contact Person**

Dr. Micah Studer, Assistant Superintendent of Equity and Support Services and Gayelynne Gerhart, Principal of Alternative Education Programs, will present this item.

### Juvenile Detention Center Update

October 2021



Yolo County Office of Education | www.ycoe.org

### **Background**

- Board of Supervisors received a presentation on 09-14-21 regarding the Juvenile Detention Center. The Board of Supervisors directed staff to:
  - Initiate contract negotiations with nearby counties
  - Look into alternative uses for the detention facilities
  - Invest funds in "upstream" activities to prevent youth from entering the system

Yolo County Office of Education | www.ycoe.org

### **County Next Steps**

- Probation staff will reach out to various groups to support a plan for reinvesting funds into the community. This will include the Juvenile Justice Coordinating Council.
- Probation will seek approval for Juvenile Justice Realignment Plan from the Board of Supervisor at the November 9<sup>th</sup> meeting.
- Probation plans on submitting Juvenile Justice Realignment Plan to the Office of Youth and Community Restoration by January 1<sup>st</sup>, 2022

### **YCOE Next Steps**

- Appropriate YCOE staff have been notified of the Board of Supervisor's direction.
- YCOE will continue to be partners, as appropriate, with probation in supporting their "upstream" investments.
- We will continue to monitor the situation and provide updates to the Superintendent and Board of Education.



# Update: Juvenile Detention Facility Future Use Evaluation

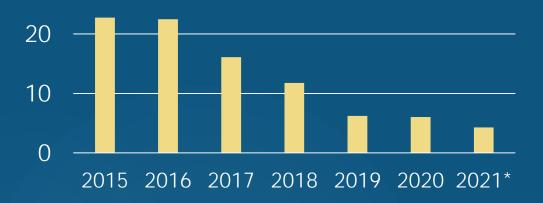
CHIEF PROBATION OFFICER DAN FRUCHTENICHT AUGUST 31, 2021

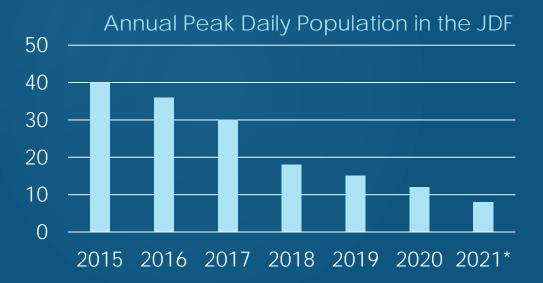


### Detained Yolo Youth Trends

### Annual Average Daily Population in the JDF

30





### 44 youth booked in 2020-21

- Average age at booking:14.9 years old
- 42 of 44 released in 2020-21
- 52% spent less than 5 days in-custody
- Average length of stay: <13
   <p>days for all booked and
   released in 2020-21
- 6 youth in custody as of 8/30/21

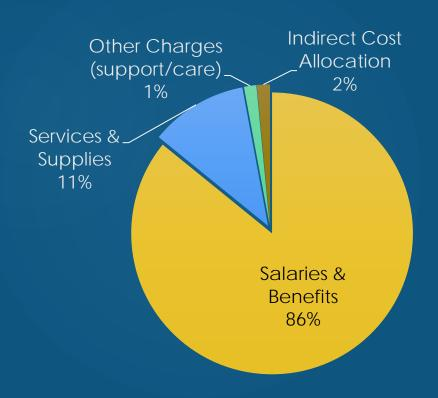
<sup>\*</sup> First 6 months

### JDF Funding

### **JDF Operation**

2021-22 Budget: \$4.56 million

Supported by \$1.8 million in General Fund

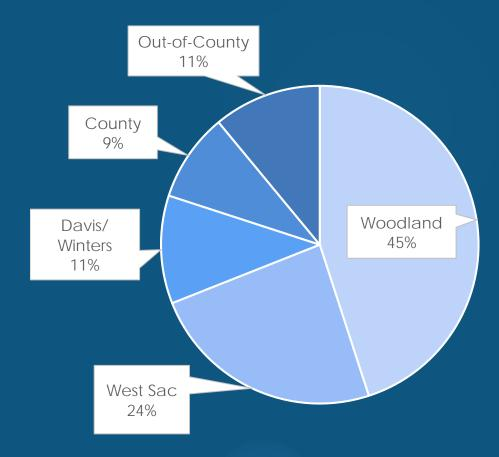


Contracted Detention			
Detention Contract	\$1.4-1.8 million		
Expanded Transportation Program	\$900k		
Remaining Funding Available			
Funds to address youth criminogenic needs	\$200k		
General Fund for any County purpose	\$1.8 million		

### Supervised Youth Trends

- 62 youth under jurisdiction of Probation as of 7/1/21
  - Includes Diversion, Informal Supervision, Wardship, Placement, etc.
- Top 3 criminogenic needs of youth on Supervision\*
  - Peer & Social Support Network
  - Pro-Social Skills
  - Education & Employment

### Supervision by City



<sup>\*</sup> Per the Ohio Youth Assessment System

# Collaborative Evaluation of Youth Needs & JDF Reuse

- Yolo County Sequential Intercept Mapping of youth services
- Internal Probation Department Workgroup
- Stakeholder and Public Input from:
  - Juvenile Justice Coordinating Council
  - Juvenile Justice Commission
  - Youth Gang Reduction, Intervention and Prevention (Y-GRIP)
  - Board of Supervisor workshops and presentations
  - Community Listening Sessions

# Identified Needs and Service Gaps

- Substance Use Outpatient/Residential Treatment options for youth
- Specialized urgent care for youth in crisis
- Placement and services for Commercially Sexually Exploited Children (CSEC)
- Vocational/employment opportunities for youth
- Youth Center
- Youth mentors
- Community enrichment opportunities for youth
- Transportation for youth

# County & Community-Generated <u>Ideas for JDF Reuse</u>

# Probation-run

- Job/vocational training center for youth
- Detention for Yolo youth
- Pro-social activities for youth
- Mentoring programs for youth
- Placement/home and service provider for CSEC
- Programs that build connections to the community
- Community enrichment opportunities for youth
- Wraparound teen resource and respite center
- Detention services for other counties

# County & Community-Generated <u>Ideas for JDF Reuse</u>

# Other County Department-run

- Detox center (for youth and/or adults)
- Resources/programs for Transitional Aged Youth (TAY)/CSEC
- Programs for victims
- Mental health programs
- Animal shelter
- Group home for foster youth/youth with special needs
- Substance use outpatient/residential treatment for youth or adults
- Specialized urgent care for youth in crisis
- TAY housing
- Transitional/re-entry program for adult offenders

Note: see Attachment A for list of other government agency-run ideas

# JDF Reuse Options Evaluated by Probation

# Programs/services for justice-involved youth.

- Continuation as a detention facility (fiscally unsustainable)
- Youth job training/vocational center (pop. too low)
- Space for mentoring programs (pop. too low; facilities not suitable)
- Placement/home and service options for CSEC (pop. too low; facilities not suitable)
- Wraparound teen resource and respite center (pop. too low; facilities not suitable)
- Detention services for other counties (no interest from other counties)
- Youth Camp/Academy (no interest from other counties; facilities not suitable)
- Education/vocation collaborative with increased treatment services on site (pop. too low)
- Youth Day Treatment program (pop. too low)
- Day Treatment for TAY (pop. too low)

# Factors to Consider in Determining Next Steps

- Sheriff requires secure placement until Oct 2022
- No firm commitment from adjacent county to provide detention services
- Small number of youth under Probation's jurisdiction
- JDF/gym facilities use not restricted to Probation, but restricted to government purpose
- Gaps in youth services could be addressed by directing funding to:
  - CBOs meeting criminogenic needs/providing prevention services
  - Diversion program expansion
  - Mentoring and vocational training programs
- Further evaluation of JDF/gym facilities reuse would benefit from multi-disciplinary workgroup



# YOLO COUNTY BOARD OF EDUCATION REGULAR BOARD MEETING 10/12/2021 - 03:30 PM

Printed: 10/08/2021 01:58 PM

# 5. 4. Curriculum Adoption Process



# Description

Presented for the board's consideration is staff's outline for engaging in a curriculum adoption process.

# Recommendation

This item is for information only.

# Supporting Documents



**Curriculum Adoption Process** 



**Curriculum Adoption Process** 

# **Supporting Links**

CA State Standards Maps - https://simbli.eboardsolutions.com/SU/EszkBpDrgm9Bh8yeb6slsh5mg==

CDE Guidelines for Piloting Textbooks and Instructional Materials https://simbli.eboardsolutions.com/SU/hjJbxVP38LvNW0PapTZHbw==

BP/SP 6141(a) - https://simbli.eboardsolutions.com/SU/kKTTuV2mUHfDInPY9FS8Pw==

BP/SP 6161.1 - https://simbli.eboardsolutions.com/SU/f2sc3RogcMgoU9gOcb2ZVQ==

AR 6161.1 - https://simbli.eboardsolutions.com/SU/2DWx7O13WevuSjKdxaev8w==

# **Contact Person**

Dr. Micah Studer, Assistant Superintendent of Equity and Support Services, will present this item.



# Curriculum Adoption Process

2021-2022



# **Guidance for Adoption**

- BP/SP 6141(a)
- BP/SP 6161.1
- AR 6161.1
- Standards Maps
- Guidelines for Piloting Textbooks and Instructional Materials

# **Adopted and Supplemental Materials**

- Adopted or Basic Instructional Materials: means instructional materials that are designed for use by pupils as a principal learning resource and that meet in organization and content the basic requirements of the intended course
- Supplemental: instructional materials designed to serve, but not be limited to, one or more of the following purposes, for a given subject, at a given grade level:
  - To provide more complete coverage of one or more subjects included in a given course
  - To meet the various learning ability levels of students in a given age group or grade level
  - To meet the diverse educational needs of students with a language disability in a given age group or grade level
  - To meet the diverse educational needs of students reflective of a condition of cultural pluralism
  - To use current, relevant technology that further engages interactive learning in the classroom and beyond

# **Timeline**

## October-November

- Establish a review and recommendation team primarily comprised of educators but that also includes other community members such as students, parents, and administrators.
- Partner with the Teaching and Learning Department as well as the Student Programs and Services Steering Committee to determine what is being utilized at similar county offices. We will look at both our regional partners and other offices that have similarly sized programs.

# December-January

- The review and recommendation team will convene for the following purposes:
  - Establish review criteria for an adopted curriculum
  - · Review what is being utilized in the field
  - Review the curriculum currently being utilized
  - Determine what materials might need to be piloted

# February- April

Material Piloting and Community Member Engagement

# May

- Evaluate outcome of Material Pilot and Community Member Engagement
- Prepare recommendation to the board

# June

- Present formal recommendation to the board or,
- Request time to pilot additional materials

# **Initial Considerations**

# Our adopted curriculum must:

- 1. Be adaptable to the individual needs of our students.
- 2. Provide a fiscally sustainable path to ensuring the materials are up-to-date with the latest state board adopted academic content standards.
- 3. Allow for transition between in-person and independent study environments.
- 4. Scale with the size of our program.
- 5. Support teachers in opportunities for innovation through both adopted and supplemental materials.





# YOLO COUNTY BOARD OF EDUCATION REGULAR BOARD MEETING 10/12/2021 - 03:30 PM

Printed: 10/08/2021 01:58 PM

# 5. 5. Monthly Attendance Report @



# Description

This monthly board update includes the new "real-time" enrollment update that was presented last month to the board.

# Recommendation

This item is information only.

# **Supporting Documents**



Data for Board October 2021



Data for Board October 2021

# **Contact Person**

Gayelynn Gerhart, Principal, Alternative Education Programs, will present this item.



# ATTENDANCE REPORTS

Cesar Chavez Community School - Woodland
Yolo County Career Program (YCCP)



# **Program Enrollment**

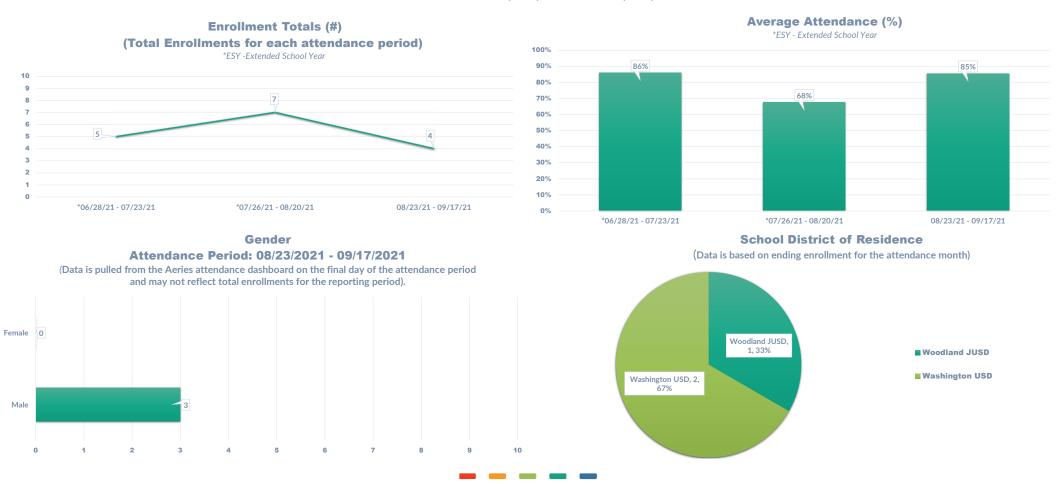
	Dan Jacobs	Cesar Chavez	YCCP
Enrollment	4	23	8
Program Notes:	Duration (days): 1. 60+: 1 2. 40+: 1 3. 10+: 2	In-person instruction: 18 Independent Study: 5	In-person instruction: 8 Independent Study: 0
	2 New Enrollments	<ul><li>4 New Enrollments</li><li>4 Woodland</li></ul>	0 New Enrollments

Attendance Period 9/10-10/04

# **Dan Jacobs School**

Months 1-3 (2021-2022)

Attendance Period: 06/28/2021 - 09/17/2021



# Cesar Chavez Community School - Woodland

4

Month 1 (2021-2022)

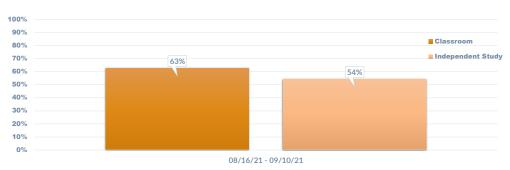
Attendance Period: 08/16/2021 - 09/10/2021

## **Enrollment Totals (#)**

(Total Enrollments for each attendance period)

# 

## **Average Attendance (%)**



### Gender

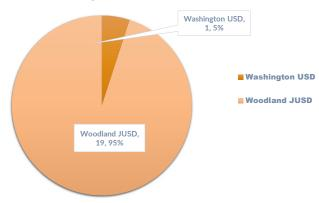
# Attendance Period: 08/16/21 - 09/10/21 (Data is pulled from the Aeries attendance dashboard on the final day of the attendance

Male

period and may not reflect total enrollments for the reporting period.)

### **School District of Residence**

(Data is based on ending enrollment for the attendance month)



# 5

# **YCCP (Yolo County Career Program)**

Month 1 (2021-2022)

Attendance Period: 08/16/2021 - 09/10/2021







# YOLO COUNTY BOARD OF EDUCATION REGULAR BOARD MEETING 10/12/2021 - 03:30 PM

Printed: 10/08/2021 01:58 PM

# 5. 6. Head Start/ Early Head Start Reports @



# **Quick Summary / Abstract**

The following reports are being presented to the Board as information:

- a. Enrollment update this is a standing report to the Board
- b. Program this is a standing report to the Board
- c. Financial Reports this is a standing report to the Board
- d. Policy Council Meeting Agenda this is a standing report to the Board
- e. Policy Council Meeting Minutes this is a standing report to the Board

## Recommendation

For Information.

# Supporting Documents

Attendance Report August 2021 Report

Director's Report

August Financial Report

SF 425 HEAD START COVID CARRYOVER

SF 425 HEAD START CARRYOVER

updated 2021-2022 volunteer rates 9.24.21

Admin of Fed Awards revised 08-04-2021

Agenda LPC 9.21.21

9-30-21 Special PC Agenda

6-25-21 Meeting Minutes

7-29-21 Special Meeting Minutes



# YOLO COUNTY BOARD OF EDUCATION REGULAR BOARD MEETING 10/12/2021 - 03:30 PM

Printed: 10/08/2021 01:58 PM



LPC Notes 9.21.21

# **Contact Person**

Shannon McClarin, Director, Early Childhood Education will present this item.

Debra Hinely, Director, Internal Business Services will present the financial reports.



# Head Start / Early Head Start



# Director, Yolo County Board of Education & Policy Council Monthly Report

# **EARLY HEAD START**

Da	ite: Monday, S	September 13, 2	2021	Report Outcome	es for the month of	August 13, 202	1
#	Program	Site	Ages	Waiting Lists C = Complete ( ) = Over income	C = Complete ( ) = Over income  Average Daily Attendance		Current Enrollment
1	EHS/State	Lemen	6 wk. – 30 mos.	C3(5)	100% 100% NA	4 4 4	4 3 0
3	EHS/State EHS/State	Alyce Norman	6 wk. – 36 mos.	C1(5)	88% 96% 88% 88% 91% 94% 88%	3 4 4 4 4 4 4	3 3 3 3 3 2 2
4	EHS/State	Montgomery	24-36 mos.	C4(0) N/A		12	3
	EHS Home Base	Yolo Co.	6 wk. – 3 yrs.	C1(0)	NA	37	37
			SUB TOTAL	C9(10)	92.5%	88	66

# **HEAD START**

	D	0:1-	<b>A</b>	W-14	Average Daily Maiting Lists		Current
<u> </u>	Program	Site	Ages	Waiting Lists	Attendance	Enrollment	Enrollment
1					86%	16	10
2					95%	16	11
3	HS/State	Alyce Norman	3 – 5		86%	20	13
4					86%	16	10
5	State ONLY	Alyce Norman	3 – 5	C8(0)	77%	16	16
1					69%		
1	HS/State	Alvoo Normon	3 – 5			20	15
1 2	по/отате	Alyce Norman	3-5		94%	20	8
1				C0(1)		16	8
2	HS/State	Esparto	3 - 5		90%		
1					96%	16	6
2	HS/State	Greengate	3 – 5	C5(3)	83%	20	8
1	HS/State	Plainfield	3 – 5	C0(0)	100%	20	4



# Head Start / Early Head Start



# Director, Yolo County Board of Education & Policy Council Monthly Report

1	HS/State	Prairie	3 – 5		94%	16	14
				C2(0)			
1	HS/State	Woodland Central	3 – 5	C5(2)	93%	16	11
1	HS/State	Montgomery	3 - 5	C11(0)	97%	19	9
1	HS/State	Wolfskill	3-5	C0(0)	66%	16	4

SUB TOTAL	C31(6)	87.46%	263	147
TOTAL	C40(16)	90.00%	351	213



Garth Lewis
Yolo County Superintendent of Schools

1280 Santa Anita Court, Ste. 100 Woodland, CA 95776-6127 www.ycoe.org TEL (530) 668-6700 FAX (530) 668-3848

October 2021

### **Head Start Enrollment**

As of October 4, 2021, we have 70 children enrolled in our Early Head Start program, 170 children enrolled in our Head Start program and 14 children enrolled in our State Preschool program. We are at 72% of enrollment overall. Enrollment staff continues to outreach and recruit for qualified families.

### **T & TA**

We were able to send several of our Managers and Family Support Staff to the Child Plus Conference at the end of September. Staff came back energized and shared out the knowledge they gained with their colleagues; in the areas of leadership, family engagement outcomes and health and nutrition. We were notified by the Office of Head Start that federal monitoring using the CLASS tool will not be required this year. We will proceed with our internal CLASS monitoring to ensure we continue to provide quality interactions in our preschool classrooms.

# **Quality Grants**

We held our orientations for the QRIS program and we had 46 providers sign up for the program. The QRIS program is funded through the California Department of Education and aims to provide coaching, support and technical assistance to state funded preschool programs. We were pleased that we had 9 new providers sign up for the program this year!

We were able to provide CPR and First Aid training, funded by the Yolo County Childcare Local Planning Council to 20 childcare providers from Yolo County. Participants attended a virtual and in person session here at YCOE. The need for this training arose during the Childcare Needs Assessment and input meeting conducted in early 2021.

## **American Recovery Plan**

We have submitted surveys to the California Department of Education and the California Department of Social Services to receive American Recovery Plan funds from the State. Allocated funds can be used for PPE, recruitment and retention of staff, training related to health and safety practices, improving facilities and purchasing equipment in response to the COVID 19 pandemic, as well as mental health supports for children and staff. Once funds have been received, we will evaluate our program needs and allocate funds accordingly.

	HEAD START & QUALITY IMPROVEMENT/PROGRAMA HEAD START									
Resource 5210 & 5	5219/Recurso 5210 & 5219									
CATEGORY/CATE	EGORIA	Current/		Year	to Date					
Revenues/Ingreso	ns'			\$	3,084,556.00					
i tovonuoo/mgrood				Ÿ	0,004,000.00					
Expenditures/Gas	etos:									
	Salaries/Salarios	\$	141,077.81	\$	215,611.50					
	Benefits/Beneficios	\$	52,444.55		83,087.11					
	Supplies/Provisiones	\$	525.53	\$	663.99					
	Parent Activities/Actividades de los padres	\$	-	\$	-					
	Site Supplies/Articulos de oficina para el centro	\$	525.53	\$	663.99					
	Contracted Services/Servicios Contratados	\$	671.75	\$	671.75					
	Operations/Gastos de Operacion	\$	17,408.30	\$	30,010.67					
	Building/Land Improvements	\$	-	\$	-					
	Indirect Costs/Castos Indirectos	\$	35,116.79	\$	35,116.79					
	Cafeteria Fund/transferencia al fondo del café	\$	-	\$	-					
	Total Expenditures/Total de Gastos	\$	247,756.93	\$	365,161.81					

	START & QUALITY IMPROVEMENT/PROGRAMA EA & 5229/Recurso 5212 & 5229	RLY HEA	D START		
CATEGORY/CA	TEGORIA	Curr	ent/	Yea	ar to Date
Revenues/Ingre	sos:			\$	1,184,022.00
Expenditures/G	astos:				
	Salaries/Salarios Benefits/Beneficios Supplies/Provisiones	\$ \$ \$	53,575.63 19,912.00 171.79	\$	,
	Parent Activities/Actividades de los padres	\$	-	\$	-
	Site Supplies/Articulos de oficina para el centro Contracted Services/Servicios Contratados Operations/Gastos de Operacion Building/Land Improvements Indirect Costs/Castos Indirectos	\$ \$ \$	171.79 309.84 5,007.62 16,301.36	\$	857.82 309.84 8,311.60 16,301.36
	Cafeteria Fund/transferencia al fondo del café	\$	29,526.93	\$	29,526.93
	Total Expenditures/Total de Gastos	\$	124,805.17	\$	199,559.36

HEAD START T&	TA/PROGRAMA HEAD START T & TA				
Resource 5208/Re	ecurso 5208				
CATEGORY/CAT	EGORIA	Current/		Year to	Date
Revenues/Ingres	sos:			\$	34,554.00
Expenditures/Ga	istos:				
	Salaries/Salarios	\$	-	\$	-
	Benefits/Beneficios	\$	-	\$	-
	Supplies/Provisiones	\$	-	\$	-
	Parent Activities/Actividades de los padres	\$	-	\$	-
	Site Supplies/Articulos de oficina para el centro	\$	-	\$	-
	Contracted Services/Servicios Contratados	\$	-	\$	-
	Operations/Gastos de Operacion	\$	-	\$	-
	Indirect Costs/Castos Indirectos	\$	-	\$	-
	Total Expenditures/Total de Gastos	\$	-	\$	-

EARLY HEA	D START T&TA/PROGRAMA EARLY HEAD START T &	TA			
Resource 521	8/Recurso 5218				
CATEGORY/	CATEGORIA	Current/		Year	to Date
Revenues/In	gresos:			\$	25,983.00
Expenditures	s/Gastos:				
	Salaries/Salarios	\$	_	\$	-
	Benefits/Beneficios	\$	-	\$	-
	Supplies/Provisiones	\$	-	\$	-
	Parent Activities/Actividades de los padres	\$	-	\$	-
	Site Supplies/Articulos de oficina para el centro	\$	-	\$	-
	Contracted Services/Servicios Contratados	\$	-	\$	-
	Operations/Gastos de Operacion	\$	-	\$	-
	Indirect Costs/Castos Indirectos	\$	-	\$	-
	Total Expenditures/Total de Gastos	\$	-	\$	

Credit	it Cards	Monthly	Calculation of In	n-Kind Contributions			Administrative Percent Calculation	
				Do	llars Expended			
		Expense		•	Year-To-Date	In-Kind Required		
Visa	\$	520.22	Head Start	\$	365,161.81	\$ 91,290.45	Maximum Percent Allowed	15%
Wal-M	Mart \$	-	HS T & TA	\$	-	\$ -		
Nugge	jet/Food 4 Less \$	-	Early HS	\$	199,559.36	\$ 49,889.84	Calculated Percent for the Month	12%
Interst	state Oil \$	58.40	EHS T & TA	\$	-	\$ -		
			Tota	al \$	564,721.17	\$ 141,180.29	Annual Percentage	13%
Total	Credit Cards \$	578.62						
				Am	ount Required:	\$ 141,180.29		
				Act	ual In-Kind:	\$ 191,808.00		
				*Sı	rplus/(Deficit):	\$ 50,627.71		
			If deficit: will be re	eturned to Federal Go	vernment from (	unrestricted dollars		

### Executive Summary 2021/2022 Fiscal Year August 2021

Program	,	Working Budget	Ex	Current penditures	-	ear-To-Date xpenditures	E	ncumbered	Balance	% of Budget Spent	% of Budget Encumbered	Unspent or Not Obligated
Head Start/Quality Improvement	\$	3,084,556	\$	247,757	\$	365,162	\$	1,873,907	\$ 845,487	11.84%	60.75%	27.41%
Early Head Start/Quality Improvement	\$	1,184,022	\$	124,805	\$	199,559	\$	823,782	\$ 160,680	16.85%	69.57%	13.57%
Head Start Supp American Rescue Plan	\$	400,828	\$	909	\$	909	\$	6,291	\$ 393,628	0.23%	1.57%	98.20%
Head Start Non-Competing New	\$	100,825	\$	-	\$	-	\$	-	\$ 100,825	0.00%	0.00%	100.00%
Head Start T&TA	\$	34,554	\$	-	\$	-	\$	12,065	\$ 22,489	0.00%	34.92%	65.08%
Early Head Start T&TA	\$	25,983	\$	-	\$	-	\$	8,225	\$ 17,758	0.00%	31.66%	68.34%
Total Grant	\$	4,830,768	\$	373,471	\$	565,630	\$	2,724,270	\$ 1,540,868	11.71%	56.39%	31.90%

Credit Cards	lonthly xpense
Visa	\$ 520.22
Wal-Mart	\$ -
Nugget/Food 4 Less	\$ -
Interstate Oil	\$ 58.40
Total Credit Card Expense	\$ 578.62

Administrative Percent Calculation	
Maximum allowed Adminitrative Percent:	15%
Calculated Percentage for the Month:	12%
Annual Percentage	13%

Calculation of In-Kind Contributions				
		lars Expended		
	Y	'ear-To-Date	In-l	Kind Required
Head Start & Quality Improvement:	\$	365,161.81	\$	91,290.45
Head Start T & TA:	\$	-	\$	-
Early Head Start & Quality Improvement:	\$	199,559.36	\$	49,889.84
Early Head Start T & TA:	\$	-	\$	-
Total	\$	564,721.17	\$	141,180.29
	Amo	ount Required:	\$	141,180.29
	Actu	ual In-Kind:	\$	191,808.00
	*Su	rplus/(Deficit):	\$	50,627.71
If deficit: will be returned to Federal Government from	unrestri	cted dollars		

### Executive Summary 2021/2022 Fiscal Year August 2021

### Early Head Start & Quality Improvement

Resource 5212 EHS & RS 5229 Quality Budgets				Antural	Ex	pended/Receive	t	
CATEGORY	Budget	Adjustment	Revised Budget	Actual Current	Year-to-date	Encumbered	Balance	%
Revenues All Other Federal	1,184,022	0	1,184,022	0	0	0	1,184,022	100.00%
Prior Year	0	0	0	0	0	0	0	#DIV/0!
COLA	0	0	0	0	0	0	0	IIBIVIO.
Total Revenues	1,184,022	0	1,184,022	0	0	0	1,184,022	100.00%
							0	
Expenditures								
Salaries	684,729	0	684,729	53,576	105,127	509,372	70,231	10.26%
Benefits	261,542	0	261,542	19,912	39,125	195,897	26,520	10.14%
Supplies	22,982	0	22,982	172	858	8,143	13,981	60.84%
Parent Activity Supplies & Food for Parent Meetings	1,921	0	1,921	0	0	0	1,921	100.00%
Site Supplies	21,061	0	21,061	172	858	8,143	12,060	57.26%
Travel & Conference	3,092	0	3,092	13	16	0	3,076	99.48%
Dues & Memberships	776	0	776	0	0	438	339	43.62%
Insurance	3,051	0	3,051	0	0	0	3,051	100.00%
Operations and Housekeeping	50	0	50	0	0	0	50	100.00%
Rentals, Leases, Repairs & Noncapitalized								
Improvements	2,246	0	2,246	0	115	564	1,567	69.75%
Direct Costs for Transfer of Services	76,007	0	76,007	4,915	8,100	0	67,907	89.34%
Professional/Contracted Services & Operating								
Expenditures	14,647	0	14,647	310	310	2,458	11,879	81.10%
Intergovernmental Fees	1,035	0	1,035	80	80	0	955	92.28%
Indirect Costs	113,865	0	113,865	16,301	16,301	0	97,564	85.68%
Equipment	0	0	0	29,527	29,527	106,912	(136,438)	#DIV/0!
Total Expenditures	1,184,022	0	1,184,022	124,805	199,559	823,782	160,680	13.57%

### Executive Summary 2021/2022 Fiscal Year Agosto 2021

# PROGRAMA EARLY HEAD START PRESUPUESTO DEL AÑO FISCAL 2020/2021

Recurso 5212	& 5229	B	Attended	Presupuesto	Antoni		astado/Recibido	Balance	0/
Ingresos:	CATEGORÍA	Presupuesto	Ajustes	Revisado	Actual	Lo que va del año	Sobrecargado	Balance	% %
mgresos.	Todos los otros Federales	1,184,022		0 1,184,022	2 0	0	0	1,184,022	100.00%
		0		(	)			0	#DIV/0!
		0			•	0	_	0	
	Total de Ingresos	1,184,022	1	0 1,184,022	2 0	0	0	1,184,022	100.00%
Gastos:									
	Salarios	684,729		0 684,729	53,576	105,127	509,372	70,231	10.26%
	Beneficios	261,542		261,542	19,912	39,125	195,897	26,520	10.14%
	Provisiones	22,982		0 22,982	172	858	8,143	13,981	60.84%
Artículos para la	as actividades de los padres y comida para				_	_	_		
	las juntas	1,921		0 1,921		0	0	1,921	100.00%
	Artículos de oficina para el centro	21,061		0 21,061		858	8,143	15,902	75.51%
	Viaje y Conferencia	3,092		3,092		16	0	3,076	99.48%
	Cuotas y Membresías	776		776		0	438	339	43.62%
	Seguro	3,051		0 3,05		0	0	3,051	100.00%
	Operations and Housekeeping	50		50	0	0	0	50	100.00%
Rentas, Arrei	ndamientos, Reparaciones y Mejoras	2,246		0 2,246	3 0	115	564	1,567	69.75%
	No-Capitalizadas	2,240		2,240	, ,	110	304	1,367	09.75%
	tos para Transferencias de Servicios	76,007		76,007		8,100	0	67,907	89.34%
Servicios Pr	ofesionales/Contratados y Gastos de	14,647		0 14,647	310	310	2,458	11,879	81.10%
	Cuotas Intergubernamentales	1,035		0 1,035	5 80	80	0	955	92.28%
	Gastos Indirectos	113,865		0 113,865	16,301	16,301	0	97,564	85.68%
	Equipment			0 (	29,527	29,527	106,912	(136,438)	#DIV/0!
				0 (	)				
	Total de Gastos	1,184,022		0 1.184.022	124.805	199.559	823.782	160.680	13.57%

### Executive Summary 2021/2022 Fiscal Year August 2021

### **HEAD START T&TA**

Resource 5	208	Expended/Received							
<b>D</b>	CATEGORY	Budget	Adjustment	Revised Budget	Current	Year-to-date	Encumbered	Balance	% %
Revenues	All Other Federal	34,554	0	34,554	0	0	0	34,554	100.00%
	COLA	0	0	0	0	0	0	0	
	Total Revenues	34,554	0	34,554	0	0	0	34,554	100.00%
Expenditure	es								
•	Salaries	0	0	0	0	0	0	0	0.00%
	Benefits	0	0	0	0	0	0	0	0.00%
	Supplies	1,314	0	1,314	0	0	0	1,314	100.00%
Paren	nt Activity Supplies & Food for Parent								
	Meetings	1,125	0	1,125	0	0	0	1,125	100.00%
	Site Supplies	189	0	189	0	0	0	189	100.00%
	Travel & Conference	22,819	0	22,819	0	0	10,366	12,453	54.57%
	Contracted Services	10,421	0	10,421	0	0	1,699	8,722	83.69%
	Indirect Costs	0	0	0	0	0	0	0	#DIV/0!
	Total Expenditures	34.554	0	34.554	0	0	12.065	22.489	65.08%

### Executive Summary 2021/2022 Fiscal Year Agosto 2021

### PROGRAMA HEAD START T&TA

Recurso 52	08			Presupuesto			stado/Recibido		
	CATEGORÍA	Presupuesto	Ajustes	Revisado	Actual	Lo que va del año	Sobrecargado	Balance	% %
Ingresos:	Todos los otros Federales COLA	34,554 0	0	34,554 0	0	0	0	34,554 0	100.00%
	Total de Ingresos	34,554	0	34,554	0	0	0	34,554	100.00%
Gastos:									
	Salarios	0	0	0	0	0	0	0	0.00%
	Beneficios	0	0	0	0	0	0	0	0.00%
	Provisiones	1,314	0	1,314	0	0	0	1,314	100.00%
Artículos	s para las actividades de los padres y comida para las juntas	1,125	0	1,125	0	0	0	1,125	100.00%
	Artículos de oficina para el centro	189	0	189	0	0	0	189	100.00%
	Viaje y Conferencia	22,819	0	22,819	0	0	10,366	12,453	
	Servicios Contratados	10,421	0	10,421	0	0	1,699	8,722	83.69%
	Gastos Indirectos	0	0	0	0	0	0	0	0.00%
	Total de Gastos	34.554	0	34.554	0	0	12.065	22.489	65.08%

### Executive Summary 2021/2022 Fiscal Year August 2021

# HEAD START & QUALITY IMPROVEMENT 2021/2022 BUDGET

Expended/Received Resource 5210 HS & Quality Improvement RS 5219 CATEGORY Budget Adjustment Revised Budget Year-to-date Encumbered Balance % Current Revenues All Other Federal 3.084.556 0 3,084,556 180 180 0 3.084.376 99.99% Indirect 0.00% 0 0 0 0 0 0 0 COLA 0 0 0.00% **Total Revenues** 3,084,556 3,084,556 180 180 0 3,084,376 99.99% Ω Expenditures: Salaries 1,653,338 0 1,653,338 141,078 215,612 1,333,763 103,964 6.29% 42,489 Benefits 644,673 0 644,673 52,445 83,087 519,097 6.59% Supplies 81,263 81,263 526 664 15,389 65,210 80.25% 100.00% Parent Activity Supplies & Food for Parent Meetings 4.372 4.372 0 n 0 0 4.372 Site Supplies 76,891 0 76,891 526 664 15,389 60,838 79.12% 35,204 0 35,204 132 151 35,053 99.57% Travel & Conference 0 Dues & Memberships 2,863 0 2,863 0 0 1,313 1,551 54.16% 13,568 13,568 100.00% 13,568 Insurance 0 0 0 Operations & Housekeeping 580 580 0 125 455 78.45% Rentals, Leases, Repairs & Noncapitalized Improvements 9.780 0 9.780 0 989 3,576 5.215 53.32% **Direct Costs for Transfer of Services** 257,358 257,358 28,285 229,073 0 17,277 0 89.01% Professional/Contracted Services & Operating Expenditures 84,447 84,447 672 672 644 83,131 98.44% 87.93% 4,847 4,847 512 585 0 Intergovernmental Fees 0 4,262 Equipment 0 0 0 0 #DIV/0! 296,635 35,117 88.16% Indirect Costs 296,635 35,117 0 261,518 0 Improvements 0 0 0 0 #DIV/0! **Total Expenditures** 3,084,556 0 3,084,556 247,757 365,162 1,873,907 845,487 27.41%

### Executive Summary 2021/2022 Fiscal Year Agosto 2021

# PROGRAMA HEAD START PRESUPUESTO 2020/2021

Recurso 5210	Recurso 5210			Presupuesto			astado/Recibido			
Ingresos:	CATEGORÍA	Presupuesto	Ajustes	Revisado	Actual	Lo que va del año	Sobrecargado	Balance	% %	
iligresos.	Todos los otros Federales	3,084,556	0	3,084,556	0	180		3,084,376	99.99%	
		0	0	0	0	0	0	0		
	COLA	0	0	0	0	0		0		
	Total Revenues/Total de Ingresos	3,084,556	0	3,084,556	0	180	0	3,084,376		
Gastos:										
	Salarios	1,653,338	0	1,653,338	141,078	215,612	1,333,763	103,964	6.29%	
	Beneficios	644,673	0	644,673	52,445	83,087	519,097	42,489	6.59%	
	Provisiones	81,263	0	81,263	526	664	15,389	65,210	80.25%	
Artículos para l	as actividades de los padres y comida para				_			4.070	0.000/	
	las juntas	4,372	0	4,372	0	0	0	4,372	0.00%	
	Artículos de oficina para el centro	76,891	0	76,891	526	664	15,389	60,838	79.12%	
	Viaje y Conferencia	35,204	0	35,204	132	151	0	35,053	99.57%	
	Cuotas y Membresías	2,863	0	2,863	0	0	1,313	1,551	54.16%	
	Seguro		0	13,568		0	0	13,568	100.00%	
		580	0	580	0	0	125	455	78.45%	
Rentas, Arre	endamientos, Reparaciones y Mejoras No-Capitalizadas		0	9,780	0 0	989	3,576	5,215	53.32%	
	ctos para Transferencias de Servicios rofesionales/Contratados y Gastos de		0	257,358	17,277	28,285	0	229,073	89.01%	
	Operación	84,447	0	84,447	672	672	644	83,131	98.44%	
	Cuotas Intergubernamentales	4,847	0	4,847	512	585	0	4,262	87.93%	
	Mejoras a los Terrenos	0	0	0	0	0	0	0	#DIV/0!	
	Gastos Indirectos	296,635	0	296,635	35,117	35,117	0	261,518	88.16%	
	transferencia al fondo del café	0	0	0	0	0	0	0	#DIV/0!	
			0	0						
	Total de Gastos	3,084,556	0	3,084,556	247,757	365,162	1,873,907	845,487	27.41%	

### Executive Summary 2021/2022 Fiscal Year August 2021

### EARLY HEAD START T&TA

Resource 5218						Expended/Received			
D	CATEGORY	Budget	Adjustment	Revised Budget	Current	Year-to-date	Encumbered	Balance	% %
Revenues	All Other Federal	25,983	0	25,983	0	0	0	25,983	100.00%
	Total Revenues	25,983	0	25,983	0	0	0	25,983	100.00%
Expenditu									
	Salaries	0	0	0	0	0	0	0	0.00%
	Benefits	0	0	0	0	0	0	0	0.00%
Doro	Supplies ent Activity Supplies & Food for Parent	720	0	720	0	0	0	720	100.00%
rale	Meetings	720	0	720	0	0	0	720	100.00%
	Site Supplies	0	0	0	0	0	0	0	#DIV/0!
	Travel & Conference	19,110	0	19,110	0	0	6,994	12,116	63.40%
	Contracted Services	6,153	0	6,153	0	0	1,231	4,922	80.00%
	Indirect Costs	0	0	0	0	0	0	0	#DIV/0!
	Total Expenditures	25 983	0	25 983	0	0	8 225	17 758	68 34%

### Executive Summary 2021/2022 Fiscal Year Agosto 2021

### PROGRAMA EARLY HEAD START T&TA

Recurso 52	18			Presupuesto		Gastado/Recibido			
	CATEGORÍA	Presupuesto	Ajustes	Revisado	Actual	Lo que va del año	Sobrecargado	Balance	% %
Ingresos:	Todos los otros Federales	25,983	0	25,983	0	0	0	25,983	100.00%
	Total de Ingresos	25,983	0	25,983	0	0	0	25,983	
Gastos:									
	Salarios	0	0	0	0	0	0	0	0.00%
	Beneficios	0	0	0	0	0	0	0	0.00%
	Provisiones	720	0	720	0	0	0	720	100.00%
Artículos	s para las actividades de los padres y comida para las juntas	720	0	720	0	0	0	720	100.00%
	Artículos de oficina para el centro	0	0	0	0	0	0	0	#DIV/0!
	Viaje y Conferencia	19,110	0	19,110	0	0	6,994	12,116	63.40%
	Servicios Contratados	6,153	0	6,153	0	0	1,231	4,922	80.00%
	Gastos Indirectos	0	0	0	0	0	0	0	#DIV/0!
	Total de Gastos	25.983	0	25.983	0	0	8.225	17.758	68.34%

### Executive Summary 2021/2022 Fiscal Year August 2021

### HEAD START SUPP AMERICAN RESCUE PLAN

Resource 5246 Expended/Received CATEGORY Budget Adjustment Revised Budget Current Year-to-date Encumbered Balance % Revenues All Other Federal 400,828 400,828 0 0 400,828 100.00% **Total Revenues** 400,828 0 400,828 0 0 0 400,828 100.00% Expenditures 0.00% Salaries 0 0 0 0 0 0 0.00% Benefits 0 0 0 0 0 0 Supplies 0 0 #DIV/0! Parent Activity Supplies & Food for Parent Meetings 0 0 0 0 0 0 #DIV/0! 0 #DIV/0! Site Supplies 0 0 0 #DIV/0! Travel & Conference 0 0 0 0 0 0 0 Rentals, Leases, Repairs & Noncapitalized 909 (7,200) #DIV/0! Improvements 0 0 909 6,291 154,740 0 154,740 0 0 154,740 100.00% **Contracted Services** 229,624 **Building & Improvements** 229,624 0 0 229,624 100.00% 100.00% 16,464 16,464 Indirect Costs 16,464 0 0 0 0 0 Total Expenditures 400,828 0 400,828 0 909 909 6,291 393,628 98.20%

#### Executive Summary 2021/2022 Fiscal Year August 2021

#### HEAD START NON-COMPETING NEW

Expended/Received Resource 5256 CATEGORY Budget Adjustment Revised Budget Current Year-to-date Encumbered Balance % Revenues All Other Federal 100,825 0 100,825 0 0 100,825 100.00% **Total Revenues** 100,825 0 100,825 0 0 0 100,825 100.00% Expenditures 0.00% Salaries 0 0 0 0 0 0 0 0.00% Benefits 0 0 0 0 0 0 0 42,129 42,129 Supplies 0 0 42,129 100.00% Parent Activity Supplies & Food for Parent Meetings 0 0 0 0 0 0 0 #DIV/0! 42,129 42,129 100.00% Site Supplies 42,129 0 0 0 0 0 #DIV/0! Travel & Conference 0 0 0 0 0 0 Rentals, Leases, Repairs & Noncapitalized Improvements Contracted Services 49,000 0 49,000 0 0 0 49,000 100.00% Indirect Costs 9,696 0 9,696 0 0 0 9,696 100.00% Total Expenditures 0 100,825 0 0 0 100,825 100.00% 100,825

#### HEAD START/EARLY HEAD START CREDIT CARD REPORT

MANAGER			VISA
Gail Nadal			
Travel/Conference Center Supplies	TOTAL	\$ 	-
Genet Telahun	10172	Ť	
Travel/Conference Center Supplies	TOTAL	\$ <b>\$</b>	-
Amee Dowkes			
Travel/Conference Center Supplies		\$	-
	TOTAL	\$	-
Gustavo Melgoza			
Travel/Conference Center Supplies	TOTAL	\$ \$	520.22 <b>520.22</b>
Connie Luna			
Travel/Conference Center Supplies	TOTAL	\$ \$	
Nicole Castrejon			
Travel/Conference Center Supplies		\$ \$	-
	VISA Grand Total	\$	520.22
Nugget/Food4Less InterState Oil		\$ \$	- 58.40
**Credit card statements available	Y EXPENDITURES: e upon request	\$	578.62

#### Programas Head Start/Early Head Start REPORTE DE TARJETAS DE CRÉDITO Año FISCAL 2020/2021

SUPERVISOR			VISA
Gail Nadal			
Viaje/Conferencia Artículos para el centro		\$ \$	-
Genet Telahun		•	
Viaje/Conferencia Artículos para el centro	Total	\$ \$	- - -
Amee Dowkes			
Viaje/Conferencia Artículos para el centro	Total	\$ \$	
Gustavo Melgoza			
Viaje/Conferencia Artículos para oficina	Total	\$ \$	520.22 <b>520.22</b>
Connie Luna			
Viaje/conferencia Articulos para oficina	Total	\$ \$	-
Nicole Castrejon			
Viaje/conferencia Articulos para oficina	Total	\$ \$	
	VISA Grand Total	\$	520.22
NUGGET/FOOD 4 LESS INTERSTATE OIL		\$ \$	- 58.40

Total de Gastos Mensuales: \$ 578.62 \*\*\*
\*\*\*"Estados de ceunta de als tarjetas de credito, estan despinsibles, si son solicitadas."

#### Headstart / Early Head Start

Step 1: Calculate % rent is administrative expense

		% of Total	Plant Servic	es	% of Rent
		Square	Charges	(FN	allocated to
Administrative Square Footage	Total Square Footage	Footage	8000-8999	)	Admin
-	-	#DIV/0!	\$	-	#DIV/0!

Du	al Facility Costs - All Sit	es - July thr	u June			
		% of Total	Plant Service	es		% of Rent
		Square	Charges	(FN	a	allocated to
Administrative Square Footage	Total Square Footage	Footage	8000-8999	)		Admin
360.00	22.125.00	0.013145	\$ 51.15	3.61	\$	672.41

#### Step 2: Calculate maximum administrative expenses allowed for 15%

Federal Share	\$	373,471.31	All Grants
Required 20 percent NFS	\$	93,367.83	Non Federal Share
Total Approved Costs	\$	466,839.14	
15% Aministrative Cost Limitation	\$	70,025.87	
Step 3: Identify total administrative	e exp	enses	
D. 15 . 114 . O t	•	070.44	Des Alexan Calculation in stand 4
Dual Facility Costs	\$	672.41	Per Above Calculation in step 1
School Admin	\$	27,023.83	Staff charged to Administration
General Admin	\$	27,263.44	Indirect
Total	\$	54,959.68	
Crant Evpanditures	¢.	292,526.23	
Grant Expenditures	\$	292,526.23	
Less Capital Outlay	\$	<u> </u>	
= Expenditures subject to indirect	\$	292,526.23	
Currently Charged Admin Costs	\$	54,959.68	
In-Kind Indirect	\$	_	
In - Kind Administrative	\$	_	
Administrative Total	\$	54.959.68	
,		0.,000.00	

Step 4: Calculate actual administrative percentage and verify less or equal to 15%  $\,$ 

Maximum allowed Administrative Percent: 15%

Calculated Percentage to date: 12%

#### Executive Summary 2021/2022 Fiscal Year August 2021

#### HEAD START/EARLY HEAD START

						Location					+	Grand
						Location			Valley	1	-	Gianu
Month	Year	Other	Alyce Norman	Itinerant	Esparto	Lemen	Charter	Lincoln/Plainfield	Oak/Winters	MCC		Total
										•		
July	2021	\$ 15,984.00	\$ -	\$ -	\$ -	\$ -	\$ -	\$ -	\$ -	\$ -	\$	15,984.00
August	2021	\$ 15,984.00	\$ -	\$ -	\$ -	\$ -	\$ -	\$ -	\$ -	\$ -	\$	15,984.00
September	2021	\$ 15,984.00	\$ -	\$ -	\$ -	\$ -	\$ -	\$ -	\$ -	\$ -	\$	15,984.00
October	2021	\$ 15,984.00	\$ -	\$ -	\$ -	\$ -	\$ -	\$ -	\$ -	\$ -	\$	15,984.00
November	2021	\$ 15,984.00	\$ -	\$ -	\$ -	\$ -	\$ -	\$ -	\$ -	\$ -	\$	15,984.00
December	2021	\$ 15,984.00	\$ -	\$ -	\$ -	\$ -	\$ -	\$ -	\$ -	\$ -	\$	15,984.00
January	2022	\$ 15,984.00	\$ -	\$ -	\$ -	\$ -	\$ -	\$ -	\$ -	\$ -	\$	15,984.00
February	2022	\$ 15,984.00	\$ -	\$ -	\$ -	\$ -	\$ -	\$ -	\$ -	\$ -	\$	15,984.00
March	2022	\$ 15,984.00	\$ -	\$ -	\$ -	\$ -	\$ -	\$ -	\$ -	\$ -	\$	15,984.00
April	2022	\$ 15,984.00	\$ -	\$ -	\$ -	\$ -	\$ -	\$ -	\$ -	\$ -	\$	15,984.00
May	2022	\$ 15,984.00	\$ -	\$ -	\$ -	\$ -	\$ -	\$ -	\$ -	\$ -	\$	15,984.00
June	2022	\$ 15,984.00	\$ -	\$ -	\$ -	\$ -	\$ -	\$ -	\$ -	\$ -	\$	15,984.00
		\$ 191,808.00		\$ -	\$ -	\$ -	\$ -	\$ -	\$ -	\$ -	\$	191,808.00

Total Contribution Due based on actual dollars claimed:

		Dollars	
		Expended as of	
		July 31, 2021	In-Kind Required
Head Start & Qu	ality Improvement:	365,161.81	91,290.45
1	Head Start T & TA:	0.00	0.00
Early Head Start & Qu	ality Improvement:	199,559.36	49,889.84
Early I	Head Start T & TA:	0.00	0.00
Total:		564,721.17	141,180.29

Amount Required: 141,180.29 Actual In-Kind: 191,808.00

\*Surplus/(Deficit): 50,627.71

Surplus(Deficit): 50,627.71

If deficit: will be returned to Federal Government from unrestricted dollars

#### **FEDERAL FINANCIAL REPORT**

(Follow form instructions)

1. Federal A	gency and Organ	izational Element	2. Federal Gra	ant or Other Ide	entifying Number Assign	ed by Federal	Agency	F	Page	of
to Which F	Report is Submitte	ed	(To report n	nultiple grants,	use FFR Attachment)				1	
HHS-ADMINIS	STRATION FOR CH	HILDREN & FAMILIES	09CH01057203	3C3						1
3 Recipient	Organization (Na	me and complete address	including Zin code)							pages
	TY OFFICE OF ED	•	including zip code)							
1280 SANTA	ANITA CT STE 100	D, WOODLAND CA 95776612	28							
4a. DUNS N	umber	4b. EIN	5. Recipient A	ccount Numbe	r or Identifying Number	6. R	eport Type	7. Basis	of Accou	nting
193213188		1952746725A1	(To report i	multiple grants,	use FFR Attachment)	p Q	uarterly			
			B3752P1			0.56	emi-Annual			
							nual			
						io Fi		□ Cas	sh 🖸 A	ccrual
8. Proiect/Gr	ant Period						g Period End D		)II 🖼 / (	bordar
,	onth, Day, Year)		To: (Month, Da	av. Year)			Day, Year)	aic		
JULY 1, 2020	, , ,		JUNE 30, 2021	,		JUNE 30, 20	•			
10. Transa	ctions		-			_		Cumul	ative	
(Use lines a	-c for single or n	nultiple grant reporting)					•			
Federal Cas	sh (To report m	ultiple grants, also use F	FR Attachment):							
a. Cash f	Receipts						267,552.50			
b. Cash I	Disbursements						264,133.25			
c. Cash o	on Hand (line a m	inus b)					3,419.25			
(Use lines d	o for single gra	nt reporting)								
Federal Exp	enditures and l	Jnobligated Balance:								
	ederal funds aut						294,400.00			
	al share of expen						264,133.25			
		idated obligations					9,691.74			
	,	m of lines e and f)	, 2020.20	21 Hood Sto	rt COVID-19 Carryo	or Doguest	273,824.99			
Recipient 9		Federal funds (line d minu	is g) 2020-202	Z I Fleau Sta	IL COVID-19 Carryo	rei Nequesi	20,575.01			
	ecipient share re	quirod					lo			
	ent share of expe	•					0			
<del></del>		re to be provided (line i mi	nus i)				0			
Program In		to 20 provided (iiio r riii					1-			
I. Total Fe	ederal program in	come earned					0.00			
m. Progra	ım income expen	ded in accordance with the	e deduction alternative	Э			0.00			
n. Prograi	m income expend	ded in accordance with the	addition alternative				0.00			
o. Unexpe	ended program in	come (line I minus line m					0.00			
	a. Type	b. Rate	c. Period From		d. Base	e. Amount	Charged	f. Federa		
11. Indirect	FIXED	10.64%	JULY 1, 2020	JUNE 30, 202	187,111.89	19,908.70		19,908.70	)	
Expense										
12 Pomorko	· Attach any avn	lanations deemed necessa	any or information road	g. Totals:	187,111.89	19,908.70	th governing lea	19,908.70	)	
		3; Early Head Start COVID-1		uirea by reaera	ar sportsoring agency in	compliance w	ırı göverilirig leç	gisialion.		
		g this report, I certify to		ledge and bel	ief that the report is tri	ie. complete.	and accurate.	and the e	xpenditur	es.
		receipts are for the pur	•	-	•		-		•	
		nal, civil, or administrati				urrai o tilut ui	ry raise, mentic	, ao, or mai	addioni ii	
	<u> </u>	· · ·	• ` `		50011011 1001)	T. T. L				\
		I Title of Authorized Certify				530-668-372	ne (Area code,	number an	ia exterisi	on)
Debra I	Hinely, Direc	ctor, Internal Busin	ess Services							
						d. Email a				
h Signature	of Authorized Cer	rtifying Official					port Submitted	(Month D	lav Voarl	
	bra Hí					08/17/2021	port Gubillitted	(WOTH), D	ay, rear	
						14. Agency	use only:			
						Standa	rd Form 425 - Revi	sed 6/28/201	0	
						OMB A	approval Number: 00 tion Date: 10/31/201	348-0061		

Paperwork Burden Statement

Paperwork Burden Statement
According to the Paperwork Reduction Act, as amended, no persons are required to respond to a collection of information unless it displays a valid OMB Control Number. The valid OMB control number for this information collection is 0348-0061. Public reporting burden for this collection of information is estimated to average 1.5 hours per response, including time for reviewing instructions, searching existing data sources, gathering and maintaining the data needed, and completing and reviewing the collection of information. Send comments regarding the burden estimate or any other aspect of this collection of information, including suggestions for reducing this burden, to the Office of Management and Budget, Paperwork Reduction Project (0348-0061), Washington, DC 20503.

#### **FEDERAL FINANCIAL REPORT**

(Follow form instructions)

1. Federal A	gency and Organi	izational Element	2. Federal Gra	int or Other Ide	entifying Number Assign	ed by Federal	Agency	F	Page	of
to Which F	Report is Submitte	ed	(To report m	nultiple grants,	use FFR Attachment)				1	
HHS-ADMINIS	STRATION FOR CH	HILDREN & FAMILIES	09CH01057203							1
2 Desinient	Organization (No.	ma and assemblate address	including 7in code)							pages
	Organization (Na TY OFFICE OF ED	me and complete address	including Zip code)							
		D, WOODLAND CA 95776612	28							
4a. DUNS N	umber	4b. EIN	5. Recipient A	ccount Numbe	r or Identifying Number	6. R	eport Type	7. Basis	of Accou	nting
193213188		1952746725A1	(To report r	multiple grants	, use FFR Attachment)	pQ	Quarterly			
			B3752P1			o s	emi-Annual			
							nnual			
						D Fi		□ Cas	sh 🖸 A	ccrual
8. Project/Gr	ant Period						g Period End Da		)II 🖼 / (	Jordan
	onth, Day, Year)		To: (Month, Da	av. Year)			Day, Year)	aic		
JULY 1, 2020	, , , , , , , , , , , , , , , , , , , ,		JUNE 30, 2021	,,		JUNE 30, 20	, ,			
10. Transa	ctions		'					Cumul	ative	
(Use lines a	-c for single or n	nultiple grant reporting)					•			
Federal Cas	sh (To report m	ultiple grants, also use F	FR Attachment):							
a. Cash f	•						3,736,847.09			
	Disbursements						3,736,847.09			
c. Cash o	on Hand (line a m	inus b)					0.00			
(Use lines d	o for single gra	nt reporting)								
Federal Exp	enditures and L	Inobligated Balance:								
	ederal funds aut						4,277,666.00			
	al share of expen						3,736,847.09			
		idated obligations					160,345.62			
	,	m of lines e and f)		0004 H	04t 0 D	4	3,897,192.71 380,473.29			
Recipient 9		Federal funds (line d minu	<u> 2020</u>	-2021 Head	Start Carryover Req	uest	300,473.29			
	ecipient share red	nuirod					1,069,416.50			
	ent share of expe	•					974,298.18			
<del></del>		re to be provided (line i mi	inus i)				95,118.32			
Program In		γ	1/							
I. Total Fe	ederal program in	come earned					0.00			
m. Progra	ım income expen	ded in accordance with the	e deduction alternative	9			0.00			
n. Prograi	m income expend	ded in accordance with the	addition alternative				0.00			
o. Unexpe	ended program in	come (line I minus line m					0.00			
	а. Туре	b. Rate	c. Period From	+	d. Base	e. Amount	Charged	f. Federa		
11. Indirect	FIXED	10.64%	JULY 1, 2020	JUNE 30, 202	3,430,307.68	358,267.88		358,267.8	38	
Expense				a Tatala	2 420 207 00	358.267.88		358,267.8	00	
12 Remarks	· Attach any exn	lanations deemed necess	ary or information requ	3	3,430,307.68	,	ith governing lea		00	
		ad Start \$2,765,352.71; Early					ar governing leg	nsiation.		
13. Certifica	tion: By signin	g this report, I certify to	the best of my know	ledge and bel	ief that the report is tr	ue, complete	and accurate,	and the ex	xpenditur	es,
		receipts are for the pur	•	-	•		-		•	
		nal, civil, or administrati					, ,	,		
	<u> </u>	Title of Authorized Certify	• ` `			a Tolonho	ne (Area code, r	numbar an	d outonoi	
		<u> </u>				530-668-372	,	number an	iu exterisii	(וונ
Debra I	linely, Direc	tor, Internal Busin	iess Services			d. Email a				
						debra.hinely				
b Signature	of Authorized Cer	rtifving Official					port Submitted	(Month D	av Year)	
	ebra Hí					08/10/2021	,,,,,,,,,,,,,,,,,,,,,,,,,,,,,,,,,,,,,,,	(, _	,,,	
						14. Agency	use only:			
						Stand	ard Form 425 - Revis	sed 6/28/201	0	
						OMB /	Approval Number: 03 tion Date: 10/31/201	348-0061		

Paperwork Burden Statement

Paperwork Burden Statement
According to the Paperwork Reduction Act, as amended, no persons are required to respond to a collection of information unless it displays a valid OMB Control Number. The valid OMB control number for this information collection is 0348-0061. Public reporting burden for this collection of information is estimated to average 1.5 hours per response, including time for reviewing instructions, searching existing data sources, gathering and maintaining the data needed, and completing and reviewing the collection of information. Send comments regarding the burden estimate or any other aspect of this collection of information, including suggestions for reducing this burden, to the Office of Management and Budget, Paperwork Reduction Project (0348-0061), Washington, DC 20503.

#### Yolo County Office of Education Head Start / Early Head Start Volunteer Rates for Fiscal Year 2021-2022

Position	Hourly	Rate	Benefits Rate)	(Hourly	Total H	lourly Rate
Classroom Aide	\$	15.15	\$	5.12	\$	20.27
Classroom Intern (AA)	\$	18.45	\$	3.99	\$	22.44
Classroom Intern (BA)	\$	19.42	\$	4.20	\$	23.62
Classroom Intern (12 ECE units/ Associate Teacher Permit)	\$	15.52	\$	5.25	\$	20.77
Secretary	\$	15.93	\$	5.39	\$	21.32
Professional (Manager, Coordinator)	\$	27.56	\$	5.96	\$	33.52
Policy Council	\$	15.15	\$	5.12	\$	20.27
LVN/Intern	\$	20.14	\$	6.81	\$	26.95
Specialist (Non-Management level)	\$	23.63	\$	7.99	\$	31.62

NOTE: Any professional donating his/her professional services will use their own professional hourly rate.

STRS MEMBER:	STRS	16.9200% PERS MEMBER:	PERS	22.9100%
	MEDI	1.4500%	FICA	6.2000%
	SUI	0.0500%	MEDI	1.4500%
	W/C	3.2060%	SUI	0.0500%

 SUI
 0.0500%
 MEDI
 1.4500%

 W/C
 3.2060%
 SUI
 0.0500%

 RETIREE FEE
 1.0000%
 W/C
 3.2060%

 21.62600%
 RETIREE FEE
 1.0000%

 33.81600%

#### Yolo County Office of Education Fiscal Policies

**Policy: Administration of Federal Awards** 

#### Definitions:

Yolo County Office of Education (YCOE) may receive financial assistance from a donor/grantor agency through the following types of agreements:

**Grant**: A financial assistance award given to the Organization to carry out its programmatic purpose.

**Contract**: A mutually binding legal agreement where the Organization agrees to provide supplies or services and the funder agrees to pay for them.

**Cooperative Agreement**: A legal agreement where the Organization implements a program with the direct involvement of the funder.

Throughout this manual, Federal assistance received in any of these forms will be referred to as a Federal "award."

#### Preparation and Review of Proposals:

Individual departments are responsible for preparing proposals for projects that the department intends to pursue. However, all proposals shall be reviewed by the Director of Business Services prior to submission to government agencies or other funding sources. Final proposals shall be reviewed and approved in writing by County Board of Education or the Superintendent.

#### Post-Award Procedures:

After an award has been made, the following steps shall be taken:

- 1. Verify the specifications of the grant or contract. The Accounting Department shall review the terms, time periods, award amounts and expected expenditures associated with the award. A Catalog of Federal Domestic Assistance (CFDA) number shall be determined for each award through the California Department of Education (CDE). All reporting requirements under the contract or award shall be summarized.
- 2. Create new general ledger account segments. New accounts shall be established for the receipt and expenditure categories in line with the grant or contract budget.

Revised 08/05/21 1

3. Gather documentation. The Senior Business Services Technician in the County Schools Business Services Department (CSBS) will create a file for each grant or contract. The file contains the proposal, all correspondence regarding the grant or contract, the final signed award document and all reports submitted to the funding sources.

#### Compliance with Laws, Regulations and Provisions of Awards:

The YCOE recognizes that as a recipient of Federal funds, the Organization is responsible for compliance with all applicable laws, regulations, and provisions of contracts and grants. To ensure that the Organization meets this responsibility, the following policies apply with respect to every grant or contract received directly or indirectly from a Federal agency:

- 1. For each Federal award, an employee within the department responsible for administering the award will be designated as "grant manager."
- 2. Each grant manager shall attend a training on grant management prior to beginning his/her role as a grant manager (or as early in their functioning as a grant manager as practical). Thereafter, all grant managers shall attend refresher/update courses on grant management every two years.
- 3. The grant manager shall take the following steps to identify all applicable laws, regulations, and provisions of each grant and contract:
  - a. Read each award and prepare a summary of key compliance requirements and references to specific laws and regulations.
  - b. Review the "OMB Circular A-133 Compliance Supplement" (updated annually) published by the Office of Management and Budget (OMB) for compliance requirements unique to the award and for compliance requirements common to all Federal awards.

### The OMB Circular A-133 can be found on the Office of Management and Budget website at the following link: www.whitehouse.gov/omb/circulars/a133/a133.html

- c. Review the section of the Catalog of Federal Domestic Assistance (CFDA) applicable to the award.
- d. The grants manager will communicate grant requirements to those who will be responsible for carrying them out, or impacted by them.
- 4. The grant manager and/or the Accounting Department shall identify and communicate any special changes in policies and procedures necessitated by Federal awards as a result of the review of each award.

Revised 08/05/21 2

- Yolo County Office of Education shall follow all guidance and timelines for filing federal financial reports according to the Head Start Policy and Regulations. The program instruction for the SF425, SF428, and SF429 reports are found at <a href="https://eclkc.ohs.acf.hhs.gov/policy/pi/acf-pi-hs-17-03">https://eclkc.ohs.acf.hhs.gov/policy/pi/acf-pi-hs-17-03</a> and <a href="https://eclkc.ohs.acf.hhs.gov/policy/pi/acf-pi-hs-17-04">https://eclkc.ohs.acf.hhs.gov/policy/pi/acf-pi-hs-17-03</a>.
- 6. The grant manager shall take all reasonable steps necessary to identify applicable changes in laws, regulations, and provisions of contracts and grants. Steps taken in this regard shall include, but not be limited to, reviewing subsequent grant and contract renewals, reviewing annual revisions to the "OMB Circular A-133 Compliance Supplement," and communications with Federal awarding agency personnel.
- 7. The grant manager shall inform the independent auditors of applicable laws, regulations, and provisions of contracts and grants. The grant manager shall also communicate known instances of noncompliance with laws, regulations, and provisions of contracts and grants to the auditors.

#### Close Out of Federal Awards:

The YCOE shall follow the close out procedures described in OMB Circular A-110 and in the grant agreements as specified by the granting agency.

The YCOE and all subrecipients shall liquidate all obligations incurred under the grant or contract within 90 days of the end of the grant or contract agreement.

The OMB Circular A-110 can be found on the Office of Management and Budget website at the following link: www.whitehouse.gov/omb/circulars/a110/a110.html

Revised 08/05/21 3

#### Notice of Public Meeting

#### YOLO COUNTY CHILD CARE PLANNING COUNCIL

Tuesday, September 21, 2021 9:00 AM-11:00 AM

Join Zoom Meeting:

#### https://ycoe.zoom.us/j/8407491020?pwd=MDBUeEpVa29BTG1Vc05IWHFoWjdpUT09

Dial by your location +1 669 900 6833 US (San Jose) Meeting ID: 840 749 1020

Passcode: 450257

Consistent with the Shelter in Place orders from the Governor and Yolo County, this meeting is compliant with the Governor's Executive Order N-29-20 which allows for a deviation of teleconference rules required by the Brown Act.

In-person attendance is not permitted. Zoom will be used for public comment.

The mission of the Yolo County Child
Care Planning Council is to promote the
professional growth of the child care
workforce and to support the development
of quality child care programs. The
meeting shall be conducted in
conformity with the
Brown Act
Items may be taken out of order.

Item	Title of Item	Who	Description	Time	Notes
1	Call to Order and Introductions/Roll Call	Justine Jimenez	Introduction of Members and/or Guests	5 min	
2	Public Comment	All	Information	5 min	
3	Consent - Approve Agenda	Justine	Action	3 min	
4	Notes, August 3, 2021	Justine	Information	3 min	Notes only from August 2021
5	LPC Website Live Date	Kim, Justine, Fawn/All	Information	3 min	
6	Updates on CA Early Learning and Care Budget	Kari, Justine, Kim/All	Discussion	15 min	
7	LPC 2021/22 Budget	Shannon/Kathleen	Information	5 min	Sharing
8	Equity Workgroup Update	Lynn/Justine	Information	5 min	
9	2021/22 Meeting Schedule	Justine/Kim/Fawn	Discussion/Action	10 min	
10	LPC Vacancies	Kathleen	Discussion	15 min	
11	Member Updates	All	Information	10 min	

If requested, this agenda can be made available in appropriate alternative formats to persons with a disability, as required by Section 202 of the Americans with Disabilities Act of 1990 and the Federal Rules and Regulations adopted in implementation thereof. Persons seeking an alternative format should contact Gail Nadal for further information. In addition, a person with a disability who requires a modification or accommodation, including auxiliary aids or services, in order to participate in a public meeting should telephone or otherwise contact Gail

Nadal as soon as possible and preferably at least 24 hours prior to the meeting.

Shannon McClarin, Coordinator
Yolo County Child Care Planning Council
Yolo County Office of Education
1280 Santa Anita Court, Suite 140; Woodland, CA 95776
(530)668-3773/ (530)668-3840[fax] Shannon.mcclarin@ycoe.org

	(SSS/SSS STO) (SSS/SSS SSTO) INC.	
I declare under penalty of perjury that the foregoing	genda was posted by September 3, 2021 on the bulletin board at the east entrance of the Erwin Meier Administration Cente	er, 625
Court Street, Woodland, CA		

#### **Notice of Public Meeting**

## YOLO COUNTY OFFICE OF EDUCATION HEAD START/EARLY HEAD START/STATE FUNDED PROGRAMS POLICY COUNCIL SPECIAL MEETING AGENDA September 30, 2021 from 4:30 p.m. to 5 p.m. 1280 Santa Anita Court Suite 140 Woodland, CA 95776

Consistent with the Shelter in Place orders from the Governor and Yolo County, this meeting is compliant with the Governor's Executive Order N-29-20, which allows for a deviation of teleconference rules required by the Brown Act. In person, attendance will not be permitted. Please use zoom for public comment.

- 1.0 Call to Order
- 2.0 Introductions/Recognition of Visitors
- 3.0 Consent Agenda:

These items are expected to be routine and non-controversial. They will be acted upon by the Policy Council at one time without discussion unless a Policy Council member or citizen requests that an item(s) be removed for discussion and separate consideration. In that case, the designated item(s) will be considered following approval of the remaining items.

#### **Action**

- 3.1 Approval September 30, 2021 Agenda M1: M2:
- 3.2 Approval June 25, 2021 Minutes
- 3.3 Approval- July 29, 2021 Minutes M1: M2:

#### Action 4.0 Public Comment:

This will be a virtual meeting - please use Zoom for Public Comment

This item is placed on the agenda for providing visitors the opportunity to address the Policy Council on any item(s) of business that does not appear on the formal agenda. You may request recognition by completing the form provided at the door.

Visitors may also request recognition from the chairperson, to address the Policy Council concerning an item on the agenda by completing the form provided at the door.

The Policy Council reserves the right to establish a time limit on these discussions, or to refer them to the next regular meeting for further deliberation.

#### Discussion & Possible Action

#### 5.0 Adjourn to Closed Session:

- 5.1 Employment of New Hires5.2 Employment of Substitutes
- 5.3 Employment of Various Service Providers

#### Possible Action 6.0 Open Session:

6.1 Old Business: None

6.2 New Business: None

#### Information, Discussion

& Possible Action

- 7.0 Financial Reports- Debra Hinely
- 7.1 Monthly Financial Report Claudia
- 7.2 Fiscal Policy: Administration of Federal Funds (Revision)- Claudia
- 7.3 Approval of Federal Financial Report Carryover Head Start (SF425)
- 7.4 Approval of Federal Financial Report COVID Carryover (SF425) M1: M2:
- 7.5 2021-2022 Volunteer Rates-Claudia

#### Information 8.0 Program Operations: Service Area Reports- None

#### Information &

Action

9.0 Confirmation Next Meeting Date

\*Regular Meeting- Friday, October 22, 2021 at 3:30pm

9.1 Meetings will be hybrid with virtual and in person option following Resolution #21-22-13

#### Action 10.0 Motion for Adjournment

M1:

M2:

The meeting shall be conducted in conformity with the Brown Act.

#### Items may be taken out of order.

#### Notice:

If requested, this agenda can be made available in appropriate alternative formats to persons with a disability, as required by Section 202 of the Americans with Disabilities Act of 1990 and the Federal Rules and Regulations adopted in implementation thereof. Persons seeking an alternative format should contact Maria Cardenas (530) 668-3756 for further information. In addition, a person with a disability who requires a modification or accommodation, including auxiliary aids or services, in order to participate in a public meeting should telephone or otherwise contact Vanessa Lopez as soon as possible and preferably at least 24 hours prior to the meeting. (Government Code § 54954.2)

Yolo County Office of Education Head Start/Early Head Start Programs 1280 Santa Anita Court, Suite 140, Woodland, CA 95776 (530) 668-3030 / (530) 668-3840 [fax]





## HEAD START/EARLY HEAD START POLICY COUNCIL MEETING MINUTES June 25, 2021 1280 Santa Anita Court Suite 140 Woodland CA 95776

This meeting was conducted via Zoom and conference call in. A public location was provided at the Yolo County Office of Education for public to attend and comment as needed.

#### **Council Members Present:**

Annalisa Vasquez Rosa Silva Laura Quezada Alysia Damian

#### **YCOE Staff:**

Gail Nadal, ECE Director Genet Telahun, Program Administrator Maria Cardenas, Administrative Secretary Marco Raya, Interpreter Connie Luna-Garcia, Site Coordinator

#### **YCOE Administration:**

Garth Lewis, Superintendent Margie Valenzuela, Executive Director Human Resources Debra Hinely, Internal Business Director

#### **AFSCME Council 57:**

None

#### **Community Members Present:**

**1.0 Call to Order**: 2:05 pm

2.0 Introductions/Recognition of Visitors

#### 3.0 Consent Agenda:

3.1 Approval of June 25, 2021 Agenda M1: Rosa Silva M2: Laura Quezada

3.2 Approval of May 19, 2021 Minutes M1: Laura Quezada M2: Rosa Silva





#### 5.0 Adjourned to Close Session:

- 5.1 Employment of New Hires NONE
- 5.2 Employment of Substitutes -NONE
- 5.3 Employment of Various Service Providers NONE
- 5.4 Non-Reelection of Certificated Probationary Employee- NONE

#### 6.0 Open Session:

6.1 Old Business:

#### 6.2 New Business:

#### 6.2.1 Planning for Next Year: Inservice -Genet Telahun,

Genet went over Pre-Service Calendar which will run August 2, 2021– August 6, 2021. This year some of our Trainings for Staff will be Trauma Informed and Anti Bias Training. Some of the Policy Council Parents wanted to suggest that within the Anti Bias Training they cover Gender neutral language to be used within the classroom specifically clothing colors (pink/blue) and physical traits for Girls/Boys. Genet asked Parents to email her any suggestions she could incorporate into the trainings. Other Trainings will include Observation Assessment School Readiness, Social Emotional Training and CPR.YCOE Orientation will be August 9, 2021. All Center's First day of classes will be August 11, 2021, except Woodland Sites.

#### 6.2.2 YCOE Orientation- Garth Lewis, Superintendent

Garth went over how YCOE is preparing to fully open all Centers in the Fall as Inperson classrooms. YCOE will continue to speak with our Local Health Department and follow all Health Guidelines, provide masks daily and COVID testing as needed. YCOE is in the final phase of Strategic Planning which will affect all programs across the board within YCOE. Gail and Team have been instrumental in helping us increase the number of childcare slots throughout the County we will know more in the Fall if this was funded. In August we will also have a new tenant, California Human Development, here at YCOE in suite 190. They are geared towards adult education assisting adult's to upscaling their skills. Area of focus will be Construction, Welding Logistics, Forklift driving and Truck Driving.

Conversation was opened for any Parent Questions: Parents were concerned if in the Fall Parents can be reminded as to when to keep their children at home if they are sick. Genet confirmed we will be letting parents know Health Guidelines of when children





should be kept at home. Currently children are to be sent home if they are experiencing any COVID symptoms so other children do not get sick as well. Another concern for parents was what will be our policy for parents who are hesitant to vaccinate their children. Gail let parents know we will continue to educate our families in regard to COVID and share any and all resources we have with them.

#### 6.2.3 Recognition of Employee of the Month- Genet

Program has started to recognize Employees of the month; two recognition walls have been set up one at Alyce Norman Center and another at Santa Anita. We are looking forward to showcasing our employees. So far Ana Ceballos, Hafiza Sofizada and Cynthia Roman have been recognized.

#### 7.0 Financial Report: Debra Hinely

**7.1 Monthly Financial Report:** Debra went over the Financial Report for the month of May 2021.

#### 7.2 Carryover Funds to 2021-2022 Fiscal Year

Debra went over the informational document that states we will be carrying over funds into the new Fiscal year 2021-2022. Due to this not being a typical school year due to COVID not all our expenditures were carried out. As of June 17, 2021, we are requesting to carry over \$285, 267.00 unspent in the 2020-2021 Fiscal Year. This number will change by the end of July 2021 because we are in the process of closing out the program for 2020-2021 Fiscal Year.

#### 8.0 Programs Operations: Service Area Reports- Connie Luna Garcia

Connie reported That in May they had Mental Health Support and DRDP Training. Site Coordinators are working on end of school tasks. Also, we donated backpacks to all children before they left for Summer. Children that are set to go to Kindergarten in the Fall if they wanted, we put up balloons and a golden sign with the year for photo-op opportunities. Children enjoyed it very much.

#### 9.0 Confirm Next Meeting Date:

Regular Meeting will be Friday August 27, 2021, at 2 pm

This meeting will be conducted via Zoom and conference call in. A public location was provided at the Yolo County Office of Education for public to attend and comment as needed at the Santa Anita Offices located at 1280 Santa Anita Court Conference Center Woodland CA 95776

**10.0 Motion for Adjournment:** The meeting adjourned at 3:02 pm

M1: Rosa Silva M2: Laura Quezada

**Roll Call:** Members participating were: Annalisa Vasquez, Rosa Silva, Laura Quezada, Alysia Damian.





## HEAD START/EARLY HEAD START POLICY COUNCIL MEETING MINUTES July 29, 2021 1280 Santa Anita Court Suite 140 Woodland CA 95776

This meeting was conducted via Zoom and conference call in. A public location was provided at the Yolo County Office of Education for public to attend and comment as needed.

#### **Council Members Present:**

Annalisa Vasquez Elizabeth Uglade Laura Quezada Mary Bruning

#### **YCOE Staff:**

Gail Nadal, ECE Director Marco Raya, Interpreter Kathleen Glassman, Information Specialist

#### **AFSCME Council 57:**

None

#### **YCOE Administration:**

Margie Valenzuela, Executive Director Human Resources

#### **Community Members Present:**

**1.0 Call to Order**: 1:06 pm

2.0 Introductions/Recognition of Visitors None

#### 3.0 Consent Agenda:

3.1 Approval of July 29, 2021 Agenda

M1: Laura Quezada M2: Elizabeth Uglade

4.0 Public Comment: None





5.1 Employment of New Hires -

M1: Laura Quezada M2: Elizabeth Uglade

5.2 Employment of Substitutes -

M1: Elizabeth Uglade M2: Laura Quezada

5.3 Employment of Various Service Providers - NONE

5.4 Non-Reelection of Certificated Probationary Employee- NONE

#### 6.0 Confirm Next Meeting Date:

Regular Meeting will be Friday August 27, 2021, at 2 pm

This meeting will be conducted via Zoom and conference call in. A public location was provided at the Yolo County Office of Education for public to attend and comment as needed at the Santa Anita Offices located at 1280 Santa Anita Court Conference Center Woodland CA 95776

10.0 Motion for Adjournment: The meeting adjourned at 1:16 pm
M1: Mary Bruning
M2: Elizabeth Uglade

**Roll Call:** Members participating were: Annalisa Vasquez, Elizabeth Uglade, Laura Quezada, Mary Bruning.

#### **Meeting Notes**

#### YOLO COUNTY CHILD CARE PLANNING COUNCIL

#### Tuesday September 21, 2021 9:00 AM-10:00AM

#### This meeting occurred by Zoom/Conference call

Consistent with the Shelter in Place orders from the Governor and Yolo County, this meeting was compliant with the Governor's Executive Order N-29-20 which allows for a deviation of teleconference rules required by the Brown Act. In-person attendance was not permitted.

Zoom was used for public comment

#### **Members in Attendance: Members Not Present:** Justine Jimenez **Ed Lewis** Kim Relph-Smith **Amy Howering** Fawn Montagna Elizabeth Hansen **Kari Roberts** Lynn Arner **Guests: Sue Lomax Gehan Tadros** Tico Zendejas Tanya Kiz Gina Daleiden Jon Bell **Garth Lewis David Moreno** Staff: Shannon McClarin Kathleen Glassman

Item

item	
1. Call to Order and Introductions/Roll Call	
Call to order at 9:02AM	
Gehan Tadros - Program Administrator Children's Hom	ie Society
Jon Bell – Lakeshore	
David Moreno – Assistant Deputy	
Tanya Kiz – YCCA	
Garth Lewis – Yolo County Superintendent of Schools	
2. Public Comment	
None	
3. Consent- Approve Agenda	
Motion	
1) Gina Daleiden	
2) Kari Roberts	
4. Review Notes August 3, 2021	
5. LPC Website Live Date	
Kathleen shared that Ron McClarin has been provided	content and now is putting in appropriate places on
the website and the plan is to present the website at t	he October Meeting. Justine hoping to have website
linked to other agencies in the County.	
6. Updates on CA Early Learning and Care Budget	
1 1 1 1 1 1 1 1 1 1 1 1 1 1 1 1 1 1 1	1

Large transition in Yolo County, Justine mentioned she has noticed people are still confused as to where subsidy can be found, and our providers are reeling from the pandemic and don't know what to expect, so having centralized information for resources is critical. Looking forward to some sort of a hub so they have a place to go when they have a challenge or an issue.

Kari Roberts shared that she still has a lot of questions about AB22, not sure that the people who are putting AB22 into place really understand what it will do to providers. Money was been given to federal budget but childcare providers still have not seen that funding; licensing has been telling providers since July that these payments will be coming out. We realize that our industry is in trouble, and we feel that more today than in August. What does that plan look like moving forward and how can the LPC help to bring the entities together- what do childcare providers want? San Diego County does a great job collaborating between Head Start and private programs. Head Start provides amazing services as well as the training that is done for providers, more services are given to families than we even know. In some counties there are school districts that have a collaboration with private childcare.

The focus needs to be on 0-3. How can we help providers access training and access all services? A network is needed especially in Woodland. West Sacramento has a successful network for providers, although it still does not have funding for resources like materials, supplies, furnishings, etc. A network needs funding and infrastructure, and we asked for that with recovery funding. The LPC website has an opportunity to connect providers to resources but if we cannot get people to access it then it will not be effective. The statement was made that we are at the tip of the iceberg on what is going to happen to providers. AB22 could have devastating consequences for 0-3, and we have already lost a lot of spaces in our county.

Learning Ladder Preschool and Childcare closed in West Sacramento this year, partially in response to the upcoming implementation of Universal TK, as there were no infant/toddler care at this site, it was only for preschool aged children. There needs to be some sort of an influx of funds to keep childcare open and sustainable. Childcare is reeling, as much as we can do for them now we need to do. Discussion of creating a workgroup to research how other counties are successfully supporting providers ensued, and we agreed we should which members are interested in this.

Some of the concerns to address: AB22 allows a ratio of 1 teacher to 24 students and the preschool ratio is 1 teacher to 12 preschoolers, plus preschools are required to shut down when there is a COVID positive case but the school district is not. There needs to be some sort of equitable situation. What are we doing for families with children 0-3? What is the plan? We need to discuss statewide solutions. We don't have a lot of updates on the rollout plan for childcare in the state budget but as much as possible we want to be stewards of what needs to be done to help. Let's look at other models in other counties that are doing this well, how is this working for families and providers alike.

Superintendent Garth Lewis shared that YCOE is interested in working together with private providers and wants to advocate for and support the retention of all childcare slots regardless of the way it manifests. The County Office of Education is slated to receive funding. Understanding the concerns being expressed and understanding the way forward is key. How many providers are we talking about? What are the opportunities to collaborate? YCOE would be interested in writing a portion of the grant to receive more funding. We want to be positioned to receive as many of those slots as possible. We want to do everything we can to support our partners here. It would be very helpful to understand the need. What is the tipping point how can we support going forward? Interested in leveraging the work to support the coordination of this effort.

We discussed a private childcare and Head Start collaboration that's funded in some way, what should a good model look like? We need a roadmap. For some providers it may be about training, staffing, money we need to have a model, explore other models then bring it back to the group. This really is the work as the LPC. The LPC Executive Committee will discuss this. Does Resource and Referral have information on why private providers are closing?

#### 7. LPC 2021/22 Budget

\$25,886.00 for the work we will be doing moving forward it is slightly more than we had last year. April 1, 2022 deadline to expend funds, if we can have plans in place by Jan 1, 2022 and supporting documents at the January LPC meeting we can be sure to spend the money wisely.

#### 8. Equity Workgroup Update

No updates at this time

#### 9. 2021/22 Meeting Schedule

Next meeting is October 5th and we can continue to do what we did last year, forming ad hoc committees as soon as the shutdown occurred. Committees were formed as we became aware of the many challenges for providers who still needed to provide care. In prior years we had always taken a break in December then July and Aug, in other years the LPC met every other month. Do we want to move to a 12-month calendar? Childcare does not close during the summer. Or we could meet during July and August as ad hoc, and then we could require all members to meet and can only miss 2 sessions, the LPC has been more lenient on missing meetings during the pandemic. LPC meeting monthly was helpful and needs to continue meeting monthly. LPC has worked hard to be recognized by the community.

It was noted that the LPC can meet as often as would like but meeting every 12 months may not be able to gather a quorum.

Sue Lomax made motion to meet on a monthly basis for 12 months and that the LPC adjust the attendance policy to reflect that we have 3 approved absences.

2)

#### Motion approved

LPC will meet 12 months a year and at October meeting we will bring back attendance policy for review

#### 10. LPC Vacancies

Currently have 8 vacancies (YCOE has 6 and BOS has 2 one is district 3 for public other for district 1) YCOE currently has 3 applications being filled out for provider, public agency and consumer. Social Services would be a nice appointment for District 3, can that be facilitated through the BOS?

David Moreno is our liaison to the BOS and as such has access to all files for all applications.

If anyone knows of an interested applicant please reach out to Kathleen and Shannon.

#### 11. Member Updates

Justine Jimenez- Yolo County recently awarded the Shared Services Alliance grant and is awaiting budget confirmation. We will be meeting on this over the next couple of weeks. The SSA Pilot will help create better support for childcare providers and support infrastructure with their business as well as marketing. It was very exciting to be able to receive this funding as a collaborative of First 5 Yolo, City of West Sacramento and YCOE. Yolo is 1 of only 7 counties who received this grant.

Sue Lomax- What funding source was used for the providers in Sacramento for janitorial services? Very practical funding for providers. Kari Roberts agreed that this would be very helpful. Funding for foggers that can be used in childcare to disinfect classrooms would also be great.

Jon Bell- Impressed by what is happening and what we are doing in Yolo County. Happy to be of service and support. Been a pleasure to support over the last 15 years. Anything he can do don't hesitate to reach out.

Meeting Adjourned 10:46AM

Motion to adjourn

1)Kari Roberts 2)Kim Relph-Smith



#### YOLO COUNTY BOARD OF EDUCATION REGULAR BOARD MEETING 10/12/2021 - 03:30 PM

Printed: 10/08/2021 01:58 PM

#### 5. 7. 2020-2021 Unaudited Actuals @



#### Description

The 2020-2021 Unaudited Actuals Financial Reports will be completed and submitted to the California Department of Education on or before October 15, 2021. The General Fund Ending Balance for the Yolo County Office of Education is \$11,001,804.07. Following the certification and Form 01 pages 1-2, you will find the components of ending fund balance.

Pre-GASB 84, Fund 76 is considered an "agency fund" used to account separately for amounts collected from employees for federal taxes, state taxes, transfers to credit unions, and other contributions. GASB 84 reclassifies this fund (and fund 95) as custodial funds. Prior to GASB 84, agency funds required the presentation of assets and liabilities only in the statement of fiduciary net position. The Components of Ending Fund Balance screen was not available in the SACS software, and the reporting to CDE was optional. For custodial funds, GASB 84 requires a statement of fiduciary net position reflecting assets, deferred outflows, liabilities, deferred inflows, and fiduciary net position and a statement of changes in fiduciary net position reflecting additions and deductions. The Components of Ending Fund Balance screen now is available in SACS software, and the reporting to CDE is required. \*Fiduciary - trustee \*\*Agency fund - A fund consisting of resources received and held by an LEA as an agent for others.

#### Recommendation

For information.

#### Supporting Documents



2020-2021 UNAUDITED ACTUALS BOARD PACKET

#### **Contact Person**

Debra Hinely, Director, Internal Business Services, will present this item.

# YOLO County Office of Education 2020-2021 Unaudited Actuals

October 12, 2021

Presented by Debra Hinely

## What are Unaudited Financial Reports?

- Year-end financial documents required by the State Superintendent of Public Instruction (SPI)
- Reflects actual revenues and expenditures for the year ending on June 30<sup>th</sup>
- Reserve for Economic Uncertainties has been met

## Unaudited Actuals 2020-2021 Fund 01 – Combined, Restricted & Unrestricted

(amounts are rounded)

- •Revenues \$25,607,045
- Expenditures/Interfund Transfers \$24,975,689
- •Revenues over Expenditures resulted in an increase to the Ending Fund Balance \$631,355

		2020-2021
COMPONETS OF ENDING FUND BALANCE	UN	AUDITED ACTUALS
BEGINNING FUND BALANCE (BFB)	\$	10,370,449
ADJUSTMENT TO BEGINNING BALANCE	\$	_
REVENUES	\$	25,607,045
TOTAL SOURCES	\$	35,977,494
EXPENDITURES	\$	24,975,689
ENDING FUND BALANCE (EFB)	\$	11,001,804
SURPLUS (DEFICIT)	\$	631,355

**Board packet page #** 

# 2020-2021 Summary of All Funds Ending Fund Balances

GENERAL FUND	11,001,804			
YOLO COUNTY CAREER ACADEMY FUND				
SPECIAL ED PASS THRU FUND	300,000			
ADULT EDUCATION FUND	343,956			
CHILD DEVELOPMENT FUND	554,690			
CAFETERIA FUND	72,299			
DEFERRED MAINTENANCE FUND	1,755,038			
RETIREE BENEFIT FUND	889,988			
CAPITAL FACILITIES FUND	952,064			
	332,004			
SELF INSURANCE FUND				
WARRANT PASS THRU FUND	343,739			
TOTAL	16,213,578			
* NOTE: PLANNED PROJECTS AND CARRYOVER FUNDS WILL BE ADDED TO THE 2021-2022 BUDGET AT 1ST INTERIM.				

## **NEXT STEPS**

- The unaudited financial reports will be reviewed by the California Department of Education and James Marta & Company, a certified public accounting firm.
- The 2020-2021 Audit Report will be presented in January 2022

## THANK YOU

Yolo County Office of Education Yolo County

### Unaudited Actuals FINANCIAL REPORTS 2020-21 Unaudited Actuals County Office of Education Certification

57 10579 0000000 Form CA

Printed: 9/28/2021 11:406AM

o the Superintendent of Public Instruction:  020-21 UNAUDITED ACTUAL FINANCIAL REPORT. This rounty Superintendent of Schools pursuant to Education Cod  Signed:  County Superintendent/Designee (Original signature required)	
ounty Superintendent of Schools pursuant to Education Coo Signed: County Superintendent/Designee	de sections 41010 and 1628.
County Superintendent/Designee	Date:
- · · · · · · · · · · · · · · · · · · ·	
or additional information on the unaudited actual reports, ple	ease contact:
or County Office of Education:	
ebra Hinely	
ame	
irector, Internal Business Services	
tle	
30-668-3728	
elephone ebra.hinely@ycoe.org	

Yolo County Office of Education Yolo County

### Unaudited Actuals FINANCIAL REPORTS 2020-21 Unaudited Actuals Summary of Unaudited Actual Data Submission

57 10579 0000000 Form CA

Following is a summary of the critical data elements contained in your unaudited actual data. Since these data may have fiscal implications for your agency, please verify their accuracy before filing your unaudited actual financial reports.

Form	Description	Value
ESMOE	Every Student Succeeds Act (ESSA) Maintenance of Effort (MOE) Determination	MOE Mad
ESIVIOE		MOE Met
	If MOE Not Met, the 2022-23 apportionment may be reduced by the lesser of the following two percentages:	
	MOE Deficiency Percentage - Based on Total Expenditures	
	MOE Deficiency Percentage - Based on Expenditures Per ADA	
GANN	Adjustments to Appropriations Limit Per Government Code Section 7902.1	\$0.00
	If this amount is not zero, it represents an increase to your Appropriations Limit. The Department of	, , , , ,
	Finance must be notified of increases within 45 days of budget adoption.	
	Adjusted Appropriations Limit	\$11,525,042.09
	Appropriations Subject to Limit	\$11,525,042.09
	These amounts represent the board approved Appropriations Limit and Appropriations Subject to	
	Limit pursuant to Government Code Section 7907 and EC 1629.	
ICR	Preliminary Proposed Indirect Cost Rate	10.96%
	Fixed-with-carry-forward indirect cost rate for use in 2022-23, subject to CDE approval.	. 3.00 /

Printed: 9/30/2021 7:39 AM

			2020-21 Unaudited Actuals			2021-22 Budget			
Description		oject odes	Unrestricted (A)	Restricted (B)	Total Fund col. A + B (C)	Unrestricted (D)	Restricted (E)	Total Fund col. D + E (F)	% Diff Column C & F
A. REVENUES									
1) LCFF Sources	8010	-8099	5,414,591.26	5,454,917.00	10,869,508.26	4,466,502.00	6,729,521.00	11,196,023.00	3.0%
2) Federal Revenue	8100	-8299	82,263.10	5,327,405.36	5,409,668.46	0.00	6,649,256.00	6,649,256.00	22.99
3) Other State Revenue	8300	-8599	86,681.99	3,371,589.04	3,458,271.03	42,314.00	3,595,871.00	3,638,185.00	5.29
4) Other Local Revenue	8600	-8799	1,520,676.93	4,348,919.97	5,869,596.90	1,670,407.00	5,918,833.00	7,589,240.00	29.39
5) TOTAL, REVENUES			7,104,213.28	18,502,831.37	25,607,044.65	6,179,223.00	22,893,481.00	29,072,704.00	13.59
B. EXPENDITURES									
1) Certificated Salaries	1000	-1999	1,017,450.99	5,431,839.82	6,449,290.81	1,034,585.00	5,647,494.00	6,682,079.00	3.69
2) Classified Salaries	2000	-2999	3,451,277.93	3,861,441.02	7,312,718.95	3,537,248.00	4,447,332.00	7,984,580.00	9.29
3) Employee Benefits	3000	-3999	1,609,107.04	3,919,480.89	5,528,587.93	1,880,992.00	4,838,752.00	6,719,744.00	21.59
4) Books and Supplies	4000	-4999	424,464.75	987,503.34	1,411,968.09	481,187.00	439,655.00	920,842.00	-34.89
5) Services and Other Operating Expenditures	5000	-5999	729,529.89	2,817,640.15	3,547,170.04	1,410,087.00	5,910,005.00	7,320,092.00	106.49
6) Capital Outlay	6000	-6999	708,761.16	254,596.60	963,357.76	123,016.00	30,000.00	153,016.00	-84.19
7) Other Outgo (excluding Transfers of Indirect Costs)		)-7299 )-7499	3,528.00	0.00	3,528.00	0.00	0.00	0.00	-100.09
8) Other Outgo - Transfers of Indirect Costs	7300	-7399	(1,459,598.59)	1,192,410.40	(267,188.19)	(1,754,019.00)	1,394,332.00	(359,687.00)	34.69
9) TOTAL, EXPENDITURES			6,484,521.17	18,464,912.22	24,949,433.39	6,713,096.00	22,707,570.00	29,420,666.00	17.99
C. EXCESS (DEFICIENCY) OF REVENUES OVER EXPENDITURES BEFORE OTHER FINANCING SOURCES AND USES (A5 - B9)			619,692.11	37,919.15	657,611.26	(533,873.00)	185,911.00	(347,962.00)	-152.9%
D. OTHER FINANCING SOURCES/USES									
Interfund Transfers     a) Transfers In	8900	)-8929	0.00	0.00	0.00	0.00	0.00	0.00	0.09
b) Transfers Out	7600	-7629	26,256.24	0.00	26,256.24	115,386.00	0.00	115,386.00	339.5
Other Sources/Uses    a) Sources	8930	)-8979	0.00	0.00	0.00	0.00	0.00	0.00	0.09
b) Uses		7699	0.00	0.00	0.00	0.00	0.00	0.00	0.0
3) Contributions		-8999	0.00	0.00	0.00	279,264.00	(279,264.00)	0.00	0.0
4) TOTAL, OTHER FINANCING SOURCES/USE			(26,256.24)	0.00	(26,256.24)	163,878.00	(279,264.00)	(115,386.00)	339.5

Page 1

			2020-21 Unaudited Actuals			2021-22 Budget			
Description	Resource Codes	Object Codes	Unrestricted (A)	Restricted (B)	Total Fund col. A + B (C)	Unrestricted (D)	Restricted (E)	Total Fund col. D + E (F)	% Diff Column C & F
E. NET INCREASE (DECREASE) IN FUND BALANCE (C + D4)			593,435.87	37,919.15	631,355.02	(369,995.00)	(93,353.00)	(463,348.00)	-173.4%
F. FUND BALANCE, RESERVES									ļ
Beginning Fund Balance     As of July 1 - Unaudited		9791	8,851,679.61	1,518,769.44	10,370,449.05	9,445,115.48	1,556,688.59	11,001,804.07	6.1%
b) Audit Adjustments		9793	0.00	0.00	0.00	0.00	0.00	0.00	0.0%
c) As of July 1 - Audited (F1a + F1b)			8,851,679.61	1,518,769.44	10,370,449.05	9,445,115.48	1,556,688.59	11,001,804.07	6.1%
d) Other Restatements		9795	0.00	0.00	0.00	0.00	0.00	0.00	0.0%
e) Adjusted Beginning Balance (F1c + F1d)			8,851,679.61	1,518,769.44	10,370,449.05	9,445,115.48	1,556,688.59	11,001,804.07	6.1%
2) Ending Balance, June 30 (E + F1e)			9,445,115.48	1,556,688.59	11,001,804.07	9,075,120.48	1,463,335.59	10,538,456.07	-4.2%
Components of Ending Fund Balance a) Nonspendable									
Revolving Cash		9711	0.00	0.00	0.00	0.00	0.00	0.00	0.0%
Stores		9712	0.00	0.00	0.00	0.00	0.00	0.00	0.0%
Prepaid Items		9713	155,083.20	0.00	155,083.20	0.00	0.00	0.00	-100.0%
All Others		9719	0.00	0.00	0.00	0.00	0.00	0.00	0.0%
b) Restricted		9740	0.00	1,556,690.31	1,556,690.31	0.00	1,463,337.31	1,463,337.31	-6.0%
c) Committed Stabilization Arrangements		9750	0.00	0.00	0.00	0.00	0.00	0.00	0.0%
Other Commitments		9760	0.00	0.00	0.00	0.00	0.00	0.00	0.0%
d) Assigned									ļ
Other Assignments		9780	8,540,532.28	0.00	8,540,532.28	8,188,620.48	0.00	8,188,620.48	-4.1%
e) Unassigned/Unappropriated									ļ
Reserve for Economic Uncertainties		9789	749,500.00	0.00	749,500.00	886,500.00	0.00	886,500.00	18.3%
Unassigned/Unappropriated Amount		9790	0.00	(1.72)	(1.72)	0.00	(1.72)	(1.72)	0.0%

Page 2

#### YOLO COUNTY OFFICE OF EDUCATION

#### COMPONENTS OF ENDING FUND BALANCE 2020-2021 Unaudited Actuals and 2021-2022 Budget

	2020-2021 UNAUDITED ACTUALS	2021-2022 BUDGET
BEGINNING BALANCE	10,370,449.05	11,001,804.07
ADJUSTMENT TO BEGINNING BALANCE	0.00	0.00
REVENUES	25,607,044.65	29,072,704.00
TOTAL SOURCES	35,977,493.70	40,074,508.07
EXPENDITURES	24,949,433.39	29,420,666.00
OTHER SOURCES/USES	(26,256.24)	(115,386.00)
ENDING BALANCE	11,001,804.07	10,538,456.07
SURPLUS/(DEFICIT)	631,355.02	(463,348.00)

#### **DESCRIPTION**

NON-SPENDABLE:		
	455.000.00	
Prepaid Expense	155,083.20	
RESTRICTED:		
Alt Ed Scholarships	600.00	600.00
CA Clean Energy Jobs Act	20,724.35	20,724.35
CalWorks for ROCP & Adult Education	21,247.00	21,247.00
Career Technical Education Incentive Grant	0.00	0.00
Classified Employee Professional Development	14,777.41	14,777.41
Community First 5	(0.28)	(0.28)
Education Workforce English Learning Roadmap	18,373.20	18,373.20
ESSA Title IV 21st Century	0.06	0.06
Expanded Learning Opportunities (ELO) Grant	82,439.24	82,439.24
Expanded Learning Opportunities (ELO) Grant Para Staff	21,512.00	21,512.00
First 5 RTT	(0.40)	(0.40)
Floodplain Institute	(0.03)	(0.03)
Foster Youth	0.00	0.00
George Hinkle Donation	12,000.00	12,000.00
Head Start	(0.22)	(0.22)
Health Ed Framework Project	0.00	0.00
Improv Systems of Academic Support	0.00	0.00
Instructional Material Lottery	91,438.43	91,438.43
Low Performing Students Block Grant	65.58	65.58
MEDI-CAL Billing	277,405.40	277,405.40
MTSS - At Risk Youth	0.00	0.00
MTSS - Washington USD	0.00	0.00
Regionalized Services/Special Education GOAL 5050	0.00	0.00
ROP/CALWORKS Classes	2,760.28	2,760.28
SEAL Sabrato Early Academic Language	26,364.34	26,364.34
Solar Academy	523,194.73	429,841.73
Special Education	442,867.58	442,867.58
Special Education Alternative Dispute	(0.16)	(0.16)
Special Education Infant Program	(0.46)	(0.46)
Special Education Mental Health	(0.36)	(0.36)
Special Education Preschool	(0.52)	(0.52)
Strong Workforce Program	0.00	0.00
Tobacco Use Prevention Education	0.00	0.00
Tobacco Use Prevention Education COE Technical Asst.	0.00	0.00
WS SEEP	0.00	0.00
YCSBA's Excellence in Education	889.96	889.96
Yolo Co. Civic Project	0.00	0.00
Yolo County Detention MOU	31.46	31.46

## YOLO COUNTY OFFICE OF EDUCATION

# COMPONENTS OF ENDING FUND BALANCE 2020-2021 Unaudited Actuals and 2021-2022 Budget

	2020-2021 UNAUDITED ACTUALS	2021-2022 BUDGET
ASSIGNED:		
Alternative Education	399,284.81	399,284.81
Art & Music Block Grant	29,983.81	29,983.81
Budget Development Reserve - MYP	1,596,077.00	1,596,077.00
Comprehensive LT Plan	25,000.00	25,000.00
Diploma Plus Enterprise	141.85	141.85
Distance Learning	11,868.80	11,868.80
Economic Uncertainty (Reserve 3%)	749,500.00	886,500.00
Economic Uncertainty (Additional Reserve)	0.00	591,000.00
Ed Tech	59,171.14	59,171.14
Emp Welfare	312.84	312.84
Energy Efficiency	21,763.59	21,763.59
Facilities and Equipment Reserve	1,459,719.44	794,525.64
Santa Anita Facility Reserves	14,297.65	105,162.65
Fiscal/COE Oversight Reserve	195,000.00	195,000.00
Foster Youth/Homeless	164.08	164.08
Friends of Art	261.00	261.00
Healthy Families Act/ACA	110,000.00	110,000.00
Instructional Materials	73,303.87	73,303.87
Insurance/Risk Management Reserve	330,000.00	330,000.00
LCAP	128,688.71	128,688.71
LCAP Diff. Asst. One-time	526,106.12	526,106.12
LCAP Differentiated Assistance	311,169.08	311,169.08
Leave Accrual	25,000.00	25,000.00
Lottery	236,885.22	236,885.22
MAA	689,261.75	689,261.75
Mandate One time	60,245.50	60,245.50
Mandated Block Grant (type 1203)	168,562.00	168,562.00
OPEB Liability Reserve	130,000.00	130,000.00
Oral Health Assessment	12,435.00	12,435.00
Pension Contributions Reserve	529,567.00	529,567.00
Preschool Fund Raiser	311.94	311.94
Professional Development	27,299.84	27,299.84
School Site Block Grant	1,853.14	1,853.14
Sp Ed Support Activities	1,485.37	1,485.37
Special Ed Scholarship Fund	486.97	486.97
Staff/Professional Development Reserve	88,583.00	120,000.00
Superintendents Priorities	84,364.00	84,364.00
Technology (resource)	93,813.62	227,301.62
Technology Infrastructure Upgrade	0.00	450,000.00
Temporary State Revenues Reserve / LCFF Deferrals	983,488.00	0.00
Testing (CELDT, STAR, CAHSEE)	2,768.29	2,768.29
Vehicle Fleet Reserve	111,635.02	111,635.02
Venture Club	172.83	172.83
TOTAL	11,001,804.07	10,538,456.07

			202	0-21 Unaudited Actu	als		2021-22 Budget	_	
Description Re	source Codes	Object Codes	Unrestricted (A)	Restricted (B)	Total Fund col. A + B (C)	Unrestricted (D)	Restricted (E)	Total Fund col. D + E (F)	% Diff Column C & F
G. ASSETS									
1) Cash									
a) in County Treasury		9110	8,605,945.63	(3,374,859.90)	5,231,085.73				
1) Fair Value Adjustment to Cash in County Trea	asury	9111	0.00	0.00	0.00				
b) in Banks		9120	500.00	0.00	500.00				
c) in Revolving Cash Account		9130	0.00	0.00	0.00				
d) with Fiscal Agent/Trustee		9135	0.00	0.00	0.00				
e) Collections Awaiting Deposit		9140	0.00	0.00	0.00				
2) Investments		9150	0.00	0.00	0.00				
3) Accounts Receivable		9200	982,122.64	9,039,376.64	10,021,499.28				
4) Due from Grantor Government		9290	0.00	0.00	0.00				
5) Due from Other Funds		9310	287,499.35	2,576,862.48	2,864,361.83				
6) Stores		9320	0.00	0.00	0.00				
7) Prepaid Expenditures		9330	155,083.20	0.00	155,083.20				
8) Other Current Assets		9340	0.00	0.00	0.00				
9) TOTAL, ASSETS			10,031,150.82	8,241,379.22	18,272,530.04				
H. DEFERRED OUTFLOWS OF RESOURCES									
1) Deferred Outflows of Resources		9490	0.00	0.00	0.00				
2) TOTAL, DEFERRED OUTFLOWS			0.00	0.00	0.00				
I. LIABILITIES									
1) Accounts Payable		9500	382,558.99	4,176,129.82	4,558,688.81				
2) Due to Grantor Governments		9590	0.00	0.00	0.00				
3) Due to Other Funds		9610	203,476.35	1,538,136.01	1,741,612.36				
4) Current Loans		9640	0.00	0.00	0.00				
5) Unearned Revenue		9650	0.00	970,424.80	970,424.80				
6) TOTAL, LIABILITIES			586,035.34	6,684,690.63	7,270,725.97				
J. DEFERRED INFLOWS OF RESOURCES									
Deferred Inflows of Resources		9690	0.00	0.00	0.00				
2) TOTAL, DEFERRED INFLOWS			0.00	0.00	0.00				
K. FUND EQUITY				3.23					
Ending Fund Balance, June 30 (must agree with line F2) (G9 + H2) - (I6 + J2)			9,445,115.48	1,556,688.59	11,001,804.07				

			2020	1-21 Unaudited Actua	ls		2021-22 Budget		
Description	Resource Codes	Object Codes	Unrestricted (A)	Restricted (B)	Total Fund col. A + B (C)	Unrestricted (D)	Restricted (E)	Total Fund col. D + E (F)	% Diff Column C & F
LCFF SOURCES	Resource Codes	Codes	(A)	(B)	(0)	(b)	(E)	(F)	Car
LCFF SOURCES									
Principal Apportionment State Aid - Current Year		8011	2,859,702.00	0.00	2,859,702.00	2,504,265.00	0.00	2,504,265.00	-12.4%
Education Protection Account State Aid - Curren	nt Year	8012	521,790.00	0.00	521,790.00	3,300.00	0.00	3,300.00	-99.4%
State Aid - Prior Years		8019	15,292.90	0.00	15,292.90	0.00	0.00	0.00	-100.0%
Tax Relief Subventions Homeowners' Exemptions		8021	57,658.62	0.00	57,658.62	59.401.00	0.00	59,401.00	3.0%
Timber Yield Tax		8022	0.00	0.00	0.00	0.00	0.00	0.00	0.0%
Other Subventions/In-Lieu Taxes		8029	4,675.55	0.00	4,675.55	3,000.00	0.00	3,000.00	-35.8%
County & District Taxes								•	
Secured Roll Taxes		8041	7,649,041.02	0.00	7,649,041.02	7,134,265.00	0.00	7,134,265.00	-6.7%
Unsecured Roll Taxes		8042	340,591.33	0.00	340,591.33	319,056.00	0.00	319,056.00	-6.3%
Prior Years' Taxes		8043	12,561.01	0.00	12,561.01	1,766.00	0.00	1,766.00	-85.9%
Supplemental Taxes		8044	124,240.19	0.00	124,240.19	169,500.00	0.00	169,500.00	36.4%
Education Revenue Augmentation Fund (ERAF)		8045	55,488.18	0.00	55,488.18	79,628.00	0.00	79,628.00	43.5%
Community Redevelopment Funds (SB 617/699/1992)		8047	598,469.81	0.00	598,469.81	502,011.00	0.00	502,011.00	-16.1%
Penalties and Interest from Delinquent Taxes		8048	0.00	0.00	0.00	0.00	0.00	0.00	0.0%
Receipt from Co. Board of Sups.		8070	0.00	0.00	0.00	0.00	0.00	0.00	0.0%
Miscellaneous Funds (EC 41604) Royalties and Bonuses		8081	0.00	0.00	0.00	0.00	0.00	0.00	0.0%
Other In-Lieu Taxes		8082	6,767.65	0.00	6,767.65	3,253.00	0.00	3,253.00	-51.9%
Less: Non-LCFF (50%) Adjustment		8089	0.00	0.00	0.00	0.00	0.00	0.00	0.0%
Subtotal, LCFF Sources			12,246,278.26	0.00	12,246,278.26	10,779,445.00	0.00	10,779,445.00	-12.0%
LCFF Transfers			12,240,276.20	0.00	12,240,270.20	10,779,443.00	0.00	10,779,443.00	-12.076
Unrestricted LCFF Transfers - Current Year	0000	8091	348,370.00		348,370.00	(171,700.00)		(171,700.00)	-149.3%
All Other LCFF Transfers -									
Current Year	All Other	8091	(523,370.00)	0.00	(523,370.00)	(3,300.00)	0.00	(3,300.00)	-99.4%
Transfers to Charter Schools in Lieu of Property	Taxes	8096	0.00	0.00	0.00	0.00	0.00	0.00	0.0%
Property Taxes Transfers		8097	(6,656,687.00)	5,454,917.00	(1,201,770.00)	(6,137,943.00)	6,729,521.00	591,578.00	-149.2%
LCFF/Revenue Limit Transfers - Prior Years		8099	0.00	0.00	0.00	0.00	0.00	0.00	0.0%
TOTAL, LCFF SOURCES FEDERAL REVENUE			5,414,591.26	5,454,917.00	10,869,508.26	4,466,502.00	6,729,521.00	11,196,023.00	3.0%
Maintenance and Operations		8110	0.00	0.00	0.00	0.00	0.00	0.00	0.0%
Special Education Entitlement		8181	0.00	0.00	0.00	0.00	0.00	0.00	0.0%
Special Education Discretionary Grants		8182	0.00	88,785.88	88,785.88	0.00	169,206.00	169,206.00	90.6%
Child Nutrition Programs		8220	0.00	0.00	0.00	0.00	0.00	0.00	0.0%
Donated Food Commodities		8221	0.00	0.00	0.00	0.00	0.00	0.00	0.0%
Flood Control Funds		8270	0.00	0.00	0.00	0.00	0.00	0.00	0.0%
Wildlife Reserve Funds		8280	0.00	0.00	0.00	0.00	0.00	0.00	0.0%
FEMA		8281	0.00	0.00	0.00	0.00	0.00	0.00	0.0%
Interagency Contracts Between LEAs		8285	0.00	0.00	0.00	0.00	0.00	0.00	0.0%
Pass-Through Revenues from Federal Sources		8287	0.00	0.00	0.00	0.00	0.00	0.00	0.0%
Title I, Part A, Basic	3010	8290		236,963.98	236,963.98		162,880.00	162,880.00	-31.3%
Title I, Part D, Local Delinquent Programs	3025	8290		81,933.68	81,933.68		107,298.00	107,298.00	31.0%
Title II, Part A, Supporting Effective Instruction	4035	8290		7,995.79	7,995.79		0.00	0.00	-100.0%
Title III, Part A, Immigrant Student	4000	3233		1,555.13	1,000.19		0.00	0.00	100.070
Program	4201	8290		0.00	0.00		0.00	0.00	0.0%

			2020	-21 Unaudited Actua	als	2021-22 Budget			
Description	Resource Codes	Object Codes	Unrestricted (A)	Restricted (B)	Total Fund col. A + B (C)	Unrestricted (D)	Restricted (E)	Total Fund col. D + E (F)	% Diff Column C & F
Title III, Part A, English Learner									
Program	4203	8290		13,369.00	13,369.00		0.00	0.00	-100.0%
Public Charter Schools Grant									
Program (PCSGP)	4610	8290		0.00	0.00		0.00	0.00	0.0%
Other NCLB / Every Student Succeeds Act	3020, 3040, 3041, 3045, 3060, 3061, 3110, 3150, 3155, 3177, 3180, 3181, 3182, 3183, 3185, 4037, 4050, 4123, 4124, 4126, 4127, 4128, 4204, 5510, 5630	8290		176,582.40	176,582.40		106,600.00	106,600.00	-39.6%
Career and Technical									
Education	3500-3599	8290		0.00	0.00		0.00	0.00	0.0%
All Other Federal Revenue	All Other	8290	82,263.10	4,721,774.63	4,804,037.73	0.00	6,103,272.00	6,103,272.00	27.0%
TOTAL, FEDERAL REVENUE			82,263.10	5,327,405.36	5,409,668.46	0.00	6,649,256.00	6,649,256.00	22.9%
OTHER STATE REVENUE									
Other State Apportionments									
ROC/P Entitlement Prior Years	6360	8319		0.00	0.00		0.00	0.00	0.0%
Special Education Master Plan Current Year	6500	8311		623,856.99	623,856.99		1,015,402.00	1,015,402.00	62.8%
Prior Years	6500	8319		0.00	0.00		0.00	0.00	0.0%
All Other State Apportionments - Current Year	All Other	8311	0.00	657,893.00	657,893.00	0.00	617,699.00	617,699.00	-6.1%
All Other State Apportionments - Prior Years	All Other	8319	0.00	78,059.00	78,059.00	0.00	0.00	0.00	-100.0%
Child Nutrition Programs		8520	0.00	0.00	0.00	0.00	0.00	0.00	0.0%
Mandated Costs Reimbursements		8550	42,457.00	0.00	42,457.00	0.00	0.00	0.00	-100.0%
Lottery - Unrestricted and Instructional Materia	ls	8560	32,692.99	10,657.96	43,350.95	33,239.00	11,731.00	44,970.00	3.7%
Tax Relief Subventions Restricted Levies - Other									
Homeowners' Exemptions		8575	0.00	0.00	0.00	0.00	0.00	0.00	0.0%
Other Subventions/In-Lieu Taxes		8576	0.00	0.00	0.00	0.00	0.00	0.00	0.0%
Pass-Through Revenues from State Sources		8587	0.00	0.00	0.00	0.00	0.00	0.00	0.0%
After School Education and Safety (ASES)	6010	8590		0.00	0.00		0.00	0.00	0.0%
Charter School Facility Grant	6030	8590		0.00	0.00		0.00	0.00	0.0%
	6650, 6680, 6685,								
Drug/Alcohol/Tobacco Funds	6690, 6695	8590		259,037.12	259,037.12		182,999.00	182,999.00	-29.4%
California Clean Energy Jobs Act	6230	8590		0.00	0.00		0.00	0.00	0.0%
Career Technical Education Incentive Grant Program	6387	8590		266,181.19	266,181.19		101,085.00	101,085.00	-62.0%
American Indian Early Childhood Education	7210	8590		0.00	0.00		0.00	0.00	0.0%
Specialized Secondary	7370	8590		0.00	0.00		0.00	0.00	0.0%
Quality Education Investment Act	7400	8590		0.00	0.00		0.00	0.00	0.0%
All Other State Revenue	All Other	8590	11,532.00	1,475,903.78	1,487,435.78	9,075.00	1,666,955.00	1,676,030.00	12.7%
TOTAL, OTHER STATE REVENUE			86,681.99	3,371,589.04	3,458,271.03	42,314.00	3,595,871.00	3,638,185.00	5.2%

				2021-22 Budget		
Unrestricted (A)	Restricted (B)	Total Fund col. A + B (C)	Unrestricted (D)	Restricted (E)	Total Fund col. D + E (F)	% Diff Column C & F
(A)	(B)	(0)	(6)	(E)	(F)	Car
0.00	0.00	0.00	0.00	0.00	0.00	0.0%
0.00	0.00	0.00	0.00	0.00	0.00	0.0%
0.00	0.00	0.00	0.00	0.00	0.00	0.0%
0.00	0.00	0.00	0.00	0.00	0.00	0.0%
0.00	0.00	0.00	0.00	0.00	0.00	0.0%
0.00	0.00	0.00	0.00	0.00	0.00	0.0%
0.00	0.00	0.00	0.00	0.00	0.00	0.0%
0.00	0.00	0.00	0.00	0.00	0.00	0.0%
	2.7-					
0.00	0.00	0.00	0.00	0.00	0.00	0.0%
0.00	0.00	0.00	0.00	0.00	0.00	0.0%
0.00	0.00	0.00	0.00	0.00	0.00	0.0%
20,299.50	0.00	20,299.50	150,369.00	0.00	150,369.00	640.8%
199,632.86	0.00	199,632.86	65,000.00	0.00	65,000.00	-67.4%
100,002.00	0.00	100,002.00	00,000.00	0.00	00,000.00	07.470
0.00	0.00	0.00	0.00	0.00	0.00	0.0%
0.00	0.00	0.00	0.00	0.00	0.00	0.0%
0.00	0.00	0.00	0.00	0.00	0.00	0.0%
0.00	0.00	0.00	0.00	0.00	0.00	0.0%
0.00	397,612.93	397,612.93	0.00	840,014.00	840,014.00	111.3%
0.00	0.00	0.00	0.00	0.00	0.00	0.0%
916,950.00	0.00	916,950.00	1,204,649.00	0.00	1,204,649.00	31.4%
0.00	0.00	0.00	0.00	0.00	0.00	0.0%
0.00	0.00	0.00	0.00	0.00	0.00	0.0%
383,794.57	446,488.00	830,282.57	250,389.00	110,265.00	360,654.00	-56.6%
0.00	3 504 819 04	3 504 819 04	0.00	4 968 554 00	4 968 554 00	41.8%
3 0.00	0.00	0.00	0.00	0.00	0.00	0.0%
	0.00	0.00		0.00	0.00	0.09/
	0.00	0.00		0.00	0.00	0.0%
	0.00	0.00		0.00	0.00	0.0%
	0.00	0.00		0.00	0.00	0.0%
	0.00	0.00		0.00	0.00	0.0%
	0.00	0.00		0.00	0.00	0.070
0.00	0.00	0.00	0.00	0.00	0.00	0.0%
0.00	0.00	0.00	0.00	0.00	0.00	0.0%
0.00	0.00	0.00	0.00	0.00	0.00	0.0%
0.00	0.00	0.00	0.00	0.00	0.00	0.0%
1,520,676.93	4,348,919.97	5,869,596.90	1,670,407.00	5,918,833.00	7,589,240.00	29.3%
	0.00 0.00 0.00	0.00 0.00 0.00 0.00 0.00 0.00 1,520,676.93 4,348,919.97	0.00         0.00         0.00           0.00         0.00         0.00           0.00         0.00         0.00           1,520,676.93         4,348,919.97         5,869,596.90	0.00         0.00         0.00         0.00           0.00         0.00         0.00         0.00           0.00         0.00         0.00         0.00           1,520,676.93         4,348,919.97         5,869,596.90         1,670,407.00	0.00         0.00         0.00         0.00         0.00           0.00         0.00         0.00         0.00         0.00           0.00         0.00         0.00         0.00         0.00           1,520,676.93         4,348,919.97         5,869,596.90         1,670,407.00         5,918,833.00	0.00         0.00         0.00         0.00         0.00         0.00           0.00         0.00         0.00         0.00         0.00         0.00           0.00         0.00         0.00         0.00         0.00         0.00           1,520,676.93         4,348,919.97         5,869,596.90         1,670,407.00         5,918,833.00         7,589,240.00

		2020	)-21 Unaudited Actua	ls		2021-22 Budget		
Description Resource C	Object codes Codes	Unrestricted (A)	Restricted (B)	Total Fund col. A + B (C)	Unrestricted (D)	Restricted (E)	Total Fund col. D + E (F)	% Diff Column C & F
CERTIFICATED SALARIES								
Certificated Teachers' Salaries	1100	433,996.82	3,190,146.34	3,624,143.16	395,475.00	3,439,883.00	3,835,358.00	5.8%
Certificated Pupil Support Salaries	1200	0.00	891,312.63	891,312.63	200.00	822,371.00	822,571.00	-7.7%
Certificated Supervisors' and Administrators' Salaries	1300	569,530.38	1,238,149.76	1,807,680.14	638,910.00	1,280,644.00	1,919,554.00	6.29
Other Certificated Salaries	1900	13,923.79	112,231.09	126,154.88	0.00	104,596.00	104,596.00	-17.19
TOTAL, CERTIFICATED SALARIES		1,017,450.99	5,431,839.82	6,449,290.81	1,034,585.00	5,647,494.00	6,682,079.00	3.6%
CLASSIFIED SALARIES								
Classified Instructional Salaries	2100	5,778.72	2,093,928.49	2,099,707.21	21,465.00	2,488,409.00	2,509,874.00	19.5%
Classified Support Salaries	2200	338,829.63	924,659.67	1,263,489.30	405,100.00	1,025,120.00	1,430,220.00	13.29
Classified Supervisors' and Administrators' Salaries	2300	1,172,820.17	380,932.78	1,553,752.95	1,225,977.00	423,676.00	1,649,653.00	6.2%
Clerical, Technical and Office Salaries	2400	1,933,849.41	359,293.73	2,293,143.14	1,884,706.00	415,139.00	2,299,845.00	0.3%
Other Classified Salaries	2900	0.00	102,626.35	102,626.35	0.00	94,988.00	94,988.00	-7.4%
TOTAL, CLASSIFIED SALARIES		3,451,277.93	3,861,441.02	7,312,718.95	3,537,248.00	4,447,332.00	7,984,580.00	9.2%
EMPLOYEE BENEFITS								
STRS	3101-3102	162,875.78	1,388,715.35	1,551,591.13	193,174.00	1,251,763.00	1,444,937.00	-6.9%
PERS	3201-3202	672,892.51	814,321.01	1,487,213.52	773,137.00	1,299,012.00	2,072,149.00	39.39
OASDI/Medicare/Alternative	3301-3302	264,133.48	382,095.37	646,228.85	275,938.00	446,715.00	722,653.00	11.89
Health and Welfare Benefits	3401-3402	338,151.63	930,879.52	1,269,031.15	465,903.00	1,462,775.00	1,928,678.00	52.0%
Unemployment Insurance	3501-3502	2,497.72	5,699.90	8,197.62	2,293.00	5,038.00	7,331.00	-10.6%
Workers' Compensation	3601-3602	155,956.52	321,002.29	476,958.81	125,552.00	277,614.00	403,166.00	-15.5%
OPEB, Allocated	3701-3702	12,599.40	76,767.45	89,366.85	44,995.00	95,835.00	140,830.00	57.69
OPEB, Active Employees	3751-3752	0.00	0.00	0.00	0.00	0.00	0.00	0.09
Other Employee Benefits	3901-3902	0.00	0.00	0.00	0.00	0.00	0.00	0.09
TOTAL, EMPLOYEE BENEFITS	0301 0302	1,609,107.04	3,919,480.89	5,528,587.93	1,880,992.00	4,838,752.00	6,719,744.00	21.59
BOOKS AND SUPPLIES		1,000,101.04	0,010,400.00	0,020,007.00	1,000,002.00	4,000,702.00	0,710,744.00	21.07
200.107.11.2 00.1. 2.120								
Approved Textbooks and Core Curricula Materials	4100	0.00	0.00	0.00	0.00	0.00	0.00	0.0%
Books and Other Reference Materials	4200	0.00	23,244.05	23,244.05	266.00	0.00	266.00	-98.9%
Materials and Supplies	4300	302,006.37	454,666.27	756,672.64	342,482.00	330,705.00	673,187.00	-11.09
Noncapitalized Equipment	4400	122,458.38	509,422.30	631,880.68	138,439.00	68,597.00	207,036.00	-67.29
Food	4700	0.00	170.72	170.72	0.00	40,353.00	40,353.00	23536.9%
TOTAL, BOOKS AND SUPPLIES		424,464.75	987,503.34	1,411,968.09	481,187.00	439,655.00	920,842.00	-34.89
SERVICES AND OTHER OPERATING EXPENDITURES								
Subagreements for Services	5100	122,812.50	429,522.00	552,334.50	122,813.00	1,030,323.00	1,153,136.00	108.8%
Travel and Conferences	5200	30,404.26	71,511.98	101,916.24	130,065.00	225,616.00	355,681.00	249.0%
Dues and Memberships	5300	55,827.91	7,641.50	63,469.41	52,844.00	9,186.00	62,030.00	-2.3%
Insurance	5400 - 5450	99,394.76	12,202.00	111,596.76	120,718.00	16,619.00	137,337.00	23.1%
Operations and Housekeeping Services	5500	275,523.34	981.84	276,505.18	341,808.00	3,173.00	344,981.00	24.8%
Rentals, Leases, Repairs, and Noncapitalized Improvements	5600	221,341.99	16,189.92	237,531.91	320,821.00	18,826.00	339,647.00	43.0%
Transfers of Direct Costs	5710	(894,400.84)	894,400.84	0.00	(1,152,895.00)	1,152,895.00	0.00	0.0%
Transfers of Direct Costs - Interfund	5750	(123,045.05)	0.00	(123,045.05)	(153,860.00)	0.00	(153,860.00)	25.0%
Professional/Consulting Services and Operating Expenditures	5800	797,026.07	1,350,455.17	2,147,481.24	1,487,225.00	3,413,392.00	4,900,617.00	128.29
Communications	5900	144,644.95	34,734.90	179,379.85	140,548.00	39,975.00	180,523.00	0.69
TOTAL, SERVICES AND OTHER								
OPERATING EXPENDITURES		729,529.89	2,817,640.15	3,547,170.04	1,410,087.00	5,910,005.00	7,320,092.00	106.4

		-	2020	-21 Unaudited Actua	ıls		2021-22 Budget		
Description	Resource Codes	Object Codes	Unrestricted (A)	Restricted (B)	Total Fund col. A + B (C)	Unrestricted (D)	Restricted (E)	Total Fund col. D + E (F)	% Diff Column C & F
CAPITAL OUTLAY									
Land		6100	0.00	0.00	0.00	0.00	0.00	0.00	0.0%
Land Improvements		6170	0.00	6,136.35	6,136.35	0.00	0.00	0.00	-100.0%
Buildings and Improvements of Buildings		6200	708,761.16	94,253.05	803,014.21	56,916.00	0.00	56,916.00	-92.9%
Books and Media for New School Libraries or Major Expansion of School Libraries		6300	0.00	0.00	0.00	0.00	0.00	0.00	0.0%
Equipment		6400	0.00	154,207.20	154,207.20	66,100.00	30,000.00	96,100.00	-37.79
Equipment Replacement		6500	0.00	0.00	0.00	0.00	0.00	0.00	0.0%
Lease Assets		6600	0.00	0.00	0.00	0.00	0.00	0.00	0.0%
TOTAL, CAPITAL OUTLAY			708,761.16	254,596.60	963,357.76	123,016.00	30,000.00	153,016.00	-84.1%
OTHER OUTGO (excluding Transfers of Indi	rect Costs)								
Tuition Tuition for Instruction Under Interdistrict Attendance Agreements		7110	0.00	0.00	0.00	0.00	0.00	0.00	0.0%
ŭ								0.00	
State Special Schools		7130	0.00	0.00	0.00	0.00	0.00	0.00	0.0%
Tuition, Excess Costs, and/or Deficit Payment Payments to Districts or Charter Schools	ts	7141	0.00	0.00	0.00	0.00	0.00	0.00	0.0%
Payments to County Offices		7142	0.00	0.00	0.00	0.00	0.00	0.00	0.09
Payments to JPAs		7143	0.00	0.00	0.00	0.00	0.00	0.00	0.09
Transfers of Pass-Through Revenues To Districts or Charter Schools		7211	0.00	0.00	0.00	0.00	0.00	0.00	0.0%
To County Offices		7212	0.00	0.00	0.00	0.00	0.00	0.00	0.0%
To JPAs		7213	0.00	0.00	0.00	0.00	0.00	0.00	0.0%
Special Education SELPA Transfers of Appor To Districts or Charter Schools	tionments 6500	7221		0.00	0.00		0.00	0.00	0.0%
To County Offices	6500	7222		0.00	0.00		0.00	0.00	0.0%
To JPAs	6500	7223		0.00	0.00		0.00	0.00	0.0%
ROC/P Transfers of Apportionments To Districts or Charter Schools	6360	7221		0.00	0.00		0.00	0.00	0.0%
To County Offices	6360	7222		0.00	0.00		0.00	0.00	0.0%
To JPAs	6360	7223		0.00	0.00		0.00	0.00	0.0%
Other Transfers of Apportionments	All Other	7221-7223	0.00	0.00	0.00	0.00	0.00	0.00	0.0%
All Other Transfers		7281-7283	0.00	0.00	0.00	0.00	0.00	0.00	0.0%
All Other Transfers Out to All Others		7299	3,528.00	0.00	3,528.00	0.00	0.00	0.00	-100.0%
Debt Service Debt Service - Interest		7438	0.00	0.00	0.00	0.00	0.00	0.00	0.0%
Other Debt Service - Principal		7439	0.00	0.00	0.00	0.00	0.00	0.00	0.0%
TOTAL, OTHER OUTGO (excluding Transfers	of Indirect Costs)		3,528.00	0.00	3,528.00	0.00	0.00	0.00	-100.09
OTHER OUTGO - TRANSFERS OF INDIRECT	·		2,322.00	3.00	2,223.00	1.00	2.00	0.00	
Transfers of Indirect Costs		7310	(1,192,410.40)	1,192,410.40	0.00	(1,394,332.00)	1,394,332.00	0.00	0.0%
Transfers of Indirect Costs - Interfund		7350	(267,188.19)	0.00	(267,188.19)	(359,687.00)	0.00	(359,687.00)	34.6%
TOTAL, OTHER OUTGO - TRANSFERS OF I	NDIRECT COSTS		(1,459,598.59)	1,192,410.40	(267,188.19)	(1,754,019.00)	1,394,332.00	(359,687.00)	34.6%
TOTAL, EXPENDITURES			6,484,521.17	18,464,912.22	24,949,433.39	6,713,096.00	22,707,570.00	29,420,666.00	17.9%

			2020	-21 Unaudited Actu	als		2021-22 Budget		
Description	Resource Codes	Object Codes	Unrestricted (A)	Restricted (B)	Total Fund col. A + B (C)	Unrestricted (D)	Restricted (E)	Total Fund col. D + E (F)	% Diff Column C & F
INTERFUND TRANSFERS			, ,	, ,	, ,	, ,	,	, ,	
INTERFUND TRANSFERS IN									
From: Special Reserve Fund		8912	0.00	0.00	0.00	0.00	0.00	0.00	0.0%
Other Authorized Interfund Transfers In		8919	0.00	0.00	0.00	0.00	0.00	0.00	0.0%
(a) TOTAL, INTERFUND TRANSFERS IN			0.00	0.00	0.00	0.00	0.00	0.00	0.0%
INTERFUND TRANSFERS OUT									
To: Child Development Fund		7611	0.00	0.00	0.00	0.00	0.00	0.00	0.0%
To: Special Reserve Fund		7612	26,256.24	0.00	26,256.24	0.00	0.00	0.00	-100.0%
To: State School Building Fund/ County School Facilities Fund		7613	0.00	0.00	0.00	0.00	0.00	0.00	0.0%
To: Cafeteria Fund		7616	0.00	0.00	0.00	0.00	0.00	0.00	0.0%
Other Authorized Interfund Transfers Out		7619	0.00	0.00	0.00	115,386.00	0.00	115,386.00	New
(b) TOTAL, INTERFUND TRANSFERS OUT			26,256.24	0.00	26,256.24	115,386.00	0.00	115,386.00	339.5%
OTHER SOURCES/USES									
SOURCES									
State Apportionments Emergency Apportionments		8931	0.00	0.00	0.00	0.00	0.00	0.00	0.0%
Proceeds									
Proceeds from Disposal of Capital Assets		8953	0.00	0.00	0.00	0.00	0.00	0.00	0.0%
Other Sources County School Bldg Aid		8961	0.00	0.00	0.00	0.00	0.00	0.00	0.0%
Transfers from Funds of Lapsed/Reorganized LEAs		8965	0.00	0.00	0.00	0.00	0.00	0.00	0.0%
Long-Term Debt Proceeds									
Proceeds from Certificates of Participation		8971	0.00	0.00	0.00	0.00	0.00	0.00	0.0%
Proceeds from Leases		8972	0.00	0.00	0.00	0.00	0.00	0.00	0.0%
Proceeds from Lease Revenue Bonds		8973	0.00	0.00	0.00	0.00	0.00	0.00	0.0%
All Other Financing Sources		8979	0.00	0.00	0.00	0.00	0.00	0.00	0.0%
(c) TOTAL, SOURCES			0.00	0.00	0.00	0.00	0.00	0.00	0.0%
USES									
Transfers of Funds from Lapsed/Reorganized LEAs		7651	0.00	0.00	0.00	0.00	0.00	0.00	0.0%
All Other Financing Uses		7699	0.00	0.00	0.00	0.00	0.00	0.00	0.0%
(d) TOTAL, USES			0.00	0.00	0.00	0.00	0.00	0.00	0.0%
CONTRIBUTIONS									
Contributions from Unrestricted Revenues		8980	0.00	0.00	0.00	0.00	0.00	0.00	0.0%
Contributions from Restricted Revenues		8990	0.00	0.00	0.00	279,264.00	(279,264.00)	0.00	0.0%
(e) TOTAL, CONTRIBUTIONS			0.00	0.00	0.00	279,264.00	(279,264.00)	0.00	0.0%
TOTAL, OTHER FINANCING SOURCES/USES (a - b + c - d + e)			(26,256.24)	0.00	(26,256.24)	163,878.00	(279,264.00)	(115,386.00)	339.5%

Page 9

			2020	)-21 Unaudited Actu	als		2021-22 Budget		
Description	Function Codes	Object Codes	Unrestricted (A)	Restricted (B)	Total Fund col. A + B (C)	Unrestricted (D)	Restricted (E)	Total Fund col. D + E (F)	% Diff Column C & F
A. REVENUES									
1) LCFF Sources		8010-8099	5,414,591.26	5,454,917.00	10,869,508.26	4,466,502.00	6,729,521.00	11,196,023.00	3.0%
2) Federal Revenue		8100-8299	82,263.10	5,327,405.36	5,409,668.46	0.00	6,649,256.00	6,649,256.00	22.9%
3) Other State Revenue		8300-8599	86,681.99	3,371,589.04	3,458,271.03	42,314.00	3,595,871.00	3,638,185.00	5.2%
4) Other Local Revenue		8600-8799	1,520,676.93	4,348,919.97	5,869,596.90	1,670,407.00	5,918,833.00	7,589,240.00	29.3%
5) TOTAL, REVENUES			7,104,213.28	18,502,831.37	25,607,044.65	6,179,223.00	22,893,481.00	29,072,704.00	13.5%
B. EXPENDITURES (Objects 1000-7999)									
1) Instruction	1000-1999		609,476.48	8,916,124.23	9,525,600.71	701,716.00	11,525,815.00	12,227,531.00	28.4%
2) Instruction - Related Services	2000-2999		1,142,836.42	3,809,814.34	4,952,650.76	1,571,822.00	4,158,371.00	5,730,193.00	15.7%
3) Pupil Services	3000-3999		41,822.11	3,500,713.46	3,542,535.57	33,189.00	4,494,975.00	4,528,164.00	27.8%
4) Ancillary Services	4000-4999		0.00	0.00	0.00	0.00	0.00	0.00	0.0%
5) Community Services	5000-5999		919.40	0.00	919.40	11,859.00	0.00	11,859.00	1189.9%
6) Enterprise	6000-6999		0.00	0.00	0.00	0.00	0.00	0.00	0.0%
7) General Administration	7000-7999		3,328,746.80	1,251,022.94	4,579,769.74	3,742,567.00	1,518,629.00	5,261,196.00	14.9%
8) Plant Services	8000-8999		1,357,191.96	987,237.25	2,344,429.21	651,943.00	1,009,780.00	1,661,723.00	-29.1%
9) Other Outgo	9000-9999	Except 7600-7699	3,528.00	0.00	3,528.00	0.00	0.00	0.00	-100.0%
10) TOTAL, EXPENDITURES			6,484,521.17	18,464,912.22	24,949,433.39	6,713,096.00	22,707,570.00	29,420,666.00	17.9%
C. EXCESS (DEFICIENCY) OF REVENUES OVER EXPENDITURES BEFORE OTHER FINANCING SOURCES AND USES (A5 - B10)	)		619,692.11	37,919.15	657,611.26	(533,873.00)	185,911.00	(347,962.00)	-152.9%
D. OTHER FINANCING SOURCES/USES									
Interfund Transfers     a) Transfers In		8900-8929	0.00	0.00	0.00	0.00	0.00	0.00	0.0%
b) Transfers Out		7600-7629	26,256.24	0.00	26,256.24	115,386.00	0.00	115,386.00	339.5%
2) Other Sources/Uses a) Sources		8930-8979	0.00	0.00	0.00	0.00	0.00	0.00	0.0%
b) Uses		7630-7699	0.00	0.00	0.00	0.00	0.00	0.00	0.0%
3) Contributions		8980-8999	0.00	0.00	0.00	279,264.00	(279,264.00)	0.00	0.0%
Contributions     TOTAL, OTHER FINANCING SOURCES/USB	=e	0300-0333	(26,256.24)	0.00	(26,256.24)	163,878.00	(279,264.00)	(115,386.00)	339.5%

			202	0-21 Unaudited Actu	als		2021-22 Budget		
Description	Function Codes	Object Codes	Unrestricted (A)	Restricted (B)	Total Fund col. A + B (C)	Unrestricted (D)	Restricted (E)	Total Fund col. D + E (F)	% Diff Column C & F
E. NET INCREASE (DECREASE) IN FUND									
BALANCE (C + D4)			593,435.87	37,919.15	631,355.02	(369,995.00)	(93,353.00)	(463,348.00)	-173.4%
F. FUND BALANCE, RESERVES									
Beginning Fund Balance     a) As of July 1 - Unaudited		9791	8,851,679.61	1,518,769.44	10,370,449.05	9,445,115.48	1,556,688.59	11,001,804.07	6.1%
b) Audit Adjustments		9793	0.00	0.00	0.00	0.00	0.00	0.00	0.0%
c) As of July 1 - Audited (F1a + F1b)			8,851,679.61	1,518,769.44	10,370,449.05	9,445,115.48	1,556,688.59	11,001,804.07	6.1%
d) Other Restatements		9795	0.00	0.00	0.00	0.00	0.00	0.00	0.0%
e) Adjusted Beginning Balance (F1c + F1d)			8,851,679.61	1,518,769.44	10,370,449.05	9,445,115.48	1,556,688.59	11,001,804.07	6.1%
2) Ending Balance, June 30 (E + F1e)			9,445,115.48	1,556,688.59	11,001,804.07	9,075,120.48	1,463,335.59	10,538,456.07	-4.2%
Components of Ending Fund Balance a) Nonspendable									
Revolving Cash		9711	0.00	0.00	0.00	0.00	0.00	0.00	0.0%
Stores		9712	0.00	0.00	0.00	0.00	0.00	0.00	0.0%
Prepaid Items		9713	155,083.20	0.00	155,083.20	0.00	0.00	0.00	-100.0%
All Others		9719	0.00	0.00	0.00	0.00	0.00	0.00	0.0%
b) Restricted		9740	0.00	1,556,690.31	1,556,690.31	0.00	1,463,337.31	1,463,337.31	-6.0%
c) Committed Stabilization Arrangements		9750	0.00	0.00	0.00	0.00	0.00	0.00	0.0%
Other Commitments (by Resource/Object)		9760	0.00	0.00	0.00	0.00	0.00	0.00	0.0%
d) Assigned									
Other Assignments (by Resource/Object)		9780	8,540,532.28	0.00	8,540,532.28	8,188,620.48	0.00	8,188,620.48	-4.1%
e) Unassigned/Unappropriated									
Reserve for Economic Uncertainties		9789	749,500.00	0.00	749,500.00	886,500.00	0.00	886,500.00	18.3%
Unassigned/Unappropriated Amount		9790	0.00	(1.72)	(1.72)	0.00	(1.72)	(1.72)	0.0%

Resource	Description	2020-21 Unaudited Actuals	2021-22 Budget
4123	ESSA: Title IV, 21st Century Community Learning Centers Technical	0.06	0.06
5640	Medi-Cal Billing Option	287,323.24	287,323.24
6230	California Clean Energy Jobs Act	20,724.35	20,724.35
6300	Lottery: Instructional Materials	91,438.43	91,438.43
6371	CalWORKs for ROCP or Adult Education	21,247.00	21,247.00
6500	Special Education	442,867.58	442,867.58
7311	Classified School Employee Professional Development Block Grant	14,777.41	14,777.41
7425	Expanded Learning Opportunities (ELO) Grant	82,439.24	82,439.24
7426	Expanded Learning Opportunities (ELO) Grant: Paraprofessional Sta	21,512.00	21,512.00
7510	Low-Performing Students Block Grant	65.58	65.58
9010	Other Restricted Local	574,295.42	480,942.42
Total, Restric	cted Balance	1,556,690.31	1,463,337.31

Description	Resource Codes Object Cod	2020-21 es Unaudited Actuals	2021-22 Budget	Percent Difference
A. REVENUES				
1) LCFF Sources	8010-809	0.00	0.00	0.0%
2) Federal Revenue	8100-829	0.00	0.00	0.0%
3) Other State Revenue	8300-8599	0.00	0.00	0.0%
4) Other Local Revenue	8600-8799	0.00	0.00	0.0%
5) TOTAL, REVENUES		0.00	0.00	0.0%
B. EXPENDITURES				
1) Certificated Salaries	1000-199	0.00	0.00	0.0%
2) Classified Salaries	2000-2999	0.00	0.00	0.0%
3) Employee Benefits	3000-3999	0.00	0.00	0.0%
4) Books and Supplies	4000-4999	0.00	0.00	0.0%
5) Services and Other Operating Expenditures	5000-599	0.00	0.00	0.0%
6) Capital Outlay	6000-6999	0.00	0.00	0.0%
Other Outgo (excluding Transfers of Indirect Costs)	7100-7299 7400-7499		0.00	0.0%
8) Other Outgo - Transfers of Indirect Costs	7300-739	0.00	0.00	0.0%
9) TOTAL, EXPENDITURES		0.00	0.00	0.0%
C. EXCESS (DEFICIENCY) OF REVENUES OVER EXPENDITURES BEFORE OTHER				
FINANCING SOURCES AND USES (A5 - B9)  D. OTHER FINANCING SOURCES/USES		0.00	0.00	0.0%
Interfund Transfers     a) Transfers In	8900-892	0.00	0.00	0.0%
b) Transfers Out	7600-762	0.00	0.00	0.0%
Other Sources/Uses    a) Sources	8930-897	0.00	0.00	0.0%
b) Uses	7630-769	0.00	0.00	0.0%
3) Contributions	8980-899	0.00	0.00	0.0%
4) TOTAL, OTHER FINANCING SOURCES/USES		0.00	0.00	0.0%

Description_	Resource Codes	Object Codes	2020-21 Unaudited Actuals	2021-22 Budget	Percent Difference
E. NET INCREASE (DECREASE) IN FUND BALANCE (C + D4)			0.00	0.00	0.0%
F. FUND BALANCE, RESERVES					
1) Beginning Fund Balance					
a) As of July 1 - Unaudited		9791	0.00	0.00	0.0%
b) Audit Adjustments		9793	0.00	0.00	0.0%
c) As of July 1 - Audited (F1a + F1b)			0.00	0.00	0.0%
d) Other Restatements		9795	0.00	0.00	0.0%
e) Adjusted Beginning Balance (F1c + F1d)			0.00	0.00	0.0%
2) Ending Balance, June 30 (E + F1e) Components of Ending Fund Balance			0.00	0.00	0.0%
a) Nonspendable					
Revolving Cash		9711	0.00	0.00	0.0%
Stores		9712	0.00	0.00	0.0%
Prepaid Items		9713	0.00	0.00	0.0%
All Others		9719	0.00	0.00	0.0%
b) Restricted		9740	0.00	0.00	0.0%
c) Committed Stabilization Arrangements		9750	0.00	0.00	0.0%
Other Commitments		9760	0.00	0.00	0.0%
d) Assigned Other Assignments		9780	0.00	0.00	0.0%
e) Unassigned/Unappropriated Reserve for Economic Uncertainties		9789	0.00	0.00	0.0%
Unassigned/Unappropriated Amount		9790	0.00	0.00	0.0%

Description	Resource Codes	Object Codes	2020-21 Unaudited Actuals	2021-22 Budget	Percent Difference
G. ASSETS					
1) Cash a) in County Treasury		9110	36,247.00		
Fair Value Adjustment to Cash in County Treasur	·v	9111	0.00		
b) in Banks	,	9120	0.00		
c) in Revolving Cash Account		9130	0.00		
d) with Fiscal Agent/Trustee		9135	0.00		
e) Collections Awaiting Deposit		9140	0.00		
2) Investments		9150	0.00		
3) Accounts Receivable		9200	0.00		
,					
4) Due from Grantor Government		9290	0.00		
5) Due from Other Funds		9310	0.00		
6) Stores		9320	0.00		
7) Prepaid Expenditures		9330	0.00		
8) Other Current Assets		9340	0.00		
9) TOTAL, ASSETS			36,247.00		
H. DEFERRED OUTFLOWS OF RESOURCES					
1) Deferred Outflows of Resources		9490	0.00		
2) TOTAL, DEFERRED OUTFLOWS			0.00		
I. LIABILITIES					
1) Accounts Payable		9500	3,145.00		
2) Due to Grantor Governments		9590	0.00		
3) Due to Other Funds		9610	33,102.00		
4) Current Loans		9640	0.00		
5) Unearned Revenue		9650	0.00		
6) TOTAL, LIABILITIES			36,247.00		
J. DEFERRED INFLOWS OF RESOURCES					
Deferred Inflows of Resources		9690	0.00		
2) TOTAL, DEFERRED INFLOWS			0.00		
K. FUND EQUITY					
Ending Fund Balance, June 30					
(must agree with line F2) (G9 + H2) - (I6 + J2)			0.00		

			2020-21	2021-22	Percent
Description	Resource Codes	Object Codes	Unaudited Actuals	Budget	Difference
LCFF SOURCES					
Principal Apportionment State Aid - Current Year		8011	0.00	0.00	0.0%
Education Protection Account State Aid - Current Yea	ır	8012	0.00	0.00	0.0%
State Aid - Prior Years		8019	0.00	0.00	0.0%
LCFF Transfers					
Unrestricted LCFF Transfers - Current Year	0000	8091	0.00	0.00	0.0%
All Other LCFF Transfers - Current Year	All Other	8091	0.00	0.00	0.0%
Transfers to Charter Schools in Lieu of Property Taxe	es	8096	0.00	0.00	0.0%
Property Taxes Transfers		8097	0.00	0.00	0.0%
LCFF/Revenue Limit Transfers - Prior Years		8099	0.00	0.00	0.0%
TOTAL, LCFF SOURCES			0.00	0.00	0.0%
FEDERAL REVENUE					
Maintenance and Operations		8110	0.00	0.00	0.0%
Special Education Entitlement		8181	0.00	0.00	0.0%
Special Education Discretionary Grants		8182	0.00	0.00	0.0%
Child Nutrition Programs		8220	0.00	0.00	0.0%
Donated Food Commodities		8221	0.00	0.00	0.0%
Interagency Contracts Between LEAs		8285	0.00	0.00	0.0%
Title I, Part A, Basic	3010	8290	0.00	0.00	0.0%
Title I, Part D, Local Delinquent					
Programs	3025	8290	0.00	0.00	0.0%
Title II, Part A, Supporting Effective Instruction	4035	8290	0.00	0.00	0.0%
Title III, Part A, Immigrant Student Program	4201	8290	0.00	0.00	0.0%
Title III, Part A, English Learner					
Program	4203	8290	0.00	0.00	0.0%
Public Charter Schools Grant Program (PCSGP)	4610	8290	0.00	0.00	0.0%
	3020, 3040, 3041, 3045, 3060, 3061, 3150, 3155, 3180, 3181, 3182, 3185, 4037, 4124, 4126,				
Other NCLB / Every Student Succeeds Act	4127, 4128, 5510, 5630	8290	0.00	0.00	0.0%
Career and Technical Education	3500-3599	8290	0.00	0.00	0.0%
All Other Federal Revenue	All Other	8290	0.00	0.00	0.0%
TOTAL, FEDERAL REVENUE			0.00	0.00	0.0%

Description	Resource Codes	Object Codes	2020-21 Unaudited Actuals	2021-22 Budget	Percent Difference
OTHER STATE REVENUE					
Other State Apportionments					
Special Education Master Plan Current Year	6500	8311	0.00	0.00	0.0%
Prior Years	6500	8319	0.00	0.00	0.0%
All Other State Apportionments - Current Year	All Other	8311	0.00	0.00	0.0%
All Other State Apportionments - Prior Years	All Other	8319	0.00	0.00	0.0%
Child Nutrition Programs		8520	0.00	0.00	0.0%
Mandated Costs Reimbursements		8550	0.00	0.00	0.0%
Lottery - Unrestricted and Instructional Materials		8560	0.00	0.00	0.0%
After School Education and Safety (ASES)	6010	8590	0.00	0.00	0.0%
Charter School Facility Grant	6030	8590	0.00	0.00	0.0%
Drug/Alcohol/Tobacco Funds	6690, 6695	8590	0.00	0.00	0.0%
California Clean Energy Jobs Act	6230	8590	0.00	0.00	0.0%
Career Technical Education Incentive					
Grant Program	6387	8590	0.00	0.00	0.0%
Specialized Secondary	7370	8590	0.00	0.00	0.0%
All Other State Revenue	All Other	8590	0.00	0.00	0.0%
TOTAL, OTHER STATE REVENUE			0.00	0.00	0.0%

Description	Resource Codes	Object Codes	2020-21 Unaudited Actuals	2021-22 Budget	Percent Difference
OTHER LOCAL REVENUE					
Sales		0004	0.00	0.00	0.00
Sale of Equipment/Supplies		8631	0.00	0.00	0.0%
Sale of Publications		8632	0.00	0.00	0.0%
Food Service Sales		8634	0.00	0.00	0.0%
All Other Sales		8639	0.00	0.00	0.0%
Leases and Rentals		8650	0.00	0.00	0.0%
Interest		8660	0.00	0.00	0.0%
Net Increase (Decrease) in the Fair Value of Investmen	ts	8662	0.00	0.00	0.0%
Fees and Contracts					
Child Development Parent Fees		8673	0.00	0.00	0.0%
Transportation Fees From Individuals		8675	0.00	0.00	0.0%
Interagency Services		8677	0.00	0.00	0.0%
All Other Fees and Contracts		8689	0.00	0.00	0.0%
All Other Local Revenue		8699	0.00	0.00	0.0%
Tuition		8710	0.00	0.00	0.0%
All Other Transfers In		8781-8783	0.00	0.00	0.0%
Transfers of Apportionments Special Education SELPA Transfers					
From Districts or Charter Schools	6500	8791	0.00	0.00	0.0%
From County Offices	6500	8792	0.00	0.00	0.0%
From JPAs	6500	8793	0.00	0.00	0.0%
Other Transfers of Apportionments From Districts or Charter Schools	All Other	8791	0.00	0.00	0.0%
From County Offices	All Other	8792	0.00	0.00	0.0%
From JPAs	All Other	8793	0.00	0.00	0.0%
All Other Transfers In from All Others		8799	0.00	0.00	0.0%
TOTAL, OTHER LOCAL REVENUE			0.00	0.00	0.0%
TOTAL, REVENUES			0.00	0.00	0.0%

Description	Resource Codes	Object Codes	2020-21 Unaudited Actuals	2021-22 Budget	Percent Difference
CERTIFICATED SALARIES					
Certificated Teachers' Salaries		1100	0.00	0.00	0.0%
Certificated Pupil Support Salaries		1200	0.00	0.00	0.0%
Certificated Supervisors' and Administrators' Salaries		1300	0.00	0.00	0.0%
Other Certificated Salaries		1900	0.00	0.00	0.09
TOTAL, CERTIFICATED SALARIES			0.00	0.00	0.0%
CLASSIFIED SALARIES					
Classified Instructional Salaries		2100	0.00	0.00	0.0%
Classified Support Salaries		2200	0.00	0.00	0.0%
Classified Supervisors' and Administrators' Salaries		2300	0.00	0.00	0.0%
Clerical, Technical and Office Salaries		2400	0.00	0.00	0.0%
Other Classified Salaries		2900	0.00	0.00	0.0%
TOTAL, CLASSIFIED SALARIES			0.00	0.00	0.09
EMPLOYEE BENEFITS					
STRS		3101-3102	0.00	0.00	0.0%
PERS		3201-3202	0.00	0.00	0.09
OASDI/Medicare/Alternative		3301-3302	0.00	0.00	0.0%
Health and Welfare Benefits		3401-3402	0.00	0.00	0.0%
Unemployment Insurance		3501-3502	0.00	0.00	0.0%
Workers' Compensation		3601-3602	0.00	0.00	0.0%
OPEB, Allocated		3701-3702	0.00	0.00	0.0%
OPEB, Active Employees		3751-3752	0.00	0.00	0.0%
Other Employee Benefits		3901-3902	0.00	0.00	0.0%
TOTAL, EMPLOYEE BENEFITS			0.00	0.00	0.0%
BOOKS AND SUPPLIES					
Approved Textbooks and Core Curricula Materials		4100	0.00	0.00	0.0%
Books and Other Reference Materials		4200	0.00	0.00	0.0%
Materials and Supplies		4300	0.00	0.00	0.0%
Noncapitalized Equipment		4400	0.00	0.00	0.0%
Food		4700	0.00	0.00	0.09
TOTAL, BOOKS AND SUPPLIES			0.00	0.00	0.00

Description R	Resource Codes	Object Codes	2020-21 Unaudited Actuals	2021-22 Budget	Percent Difference
SERVICES AND OTHER OPERATING EXPENDITURES					
Subagreements for Services		5100	0.00	0.00	0.0
Travel and Conferences		5200	0.00	0.00	0.0
Dues and Memberships		5300	0.00	0.00	0.0
Insurance		5400-5450	0.00	0.00	0.0
Operations and Housekeeping Services		5500	0.00	0.00	0.0
Rentals, Leases, Repairs, and Noncapitalized Improvements	3	5600	0.00	0.00	0.0
Transfers of Direct Costs		5710	0.00	0.00	0.0
Transfers of Direct Costs - Interfund		5750	0.00	0.00	0.0
Professional/Consulting Services and Operating Expenditures		5800	0.00	0.00	0.0
Communications		5900	0.00	0.00	0.0
TOTAL, SERVICES AND OTHER OPERATING EXPENDIT	URES		0.00	0.00	0.0
CAPITAL OUTLAY					
Land		6100	0.00	0.00	0.0
Land Improvements		6170	0.00	0.00	0.0
Buildings and Improvements of Buildings		6200	0.00	0.00	0.0
Books and Media for New School Libraries or Major Expansion of School Libraries		6300	0.00	0.00	0.0
Equipment		6400	0.00	0.00	0.0
Equipment Replacement		6500	0.00	0.00	0.0
Lease Assets		6600	0.00	0.00	0.
TOTAL, CAPITAL OUTLAY			0.00	0.00	0.0

Description I	Resource Codes	Object Codes	2020-21 Unaudited Actuals	2021-22 Budget	Percent Difference
OTHER OUTGO (excluding Transfers of Indirect Costs)					
Tuition					
Tuition for Instruction Under Interdistrict Attendance Agreements		7110	0.00	0.00	0.0%
Tuition, Excess Costs, and/or Deficit Payments Payments to Districts or Charter Schools		7141	0.00	0.00	0.0%
•					
Payments to County Offices		7142	0.00	0.00	0.0%
Payments to JPAs		7143	0.00	0.00	0.0%
Other Transfers Out					
All Other Transfers		7281-7283	0.00	0.00	0.0%
All Other Transfers Out to All Others		7299	0.00	0.00	0.0%
Debt Service					
Debt Service - Interest		7438	0.00	0.00	0.0%
Other Debt Service - Principal		7439	0.00	0.00	0.0%
TOTAL, OTHER OUTGO (excluding Transfers of Indirect C	costs)		0.00	0.00	0.0%
OTHER OUTGO - TRANSFERS OF INDIRECT COSTS					
Transfers of Indirect Costs		7310	0.00	0.00	0.0%
Transfers of Indirect Costs - Interfund		7350	0.00	0.00	0.0%
TOTAL, OTHER OUTGO - TRANSFERS OF INDIRECT CO	OSTS		0.00	0.00	0.0%
TOTAL, EXPENDITURES			0.00	0.00	0.0%

Description	Resource Codes	Object Codes	2020-21 Unaudited Actuals	2021-22 Budget	Percent Difference
NTERFUND TRANSFERS					
INTERFUND TRANSFERS IN					
Other Authorized Interfund Transfers In		8919	0.00	0.00	0.0%
(a) TOTAL, INTERFUND TRANSFERS IN			0.00	0.00	0.0%
INTERFUND TRANSFERS OUT					
Other Authorized Interfund Transfers Out		7619	0.00	0.00	0.0%
(b) TOTAL, INTERFUND TRANSFERS OUT			0.00	0.00	0.0%
OTHER SOURCES/USES					
SOURCES					
Other Sources					
Transfers from Funds of Lapsed/Reorganized LEAs		8965	0.00	0.00	0.0%
Long-Term Debt Proceeds					
Proceeds from Leases		8972	0.00	0.00	0.0%
All Other Financing Sources		8979	0.00	0.00	0.0%
(c) TOTAL, SOURCES			0.00	0.00	0.0%
USES					
Transfers of Funds from Lapsed/Reorganized LEAs		7651	0.00	0.00	0.0%
All Other Financing Uses		7699	0.00	0.00	0.0%
(d) TOTAL, USES		. 555	0.00	0.00	0.0%
CONTRIBUTIONS				3.30	
Contributions from Unrestricted Revenues		8980	0.00	0.00	0.0%
Contributions from Restricted Revenues		8990	0.00	0.00	0.0%
(e) TOTAL, CONTRIBUTIONS			0.00	0.00	0.0%
TOTAL, OTHER FINANCING SOURCES/USES (a - b + c - d + e)			0.00	0.00	0.0%

Description	Function Codes	Object Codes	2020-21 Unaudited Actuals	2021-22 Budget	Percent Difference
A. REVENUES					
1) LCFF Sources		8010-8099	0.00	0.00	0.0%
2) Federal Revenue		8100-8299	0.00	0.00	0.0%
3) Other State Revenue		8300-8599	0.00	0.00	0.0%
4) Other Local Revenue		8600-8799	0.00	0.00	0.0%
5) TOTAL, REVENUES			0.00	0.00	0.0%
B. EXPENDITURES (Objects 1000-7999)					
1) Instruction	1000-1999		0.00	0.00	0.0%
Instruction - Related Services	2000-2999		0.00	0.00	0.0%
3) Pupil Services	3000-3999		0.00	0.00	0.0%
4) Ancillary Services	4000-4999		0.00	0.00	0.0%
5) Community Services	5000-5999		0.00	0.00	0.0%
6) Enterprise	6000-6999		0.00	0.00	0.0%
7) General Administration	7000-7999		0.00	0.00	0.0%
8) Plant Services	8000-8999		0.00	0.00	0.0%
9) Other Outgo	9000-9999	Except 7600-7699	0.00	0.00	0.0%
10) TOTAL, EXPENDITURES			0.00	0.00	0.0%
C. EXCESS (DEFICIENCY) OF REVENUES					
OVER EXPENDITURES BEFORE OTHER FINANCING SOURCES AND USES (A5 - B10)			0.00	0.00	0.0%
D. OTHER FINANCING SOURCES/USES					
1) Interfund Transfers					
a) Transfers In		8900-8929	0.00	0.00	0.0%
b) Transfers Out		7600-7629	0.00	0.00	0.0%
Other Sources/Uses     a) Sources		8930-8979	0.00	0.00	0.0%
b) Uses		7630-7699	0.00	0.00	0.0%
3) Contributions		8980-8999	0.00	0.00	0.0%
4) TOTAL, OTHER FINANCING SOURCES/USES			0.00	0.00	0.0%

<u>Description</u>	Function Codes	Object Codes	2020-21 Unaudited Actuals	2021-22 Budget	Percent Difference
E. NET INCREASE (DECREASE) IN FUND BALANCE (C + D4)			0.00	0.00	0.0%
F. FUND BALANCE, RESERVES					
1) Beginning Fund Balance					
a) As of July 1 - Unaudited		9791	0.00	0.00	0.0%
b) Audit Adjustments		9793	0.00	0.00	0.0%
c) As of July 1 - Audited (F1a + F1b)			0.00	0.00	0.0%
d) Other Restatements		9795	0.00	0.00	0.0%
e) Adjusted Beginning Balance (F1c + F1d)			0.00	0.00	0.0%
2) Ending Balance, June 30 (E + F1e)			0.00	0.00	0.0%
Components of Ending Fund Balance a) Nonspendable					
Revolving Cash		9711	0.00	0.00	0.0%
Stores		9712	0.00	0.00	0.0%
Prepaid Items		9713	0.00	0.00	0.0%
All Others		9719	0.00	0.00	0.0%
b) Restricted		9740	0.00	0.00	0.0%
c) Committed					
Stabilization Arrangements		9750	0.00	0.00	0.0%
Other Commitments (by Resource/Object)		9760	0.00	0.00	0.0%
d) Assigned Other Assignments (by Resource/Object)		9780	0.00	0.00	0.0%
e) Unassigned/Unappropriated Reserve for Economic Uncertainties		9789	0.00	0.00	0.0%
Unassigned/Unappropriated Amount		9790	0.00	0.00	0.0%

Yolo County Office of Education Yolo County

#### Unaudited Actuals Charter Schools Special Revenue Fund Exhibit: Restricted Balance Detail

57 10579 0000000 Form 09

Resource Description		2020-21 Unaudited Actuals	2021-22 Budget
Total, Restr	icted Balance	0.00	0.00

Description	Resource Codes	Object Codes	2020-21 Unaudited Actuals	2021-22 Budget	Percent Difference
A. REVENUES					
1) LCFF Sources		8010-8099	0.00	0.00	0.0%
2) Federal Revenue		8100-8299	5,783,868.12	5,806,692.00	0.4%
Other State Revenue		8300-8599	14,260,680.28	10,746,402.00	-24.6%
4) Other Local Revenue		8600-8799	(68,280.39)	134,061.00	-296.3%
5) TOTAL, REVENUES		0000 0700	19,976,268.01	16,687,155.00	-16.5%
B. EXPENDITURES			10,010,200.01	10,001,100:00	10.070
1) Certificated Salaries		1000-1999	0.00	0.00	0.0%
Classified Salaries		2000-2999	0.00	0.00	0.0%
Employee Benefits		3000-3999	0.00	0.00	0.0%
4) Books and Supplies		4000-4999	0.00	0.00	0.0%
Services and Other Operating Expenditures		5000-5999	0.00	0.00	0.0%
6) Capital Outlay		6000-6999	0.00	0.00	0.0%
7) Other Outgo (excluding Transfers of Indirect Costs)		7100-7299, 7400-7499	20,206,029.41	16,687,155.00	-17.4%
8) Other Outgo - Transfers of Indirect Costs		7300-7399	0.00	0.00	0.0%
9) TOTAL, EXPENDITURES			20,206,029.41	16,687,155.00	-17.4%
C. EXCESS (DEFICIENCY) OF REVENUES OVER EXPENDITURES BEFORE OTHER FINANCING SOURCES AND USES (A5 - B9)			(229,761.40)	0.00	-100.0%
D. OTHER FINANCING SOURCES/USES			(229,701.40)	0.00	-100.0%
Interfund Transfers     a) Transfers In		8900-8929	0.00	0.00	0.0%
b) Transfers Out		7600-7629	0.00	0.00	0.0%
Other Sources/Uses    a) Sources		8930-8979	0.00	0.00	0.0%
b) Uses		7630-7699	0.00	0.00	0.0%
3) Contributions		8980-8999	0.00	0.00	0.0%
4) TOTAL, OTHER FINANCING SOURCES/USES			0.00	0.00	0.0%

Description	Resource Codes	Object Codes	2020-21 Unaudited Actuals	2021-22 Budget	Percent Difference
E. NET INCREASE (DECREASE) IN FUND BALANCE (C + D4)			(229,761.40)	0.00	-100.0%
F. FUND BALANCE, RESERVES					
Beginning Fund Balance     a) As of July 1 - Unaudited		9791	529,761.26	299,999.86	-43.4%
b) Audit Adjustments		9793	0.00	0.00	0.0%
c) As of July 1 - Audited (F1a + F1b)			529,761.26	299,999.86	-43.4%
d) Other Restatements		9795	0.00	0.00	0.0%
e) Adjusted Beginning Balance (F1c + F1d)			529,761.26	299,999.86	-43.4%
Ending Balance, June 30 (E + F1e)     Components of Ending Fund Balance			299,999.86	299,999.86	0.0%
a) Nonspendable Revolving Cash		9711	0.00	0.00	0.0%
Stores		9712	0.00	0.00	0.0%
Prepaid Items		9713	0.00	0.00	0.0%
All Others		9719	0.00	0.00	0.0%
b) Restricted		9740	299,999.86	299,999.86	0.0%
c) Committed Stabilization Arrangements		9750	0.00	0.00	0.0%
Other Commitments		9760	0.00	0.00	0.0%
d) Assigned Other Assignments		9780	0.00	0.00	0.0%
e) Unassigned/Unappropriated Reserve for Economic Uncertainties		9789	0.00	0.00	0.0%
Unassigned/Unappropriated Amount		9790	0.00	0.00	0.0%

			2020-21	2021-22	Percent
Description	Resource Codes	Object Codes	Unaudited Actuals	Budget	Difference
G. ASSETS 1) Cash					
a) in County Treasury		9110	4,915,303.60		
1) Fair Value Adjustment to Cash in County Treasury	1	9111	0.00		
b) in Banks		9120	0.00		
c) in Revolving Cash Account		9130	0.00		
d) with Fiscal Agent/Trustee		9135	0.00		
e) Collections Awaiting Deposit		9140	0.00		
2) Investments		9150	0.00		
3) Accounts Receivable		9200	7,186,481.73		
4) Due from Grantor Government		9290	0.00		
5) Due from Other Funds		9310	1,538,136.01		
6) Stores		9320	0.00		
7) Prepaid Expenditures		9330	0.00		
8) Other Current Assets		9340	0.00		
9) TOTAL, ASSETS			13,639,921.34		
H. DEFERRED OUTFLOWS OF RESOURCES					
1) Deferred Outflows of Resources		9490	0.00		
2) TOTAL, DEFERRED OUTFLOWS			0.00		
I. LIABILITIES					
1) Accounts Payable		9500	13,253,259.74		
2) Due to Grantor Governments		9590	0.00		
3) Due to Other Funds		9610	86,661.74		
4) Current Loans		9640			
5) Unearned Revenue		9650	0.00		
6) TOTAL, LIABILITIES			13,339,921.48		
J. DEFERRED INFLOWS OF RESOURCES					
1) Deferred Inflows of Resources		9690	0.00		
2) TOTAL, DEFERRED INFLOWS			0.00		
K. FUND EQUITY					
Ending Fund Balance, June 30					
(must agree with line F2) (G9 + H2) - (I6 + J2)			299,999.86		

Description	Resource Codes	Object Codes	2020-21 Unaudited Actuals	2021-22 Budget	Percent Difference
LCFF SOURCES					
LCFF Transfers					
Property Taxes Transfers		8097	0.00	0.00	0.0%
TOTAL, LCFF SOURCES			0.00	0.00	0.0%
FEDERAL REVENUE					
Pass-Through Revenues from Federal Sources		8287	5,783,868.12	5,806,692.00	0.4%
TOTAL, FEDERAL REVENUE			5,783,868.12	5,806,692.00	0.4%
OTHER STATE REVENUE					
Other State Apportionments					
Special Education Master Plan Current Year	6500	8311	12,566,832.01	8,493,004.00	-32.4%
Prior Years	6500	8319	(19,218.73)	162,272.00	-944.39
All Other State Apportionments - Current Year	All Other	8311	0.00	0.00	0.0%
All Other State Apportionments - Prior Years	All Other	8319	(78,059.00)	0.00	-100.0%
Pass-Through Revenues from State Sources		8587	1,791,126.00	2,091,126.00	16.7%
TOTAL, OTHER STATE REVENUE			14,260,680.28	10,746,402.00	-24.6%
OTHER LOCAL REVENUE					
Interest		8660	(68,280.39)	134,061.00	-296.3%
Net Increase (Decrease) in the Fair Value of Investr	nents	8662	0.00	0.00	0.09
Other Local Revenue					
Pass-Through Revenues From Local Sources		8697	0.00	0.00	0.0%
Transfers of Apportionments					
From Districts or Charter Schools		8791	0.00	0.00	0.0%
From County Offices		8792	0.00	0.00	0.0%
From JPAs		8793	0.00	0.00	0.0%
TOTAL, OTHER LOCAL REVENUE			(68,280.39)	134,061.00	-296.3%
TOTAL, REVENUES			19,976,268.01	16,687,155.00	-16.5%

Description	Resource Codes	Object Codes	2020-21 Unaudited Actuals	2021-22 Budget	Percent Difference
OTHER OUTGO (excluding Transfers of Indirec	et Costs)				
Other Transfers Out					
Transfers of Pass-Through Revenues					
To Districts or Charter Schools		7211	7,250,538.12	7,572,885.00	4.4
To County Offices		7212	0.00	0.00	0.0
To JPAs		7213	0.00	0.00	0.0
Special Education SELPA Transfers of Apportionments					
To Districts or Charter Schools	6500	7221	12,709,094.29	8,789,337.00	-30.8
To County Offices	6500	7222	0.00	0.00	0.0
To JPAs	6500	7223	0.00	0.00	0.0
Other Transfers of Apportionments	All Other	7221-7223	(78,059.00)	0.00	-100.0
All Other Transfers		7281-7283	0.00	0.00	0.0
All Other Transfers Out to All Others		7299	324,456.00	324,933.00	0.1
TOTAL, OTHER OUTGO (excluding Transfers o	f Indirect Costs)		20,206,029.41	16,687,155.00	-17.4
TOTAL, EXPENDITURES			20.206.029.41	16,687,155.00	-17

Description	Function Codes	Object Codes	2020-21 Unaudited Actuals	2021-22 Budget	Percent Difference
A. REVENUES		•			
1) LCFF Sources		8010-8099	0.00	0.00	0.0%
2) Federal Revenue		8100-8299	5,783,868.12	5,806,692.00	0.4%
3) Other State Revenue		8300-8599	14,260,680.28	10,746,402.00	-24.6%
4) Other Local Revenue		8600-8799	(68,280.39)	134,061.00	-296.3%
5) TOTAL, REVENUES			19,976,268.01	16,687,155.00	-16.5%
B. EXPENDITURES (Objects 1000-7999)					
1) Instruction	1000-1999		0.00	0.00	0.0%
2) Instruction - Related Services	2000-2999		0.00	0.00	0.0%
3) Pupil Services	3000-3999		0.00	0.00	0.0%
4) Ancillary Services	4000-4999		0.00	0.00	0.0%
5) Community Services	5000-5999		0.00	0.00	0.0%
6) Enterprise	6000-6999		0.00	0.00	0.0%
7) General Administration	7000-7999		0.00	0.00	0.0%
8) Plant Services	8000-8999		0.00	0.00	0.0%
9) Other Outgo	9000-9999	Except 7600-7699	20,206,029.41	16,687,155.00	-17.4%
10) TOTAL, EXPENDITURES			20,206,029.41	16,687,155.00	-17.4%
C. EXCESS (DEFICIENCY) OF REVENUES					
OVER EXPENDITURES BEFORE OTHER FINANCING SOURCES AND USES (A5 - B10)			(229,761.40)	0.00	-100.0%
D. OTHER FINANCING SOURCES/USES					
1) Interfund Transfers				_	
a) Transfers In		8900-8929	0.00	0.00	0.0%
b) Transfers Out		7600-7629	0.00	0.00	0.0%
2) Other Sources/Uses a) Sources		8930-8979	0.00	0.00	0.0%
b) Uses		7630-7699	0.00	0.00	0.0%
3) Contributions		8980-8999	0.00	0.00	0.0%
4) TOTAL, OTHER FINANCING SOURCES/USES			0.00	0.00	0.0%

Description	Function Codes	Object Codes	2020-21 Unaudited Actuals	2021-22 Budget	Percent Difference
E. NET INCREASE (DECREASE) IN FUND BALANCE (C + D4)			(229,761.40)	0.00	-100.0%
F. FUND BALANCE, RESERVES					
1) Beginning Fund Balance					
a) As of July 1 - Unaudited		9791	529,761.26	299,999.86	-43.4%
b) Audit Adjustments		9793	0.00	0.00	0.0%
c) As of July 1 - Audited (F1a + F1b)			529,761.26	299,999.86	-43.4%
d) Other Restatements		9795	0.00	0.00	0.0%
e) Adjusted Beginning Balance (F1c + F1d)			529,761.26	299,999.86	-43.4%
2) Ending Balance, June 30 (E + F1e)			299,999.86	299,999.86	0.0%
Components of Ending Fund Balance					
a) Nonspendable Revolving Cash		9711	0.00	0.00	0.0%
Stores		9712	0.00	0.00	0.0%
Prepaid Items		9713	0.00	0.00	0.0%
All Others		9719	0.00	0.00	0.0%
b) Restricted		9740	299,999.86	299,999.86	0.0%
c) Committed					
Stabilization Arrangements		9750	0.00	0.00	0.0%
Other Commitments (by Resource/Object)		9760	0.00	0.00	0.0%
d) Assigned Other Assignments (by Resource/Object)		9780	0.00	0.00	0.0%
e) Unassigned/Unappropriated Reserve for Economic Uncertainties		9789	0.00	0.00	0.0%
Unassigned/Unappropriated Amount		9790	0.00	0.00	0.0%

Yolo County Office of Education Yolo County

Unaudited Actuals Special Education Pass-Through Fund Exhibit: Restricted Balance Detail

57 10579 0000000 Form 10

Resource	Description	2020-21 Unaudited Actuals	2021-22 Budget
6546	Mental Health-Related Services	299,999.86	299,999.86
Total, Restr	icted Balance	299,999.86	299,999.86

Description	Resource Codes	Object Codes	2020-21 Unaudited Actuals	2021-22 Budget	Percent Difference
A. REVENUES					
1) LCFF Sources		8010-8099	0.00	0.00	0.0%
2) Federal Revenue		8100-8299	0.00	0.00	0.0%
3) Other State Revenue		8300-8599	0.00	2,548.00	New
4) Other Local Revenue		8600-8799	253,498.65	318,512.00	25.6%
5) TOTAL, REVENUES			253,498.65	321,060.00	26.7%
B. EXPENDITURES					
1) Certificated Salaries		1000-1999	0.00	0.00	0.0%
2) Classified Salaries		2000-2999	96,487.09	104,428.00	8.2%
3) Employee Benefits		3000-3999	39,844.00	51,009.00	28.0%
4) Books and Supplies		4000-4999	0.00	8,295.00	New
5) Services and Other Operating Expenditures		5000-5999	24,958.08	142,161.00	469.6%
6) Capital Outlay		6000-6999	0.00	0.00	0.0%
Other Outgo (excluding Transfers of Indirect Costs)		7100-7299, 7400-7499	0.00	0.00	0.0%
8) Other Outgo - Transfers of Indirect Costs		7300-7399	8,064.46	15,167.00	88.1%
9) TOTAL, EXPENDITURES			169,353.63	321,060.00	89.6%
C. EXCESS (DEFICIENCY) OF REVENUES OVER EXPENDITURES BEFORE OTHER FINANCING SOURCES AND USES (A5 - B9)			84,145.02	0.00	-100.0%
D. OTHER FINANCING SOURCES/USES			64,145.02	0.00	-100.0%
Interfund Transfers     a) Transfers In		8900-8929	0.00	0.00	0.0%
b) Transfers Out		7600-7629	0.00	0.00	0.0%
Other Sources/Uses    a) Sources		8930-8979	0.00	0.00	0.0%
b) Uses		7630-7699	0.00	0.00	0.0%
3) Contributions		8980-8999	0.00	0.00	0.0%
4) TOTAL, OTHER FINANCING SOURCES/USES			0.00	0.00	0.0%

Description	Resource Codes	Object Codes	2020-21 Unaudited Actuals	2021-22 Budget	Percent Difference
E. NET INCREASE (DECREASE) IN FUND BALANCE (C + D4)			84,145.02	0.00	-100.0%
F. FUND BALANCE, RESERVES					
1) Beginning Fund Balance					
a) As of July 1 - Unaudited		9791	259,810.56	343,955.58	32.4%
b) Audit Adjustments		9793	0.00	0.00	0.0%
c) As of July 1 - Audited (F1a + F1b)			259,810.56	343,955.58	32.4%
d) Other Restatements		9795	0.00	0.00	0.0%
e) Adjusted Beginning Balance (F1c + F1d)			259,810.56	343,955.58	32.4%
Ending Balance, June 30 (E + F1e)     Components of Ending Fund Balance			343,955.58	343,955.58	0.0%
a) Nonspendable		9711	0.00	0.00	0.00/
Revolving Cash		9711	0.00	0.00	0.0%
Stores		9712	0.00	0.00	0.0%
Prepaid Items		9713	0.00	0.00	0.0%
All Others		9719	0.00	0.00	0.0%
b) Restricted		9740	321,454.76	321,454.76	0.0%
c) Committed					
Stabilization Arrangements		9750	0.00	0.00	0.0%
Other Commitments		9760	0.00	0.00	0.0%
d) Assigned					
Other Assignments		9780	22,500.82	22,500.82	0.0%
e) Unassigned/Unappropriated					
Reserve for Economic Uncertainties		9789	0.00	0.00	0.0%
Unassigned/Unappropriated Amount		9790	0.00	0.00	0.0%

Description	Resource Codes	Object Codes	2020-21 Unaudited Actuals	2021-22 Budget	Percent Difference
G. ASSETS					
1) Cash a) in County Treasury		9110	330,093.05		
Fair Value Adjustment to Cash in County Treasul	rv	9111	0.00		
b) in Banks	ı y	9120	0.00		
·		9120			
c) in Revolving Cash Account			0.00		
d) with Fiscal Agent/Trustee		9135	0.00		
e) Collections Awaiting Deposit		9140	0.00		
2) Investments		9150	0.00		
3) Accounts Receivable		9200	17,943.90		
4) Due from Grantor Government		9290	0.00		
5) Due from Other Funds		9310	0.00		
6) Stores		9320	0.00		
7) Prepaid Expenditures		9330	0.00		
8) Other Current Assets		9340	0.00		
9) TOTAL, ASSETS			348,036.95		
H. DEFERRED OUTFLOWS OF RESOURCES					
1) Deferred Outflows of Resources		9490	0.00		
2) TOTAL, DEFERRED OUTFLOWS			0.00		
I. LIABILITIES					
1) Accounts Payable		9500	0.00		
2) Due to Grantor Governments		9590	0.00		
3) Due to Other Funds		9610	4,081.37		
4) Current Loans		9640			
5) Unearned Revenue		9650	0.00		
6) TOTAL, LIABILITIES			4,081.37		
J. DEFERRED INFLOWS OF RESOURCES					
1) Deferred Inflows of Resources		9690	0.00		
2) TOTAL, DEFERRED INFLOWS			0.00		
K. FUND EQUITY					
Ending Fund Balance, June 30 (must agree with line F2) (G9 + H2) - (I6 + J2)			343,955.58		

Description	Resource Codes	Object Codes	2020-21 Unaudited Actuals	2021-22 Budget	Percent Difference
LCFF SOURCES					
LCFF Transfers					
LCFF Transfers - Current Year		8091	0.00	0.00	0.0%
LCFF/Revenue Limit Transfers - Prior Years		8099	0.00	0.00	0.0%
TOTAL, LCFF SOURCES			0.00	0.00	0.0%
FEDERAL REVENUE					
Interagency Contracts Between LEAs		8285	0.00	0.00	0.0%
Pass-Through Revenues from Federal Sources		8287	0.00	0.00	0.0%
Career and Technical Education	3500-3599	8290	0.00	0.00	0.0%
All Other Federal Revenue	All Other	8290	0.00	0.00	0.0%
TOTAL, FEDERAL REVENUE			0.00	0.00	0.0%
OTHER STATE REVENUE					
Other State Apportionments					
All Other State Apportionments - Current Year		8311	0.00	0.00	0.0%
All Other State Apportionments - Prior Years		8319	0.00	0.00	0.0%
Pass-Through Revenues from State Sources		8587	0.00	0.00	0.0%
Adult Education Program	6391	8590	0.00	0.00	0.0%
All Other State Revenue	All Other	8590	0.00	2,548.00	Nev
TOTAL, OTHER STATE REVENUE			0.00	2,548.00	Nev

Description	Resource Codes	Object Codes	2020-21 Unaudited Actuals	2021-22 Budget	Percent Difference
OTHER LOCAL REVENUE					
Other Local Revenue					
Sales Sale of Equipment/Supplies		8631	0.00	0.00	0.0%
Leases and Rentals		8650	0.00	0.00	0.0%
Interest		8660	2,831.32	0.00	-100.0%
Net Increase (Decrease) in the Fair Value of Investments		8662	0.00	0.00	0.0%
Fees and Contracts Adult Education Fees		8671	0.00	0.00	0.0%
Interagency Services		8677	250,667.33	318,512.00	27.1%
Other Local Revenue					
All Other Local Revenue		8699	0.00	0.00	0.0%
Tuition		8710	0.00	0.00	0.0%
TOTAL, OTHER LOCAL REVENUE			253,498.65	318,512.00	25.6%
TOTAL, REVENUES			253,498.65	321,060.00	26.7%

			2020-21	2021-22	Percent
Description	Resource Codes	Object Codes	Unaudited Actuals	Budget	Difference
CERTIFICATED SALARIES					
Certificated Teachers' Salaries		1100	0.00	0.00	0.0%
Certificated Pupil Support Salaries		1200	0.00	0.00	0.0%
Certificated Supervisors' and Administrators' Salaries		1300	0.00	0.00	0.0%
Other Certificated Salaries		1900	0.00	0.00	0.0%
TOTAL, CERTIFICATED SALARIES			0.00	0.00	0.0%
CLASSIFIED SALARIES					
Classified Instructional Salaries		2100	0.00	0.00	0.0%
Classified Support Salaries		2200	0.00	0.00	0.0%
Classified Supervisors' and Administrators' Salaries		2300	91,245.57	99,042.00	8.5%
Clerical, Technical and Office Salaries		2400	5,241.52	5,386.00	2.8%
Other Classified Salaries		2900	0.00	0.00	0.0%
TOTAL, CLASSIFIED SALARIES			96,487.09	104,428.00	8.2%
EMPLOYEE BENEFITS					
STRS		3101-3102	0.00	0.00	0.0%
PERS		3201-3202	18,862.05	26,472.00	40.3%
OASDI/Medicare/Alternative		3301-3302	7,322.07	7,989.00	9.1%
Health and Welfare Benefits		3401-3402	9,434.54	12,583.00	33.4%
Unemployment Insurance		3501-3502	48.38	53.00	9.5%
Workers' Compensation		3601-3602	3,340.59	2,868.00	-14.1%
OPEB, Allocated		3701-3702	836.37	1,044.00	24.8%
OPEB, Active Employees		3751-3752	0.00	0.00	0.0%
Other Employee Benefits		3901-3902	0.00	0.00	0.0%
TOTAL, EMPLOYEE BENEFITS			39,844.00	51,009.00	28.0%
BOOKS AND SUPPLIES					
Approved Textbooks and Core Curricula Materials		4100	0.00	0.00	0.0%
Books and Other Reference Materials		4200	0.00	0.00	0.0%
Materials and Supplies		4300	0.00	7,044.00	Nev
Noncapitalized Equipment		4400	0.00	1,251.00	Nev
TOTAL, BOOKS AND SUPPLIES			0.00	8,295.00	Nev

Description R	esource Codes (	Object Codes	2020-21 Unaudited Actuals	2021-22 Budget	Percent Difference
SERVICES AND OTHER OPERATING EXPENDITURES					
Subagreements for Services		5100	0.00	0.00	0.0%
Travel and Conferences		5200	0.00	5,500.00	Nev
Dues and Memberships		5300	0.00	0.00	0.0%
Insurance		5400-5450	0.00	0.00	0.0%
Operations and Housekeeping Services		5500	0.00	0.00	0.0%
Rentals, Leases, Repairs, and Noncapitalized Improvements		5600	0.00	0.00	0.09
Transfers of Direct Costs		5710	0.00	0.00	0.09
Transfers of Direct Costs - Interfund		5750	4,378.08	6,083.00	38.9%
Professional/Consulting Services and					
Operating Expenditures		5800	20,580.00	130,578.00	534.5%
Communications		5900	0.00	0.00	0.0%
TOTAL, SERVICES AND OTHER OPERATING EXPENDITE	URES		24,958.08	142,161.00	469.6%
CAPITAL OUTLAY					
Land		6100	0.00	0.00	0.0%
Land Improvements		6170	0.00	0.00	0.0%
Buildings and Improvements of Buildings		6200	0.00	0.00	0.0%
Equipment		6400	0.00	0.00	0.0%
Equipment Replacement		6500	0.00	0.00	0.0%
Lease Assets		6600	0.00	0.00	0.0%
TOTAL, CAPITAL OUTLAY			0.00	0.00	0.0%
OTHER OUTGO (excluding Transfers of Indirect Costs)					
Tuition					
Tuition, Excess Costs, and/or Deficit Payments					
Payments to Districts or Charter Schools		7141	0.00	0.00	0.0%
Payments to County Offices		7142	0.00	0.00	0.0%
Payments to JPAs		7143	0.00	0.00	0.0%
Other Transfers Out					
Transfers of Pass-Through Revenues		7044	0.00	0.00	0.00
To Districts or Charter Schools		7211	0.00	0.00	0.0%
To County Offices		7212	0.00	0.00	0.09
To JPAs		7213	0.00	0.00	0.00
Debt Service					
Debt Service - Interest		7438	0.00	0.00	0.0%
Other Debt Service - Principal		7439	0.00	0.00	0.09
TOTAL, OTHER OUTGO (excluding Transfers of Indirect Co	osts)		0.00	0.00	0.0

Description	Resource Codes	Object Codes	2020-21 Unaudited Actuals	2021-22 Budget	Percent Difference
OTHER OUTGO - TRANSFERS OF INDIRECT COSTS					
Transfers of Indirect Costs - Interfund		7350	8,064.46	15,167.00	88.1%
TOTAL, OTHER OUTGO - TRANSFERS OF INDIRECT	COSTS		8,064.46	15,167.00	88.1%
TOTAL, EXPENDITURES			169.353.63	321.060.00	89.6%

			2020-21	2021-22	Percent
Description	Resource Codes	Object Codes		Budget	Difference
INTERFUND TRANSFERS					
INTERFUND TRANSFERS IN					
Other Authorized Interfund Transfers In		8919	0.00	0.00	0.0%
(a) TOTAL, INTERFUND TRANSFERS IN			0.00	0.00	0.0%
INTERFUND TRANSFERS OUT					
To: State School Building Fund/		70.40	0.00	0.00	0.000
County School Facilities Fund		7613	0.00	0.00	0.0%
Other Authorized Interfund Transfers Out		7619	0.00	0.00	0.0%
(b) TOTAL, INTERFUND TRANSFERS OUT			0.00	0.00	0.0%
OTHER SOURCES/USES					
SOURCES					
Long-Term Debt Proceeds					
Proceeds from Certificates of Participation		8971	0.00	0.00	0.0%
Proceeds from Leases		8972	0.00	0.00	0.0%
All Other Financing Sources		8979	0.00	0.00	0.0%
(c) TOTAL, SOURCES		0070	0.00	0.00	0.0%
USES			0.00	0.00	0.070
All Other Financing Uses		7699	0.00	0.00	0.0%
(d) TOTAL, USES			0.00	0.00	0.0%
CONTRIBUTIONS			3.00		
Contributions from Unrestricted Revenues		8980	0.00	0.00	0.0%
Contributions from Restricted Revenues		8990	0.00	0.00	0.0%
(e) TOTAL, CONTRIBUTIONS			0.00	0.00	0.0%
(a) TOTAL, CONTRIBUTIONS			0.00	0.00	0.076
TOTAL, OTHER FINANCING SOURCES/USES					

Description	Function Codes	Object Codes	2020-21 Unaudited Actuals	2021-22 Budget	Percent Difference
A. REVENUES					
1) LCFF Sources		8010-8099	0.00	0.00	0.0%
2) Federal Revenue		8100-8299	0.00	0.00	0.0%
3) Other State Revenue		8300-8599	0.00	2,548.00	New
4) Other Local Revenue		8600-8799	253,498.65	318,512.00	25.6%
5) TOTAL, REVENUES			253,498.65	321,060.00	26.7%
B. EXPENDITURES (Objects 1000-7999)					
1) Instruction	1000-1999		0.00	15,379.00	New
Instruction - Related Services	2000-2999		157,119.76	282,387.00	79.7%
3) Pupil Services	3000-3999		0.00	2,656.00	New
4) Ancillary Services	4000-4999		0.00	0.00	0.0%
5) Community Services	5000-5999		0.00	0.00	0.0%
6) Enterprise	6000-6999		0.00	0.00	0.0%
7) General Administration	7000-7999		8,064.46	15,167.00	88.1%
8) Plant Services	8000-8999		4,169.41	5,471.00	31.2%
9) Other Outgo	9000-9999	Except 7600-7699	0.00	0.00	0.0%
10) TOTAL, EXPENDITURES			169,353.63	321,060.00	89.6%
C. EXCESS (DEFICIENCY) OF REVENUES					
OVER EXPENDITURES BEFORE OTHER FINANCING SOURCES AND USES (A5 - B10)			84,145.02	0.00	-100.0%
D. OTHER FINANCING SOURCES/USES					
1) Interfund Transfers					
a) Transfers In		8900-8929	0.00	0.00	0.0%
b) Transfers Out		7600-7629	0.00	0.00	0.0%
Other Sources/Uses    a) Sources		9020 9070	0.00	0.00	0.0%
		8930-8979			
b) Uses		7630-7699	0.00	0.00	0.0%
3) Contributions		8980-8999	0.00	0.00	0.0%
4) TOTAL, OTHER FINANCING SOURCES/USES			0.00	0.00	0.0%

<u>Description</u>	Function Codes	Object Codes	2020-21 Unaudited Actuals	2021-22 Budget	Percent Difference
E. NET INCREASE (DECREASE) IN FUND BALANCE (C + D4)			84,145.02	0.00	-100.0%
F. FUND BALANCE, RESERVES					
1) Beginning Fund Balance					
a) As of July 1 - Unaudited		9791	259,810.56	343,955.58	32.4%
b) Audit Adjustments		9793	0.00	0.00	0.0%
c) As of July 1 - Audited (F1a + F1b)			259,810.56	343,955.58	32.4%
d) Other Restatements		9795	0.00	0.00	0.0%
e) Adjusted Beginning Balance (F1c + F1d)			259,810.56	343,955.58	32.4%
2) Ending Balance, June 30 (E + F1e)			343,955.58	343,955.58	0.0%
Components of Ending Fund Balance a) Nonspendable					
Revolving Cash		9711	0.00	0.00	0.0%
Stores		9712	0.00	0.00	0.0%
Prepaid Items		9713	0.00	0.00	0.0%
All Others		9719	0.00	0.00	0.0%
b) Restricted		9740	321,454.76	321,454.76	0.0%
c) Committed Stabilization Arrangements		9750	0.00	0.00	0.0%
Other Commitments (by Resource/Object)		9760	0.00	0.00	0.0%
d) Assigned Other Assignments (by Resource/Object)		9780	22,500.82	22,500.82	0.0%
e) Unassigned/Unappropriated Reserve for Economic Uncertainties		9789	0.00	0.00	0.0%
Unassigned/Unappropriated Amount		9790	0.00	0.00	0.0%

Yolo County Office of Education Yolo County

#### Unaudited Actuals Adult Education Fund Exhibit: Restricted Balance Detail

57 10579 0000000 Form 11

		2020-21	2021-22	
Resource	Description	Unaudited Actuals	Budget	
6391	Adult Education Program	321,454.76	321,454.76	
Total, Restr	icted Balance	321,454.76	321,454.76	

Description	Resource Codes	Object Codes	2020-21 Unaudited Actuals	2021-22 Budget	Percent Difference
A. REVENUES					
1) LCFF Sources		8010-8099	0.00	0.00	0.0%
2) Federal Revenue		8100-8299	511,063.08	455,416.00	-10.9%
3) Other State Revenue		8300-8599	2,606,875.00	3,692,292.00	41.6%
4) Other Local Revenue		8600-8799	10,959.49	0.00	-100.0%
5) TOTAL, REVENUES			3,128,897.57	4,147,708.00	32.6%
B. EXPENDITURES					
1) Certificated Salaries		1000-1999	1,283,838.81	1,597,088.00	24.4%
2) Classified Salaries		2000-2999	171,781.15	199,251.00	16.0%
3) Employee Benefits		3000-3999	669,942.91	881,872.00	31.6%
4) Books and Supplies		4000-4999	167,369.30	132,680.00	-20.7%
5) Services and Other Operating Expenditures		5000-5999	423,334.19	715,668.00	69.1%
6) Capital Outlay		6000-6999	45,988.41	276,629.00	501.5%
Other Outgo (excluding Transfers of Indirect Costs)		7100-7299, 7400-7499	0.00	0.00	0.0%
8) Other Outgo - Transfers of Indirect Costs		7300-7399	259,123.73	344,520.00	33.0%
9) TOTAL, EXPENDITURES			3,021,378.50	4,147,708.00	37.3%
C. EXCESS (DEFICIENCY) OF REVENUES OVER EXPENDITURES BEFORE OTHER					
FINANCING SOURCES AND USES (A5 - B9)  D. OTHER FINANCING SOURCES/USES			107,519.07	0.00	-100.0%
1) Interfund Transfers a) Transfers In		8900-8929	0.00	0.00	0.0%
b) Transfers Out		7600-7629	0.00	0.00	0.0%
Other Sources/Uses    a) Sources		8930-8979	0.00	0.00	0.0%
b) Uses		7630-7699	0.00	0.00	0.0%
3) Contributions		8980-8999	0.00	0.00	0.0%
4) TOTAL, OTHER FINANCING SOURCES/USES			0.00	0.00	0.0%

Description	Resource Codes	Object Codes	2020-21 Unaudited Actuals	2021-22 Budget	Percent Difference
E. NET INCREASE (DECREASE) IN FUND BALANCE (C + D4)			107,519.07	0.00	-100.0%
F. FUND BALANCE, RESERVES					
1) Beginning Fund Balance					
a) As of July 1 - Unaudited		9791	447,170.54	554,689.61	24.0%
b) Audit Adjustments		9793	0.00	0.00	0.0%
c) As of July 1 - Audited (F1a + F1b)			447,170.54	554,689.61	24.0%
d) Other Restatements		9795	0.00	0.00	0.0%
e) Adjusted Beginning Balance (F1c + F1d)			447,170.54	554,689.61	24.0%
Ending Balance, June 30 (E + F1e)     Components of Ending Fund Balance			554,689.61	554,689.61	0.0%
a) Nonspendable		0744	0.00	2.22	0.00/
Revolving Cash		9711	0.00	0.00	0.0%
Stores		9712	0.00	0.00	0.0%
Prepaid Items		9713	0.00	0.00	0.0%
All Others		9719	0.00	0.00	0.0%
b) Restricted		9740	554,689.61	554,689.61	0.0%
c) Committed					
Stabilization Arrangements		9750	0.00	0.00	0.0%
Other Commitments		9760	0.00	0.00	0.0%
d) Assigned					
Other Assignments		9780	0.00	0.00	0.0%
e) Unassigned/Unappropriated					
Reserve for Economic Uncertainties		9789	0.00	0.00	0.0%
Unassigned/Unappropriated Amount		9790	0.00	0.00	0.0%

Description	Resource Codes	Object Codes	2020-21 Unaudited Actuals	2021-22 Budget	Percent Difference
G. ASSETS					
1) Cash a) in County Treasury		9110	555,765.96		
Fair Value Adjustment to Cash in County Treasur	rv	9111	0.00		
b) in Banks	y	9120	0.00		
c) in Revolving Cash Account		9130	0.00		
d) with Fiscal Agent/Trustee		9135	0.00		
e) Collections Awaiting Deposit		9140	0.00		
2) Investments		9150	0.00		
3) Accounts Receivable		9200	465,634.58		
4) Due from Grantor Government		9290	0.00		
5) Due from Other Funds		9310	904.68		
6) Stores		9320	0.00		
7) Prepaid Expenditures		9330	0.00		
8) Other Current Assets		9340	0.00		
9) TOTAL, ASSETS			1,022,305.22		
H. DEFERRED OUTFLOWS OF RESOURCES					
1) Deferred Outflows of Resources		9490	0.00		
2) TOTAL, DEFERRED OUTFLOWS			0.00		
I. LIABILITIES					
1) Accounts Payable		9500	73,874.20		
2) Due to Grantor Governments		9590	0.00		
3) Due to Other Funds		9610	162,338.81		
4) Current Loans		9640			
5) Unearned Revenue		9650	231,402.60		
6) TOTAL, LIABILITIES			467,615.61		
J. DEFERRED INFLOWS OF RESOURCES					
1) Deferred Inflows of Resources		9690	0.00		
2) TOTAL, DEFERRED INFLOWS			0.00		
K. FUND EQUITY					
Ending Fund Balance, June 30 (must agree with line F2) (G9 + H2) - (I6 + J2)			554,689.61		

Description	Resource Codes	Object Codes	2020-21 Unaudited Actuals	2021-22 Budget	Percent Difference
FEDERAL REVENUE					
Child Nutrition Programs		8220	0.00	0.00	0.0%
Interagency Contracts Between LEAs		8285	0.00	0.00	0.0%
Title I, Part A, Basic	3010	8290	0.00	0.00	0.0%
All Other Federal Revenue	All Other	8290	511,063.08	455,416.00	-10.9%
TOTAL, FEDERAL REVENUE			511,063.08	455,416.00	-10.9%
OTHER STATE REVENUE					
Child Nutrition Programs		8520	0.00	0.00	0.0%
Child Development Apportionments		8530	0.00	0.00	0.0%
Pass-Through Revenues from State Sources		8587	0.00	0.00	0.00/
State Preschool	6105	8590	2,013,107.59	2,737,967.00	0.0% 36.0%
All Other State Revenue	All Other	8590	593,767.41	954,325.00	60.7%
TOTAL, OTHER STATE REVENUE	7 til Other	0000	2,606,875.00	3,692,292.00	41.6%
OTHER LOCAL REVENUE			2,000,073.00	3,092,292.00	41.070
Other Local Revenue					
Sales					
Sale of Equipment/Supplies		8631	0.00	0.00	0.0%
Food Service Sales		8634	0.00	0.00	0.0%
Interest		8660	6,640.32	0.00	-100.0%
Net Increase (Decrease) in the Fair Value of Investment	ents	8662	0.00	0.00	0.0%
Fees and Contracts					
Child Development Parent Fees		8673	2,586.00	0.00	-100.0%
Interagency Services		8677	0.00	0.00	0.0%
All Other Fees and Contracts		8689	0.00	0.00	0.0%
Other Local Revenue					
All Other Local Revenue		8699	1,733.17	0.00	-100.0%
All Other Transfers In from All Others		8799	0.00	0.00	0.0%
TOTAL, OTHER LOCAL REVENUE			10,959.49	0.00	-100.0%
TOTAL, REVENUES			3,128,897.57	4,147,708.00	32.6%

Description	Resource Codes	Object Codes	2020-21 Unaudited Actuals	2021-22 Budget	Percent Difference
CERTIFICATED SALARIES				=g.:	
Certificated Teachers' Salaries		1100	1,036,189.29	1,258,393.00	21.4%
Certificated Pupil Support Salaries		1200	0.00	0.00	0.0%
Certificated Supervisors' and Administrators' Salaries		1300	231,807.00	239,113.00	3.2%
Other Certificated Salaries		1900	15,842.52	99,582.00	528.6%
TOTAL, CERTIFICATED SALARIES			1,283,838.81	1,597,088.00	24.4%
CLASSIFIED SALARIES			, ,		
Classified Instructional Salaries		2100	0.00	0.00	0.0%
Classified Support Salaries		2200	23,154.04	45,844.00	98.0%
Classified Supervisors' and Administrators' Salaries		2300	25,133.42	25,961.00	3.3%
Clerical, Technical and Office Salaries		2400	123,242.85	127,446.00	3.4%
Other Classified Salaries		2900	250.84	0.00	-100.0%
TOTAL, CLASSIFIED SALARIES			171,781.15	199,251.00	16.0%
EMPLOYEE BENEFITS					
STRS		3101-3102	286,937.04	290,690.00	1.3%
PERS		3201-3202	72,569.79	98,631.00	35.9%
OASDI/Medicare/Alternative		3301-3302	41,549.33	57,109.00	37.4%
Health and Welfare Benefits		3401-3402	206,261.39	367,442.00	78.1%
Unemployment Insurance		3501-3502	845.76	899.00	6.3%
Workers' Compensation		3601-3602	50,354.90	49,323.00	-2.0%
OPEB, Allocated		3701-3702	11,424.70	17,778.00	55.6%
OPEB, Active Employees		3751-3752	0.00	0.00	0.0%
Other Employee Benefits		3901-3902	0.00	0.00	0.0%
TOTAL, EMPLOYEE BENEFITS			669,942.91	881,872.00	31.6%
BOOKS AND SUPPLIES					
Approved Textbooks and Core Curricula Materials		4100	0.00	0.00	0.0%
Books and Other Reference Materials		4200	0.00	0.00	0.0%
Materials and Supplies		4300	123,484.63	81,418.00	-34.1%
Noncapitalized Equipment		4400	43,304.75	51,137.00	18.1%
Food		4700	579.92	125.00	-78.4%
TOTAL, BOOKS AND SUPPLIES			167,369.30	132,680.00	-20.7%

Description Re	source Codes Object Cod	2020-21 es Unaudited Actuals	2021-22 Budget	Percent Difference
SERVICES AND OTHER OPERATING EXPENDITURES				
Subagreements for Services	5100	40,000.00	40,000.00	0.0%
Travel and Conferences	5200	4,432.07	26,821.00	505.2%
Dues and Memberships	5300	817.50	1,049.00	28.3%
Insurance	5400-5450	0.00	0.00	0.0%
Operations and Housekeeping Services	5500	92.59	772.00	733.8%
Rentals, Leases, Repairs, and Noncapitalized Improvements	5600	1,981.52	4,384.00	121.2%
Transfers of Direct Costs	5710	0.00	0.00	0.0%
Transfers of Direct Costs - Interfund	5750	118,666.97	147,777.00	24.5%
Professional/Consulting Services and Operating Expenditures	5800	254,911.19	490,126.00	92.3%
Communications	5900	2,432.35	4,739.00	94.8%
TOTAL, SERVICES AND OTHER OPERATING EXPENDITU	RES	423,334.19	715,668.00	69.1%
CAPITAL OUTLAY				
Land	6100	0.00	0.00	0.0%
Land Improvements	6170	31,578.41	186,099.00	489.3%
Buildings and Improvements of Buildings	6200	14,410.00	90,530.00	528.2%
Equipment	6400	0.00	0.00	0.0%
Equipment Replacement	6500	0.00	0.00	0.09
Lease Assets	6600	0.00	0.00	0.00
TOTAL, CAPITAL OUTLAY		45,988.41	276,629.00	501.5%
OTHER OUTGO (excluding Transfers of Indirect Costs)				
Other Transfers Out				
All Other Transfers Out to All Others	7299	0.00	0.00	0.0%
Debt Service				
Debt Service - Interest	7438	0.00	0.00	0.0%
Other Debt Service - Principal	7439	0.00	0.00	0.0%
TOTAL, OTHER OUTGO (excluding Transfers of Indirect Cos	ts)	0.00	0.00	0.0%
OTHER OUTGO - TRANSFERS OF INDIRECT COSTS				
Transfers of Indirect Costs - Interfund	7350	259,123.73	344,520.00	33.09
TOTAL, OTHER OUTGO - TRANSFERS OF INDIRECT COS	TS	259,123.73	344,520.00	33.0%

Description	Resource Codes	Object Codes	2020-21 Unaudited Actuals	2021-22 Budget	Percent Difference
INTERFUND TRANSFERS	Resource codes	Object Codes	Unaudited Actuals	Buuget	Difference
INTERFUND TRANSFERS IN					
From: General Fund		8911	0.00	0.00	0.0%
Other Authorized Interfund Transfers In		8919	0.00	0.00	0.0%
(a) TOTAL, INTERFUND TRANSFERS IN			0.00	0.00	0.0%
INTERFUND TRANSFERS OUT					
Other Authorized Interfund Transfers Out		7619	0.00	0.00	0.0%
(b) TOTAL, INTERFUND TRANSFERS OUT			0.00	0.00	0.0%
OTHER SOURCES/USES					
SOURCES					
Long-Term Debt Proceeds					
Proceeds from Certificates of Participation		8971	0.00	0.00	0.0%
Proceeds from Leases		8972	0.00	0.00	0.0%
All Other Financing Sources		8979	0.00	0.00	0.0%
(c) TOTAL, SOURCES			0.00	0.00	0.0%
USES					
All Other Financing Uses		7699	0.00	0.00	0.0%
(d) TOTAL, USES			0.00	0.00	0.0%
CONTRIBUTIONS					
Contributions from Unrestricted Revenues		8980	0.00	0.00	0.0%
Contributions from Restricted Revenues		8990	0.00	0.00	0.0%
(e) TOTAL, CONTRIBUTIONS			0.00	0.00	0.0%
TOTAL, OTHER FINANCING SOURCES/USES (a - b + c - d + e)			0.00	0.00	0.0%

Bacarintian	Eumation Code	Object Onder	2020-21	2021-22	Percent
Description	Function Codes	Object Codes	Unaudited Actuals	Budget	Difference
A. REVENUES					
1) LCFF Sources		8010-8099	0.00	0.00	0.0%
2) Federal Revenue		8100-8299	511,063.08	455,416.00	-10.9%
3) Other State Revenue		8300-8599	2,606,875.00	3,692,292.00	41.6%
4) Other Local Revenue		8600-8799	10,959.49	0.00	-100.0%
5) TOTAL, REVENUES			3,128,897.57	4,147,708.00	32.6%
B. EXPENDITURES (Objects 1000-7999)					
1) Instruction	1000-1999		1,892,867.68	2,214,384.00	17.0%
Instruction - Related Services	2000-2999		441,348.21	783,025.00	77.4%
3) Pupil Services	3000-3999		271,746.90	349,711.00	28.7%
4) Ancillary Services	4000-4999		0.00	0.00	0.0%
5) Community Services	5000-5999		0.00	0.00	0.0%
6) Enterprise	6000-6999		0.00	0.00	0.0%
7) General Administration	7000-7999		259,123.73	344,520.00	33.0%
8) Plant Services	8000-8999		156,291.98	456,068.00	191.8%
9) Other Outgo	9000-9999	Except 7600-7699	0.00	0.00	0.0%
10) TOTAL, EXPENDITURES			3,021,378.50	4,147,708.00	37.3%
C. EXCESS (DEFICIENCY) OF REVENUES					
OVER EXPENDITURES BEFORE OTHER FINANCING SOURCES AND USES (A5 - B10)			107,519.07	0.00	-100.0%
D. OTHER FINANCING SOURCES/USES					
1) Interfund Transfers					
a) Transfers In		8900-8929	0.00	0.00	0.0%
b) Transfers Out		7600-7629	0.00	0.00	0.0%
Other Sources/Uses     a) Sources		8930-8979	0.00	0.00	0.0%
b) Uses		7630-7699	0.00	0.00	0.0%
3) Contributions		8980-8999	0.00	0.00	0.0%
4) TOTAL, OTHER FINANCING SOURCES/USES			0.00	0.00	0.0%

Description	Function Codes	Object Codes	2020-21 Unaudited Actuals	2021-22 Budget	Percent Difference
E. NET INCREASE (DECREASE) IN FUND BALANCE (C + D4)			107,519.07	0.00	-100.0%
F. FUND BALANCE, RESERVES					
1) Beginning Fund Balance					
a) As of July 1 - Unaudited		9791	447,170.54	554,689.61	24.0%
b) Audit Adjustments		9793	0.00	0.00	0.0%
c) As of July 1 - Audited (F1a + F1b)			447,170.54	554,689.61	24.0%
d) Other Restatements		9795	0.00	0.00	0.0%
e) Adjusted Beginning Balance (F1c + F1d)			447,170.54	554,689.61	24.0%
2) Ending Balance, June 30 (E + F1e)			554,689.61	554,689.61	0.0%
Components of Ending Fund Balance					
a) Nonspendable Revolving Cash		9711	0.00	0.00	0.0%
Stores		9712	0.00	0.00	0.0%
Prepaid Items		9713	0.00	0.00	0.0%
All Others		9719	0.00	0.00	0.0%
b) Restricted		9740	554,689.61	554,689.61	0.0%
c) Committed					
Stabilization Arrangements		9750	0.00	0.00	0.0%
Other Commitments (by Resource/Object)		9760	0.00	0.00	0.0%
d) Assigned Other Assignments (by Resource/Object)		9780	0.00	0.00	0.0%
e) Unassigned/Unappropriated Reserve for Economic Uncertainties		9789	0.00	0.00	0.0%
Unassigned/Unappropriated Amount		9790	0.00	0.00	0.0%

#### Unaudited Actuals Child Development Fund Exhibit: Restricted Balance Detail

57 10579 0000000 Form 12

Resource	Description	2020-21 Unaudited Actuals	2021-22 Budget
5055	Child Development: Local Planning Councils	2.09	2.09
5058	Child Development: Coronavirus Response and Relief Supple	100,878.75	100,878.75
6127	Child Development: California State Preschool Program QRIS	0.17	0.17
6130	Child Development: Center-Based Reserve Account	453,808.60	453,808.60
Total, Restri	icted Balance	554,689.61	554,689.61

Description	Resource Codes	Object Codes	2020-21 Unaudited Actuals	2021-22 Budget	Percent Difference
A. REVENUES					
1) LCFF Sources		8010-8099	0.00	0.00	0.0%
2) Federal Revenue		8100-8299	0.00	0.00	0.0%
3) Other State Revenue		8300-8599	0.00	0.00	0.0%
4) Other Local Revenue		8600-8799	749.63	0.00	-100.0%
5) TOTAL, REVENUES			749.63	0.00	-100.0%
B. EXPENDITURES					
1) Certificated Salaries		1000-1999	0.00	0.00	0.0%
2) Classified Salaries		2000-2999	0.00	0.00	0.0%
3) Employee Benefits		3000-3999	0.00	0.00	0.0%
4) Books and Supplies		4000-4999	0.00	0.00	0.0%
5) Services and Other Operating Expenditures		5000-5999	0.00	0.00	0.0%
6) Capital Outlay		6000-6999	0.00	0.00	0.0%
Other Outgo (excluding Transfers of Indirect Costs)		7100-7299, 7400-7499	0.00	0.00	0.0%
8) Other Outgo - Transfers of Indirect Costs		7300-7399	0.00	0.00	0.0%
9) TOTAL, EXPENDITURES			0.00	0.00	0.0%
C. EXCESS (DEFICIENCY) OF REVENUES OVER EXPENDITURES BEFORE OTHER FINANCING SOURCES AND USES (A5 - B9)			749.63	0.00	-100.0%
D. OTHER FINANCING SOURCES/USES			745.03	0.00	-100.070
1) Interfund Transfers					
a) Transfers In		8900-8929	0.00	0.00	0.0%
b) Transfers Out		7600-7629	0.00	0.00	0.0%
Other Sources/Uses     a) Sources		8930-8979	0.00	0.00	0.0%
b) Uses		7630-7699	0.00	0.00	0.0%
3) Contributions		8980-8999	0.00	0.00	0.0%
4) TOTAL, OTHER FINANCING SOURCES/USES			0.00	0.00	0.0%

Description	Resource Codes	Object Codes	2020-21 Unaudited Actuals	2021-22 Budget	Percent Difference
E. NET INCREASE (DECREASE) IN FUND BALANCE (C + D4)			749.63	0.00	-100.0%
F. FUND BALANCE, RESERVES					
1) Beginning Fund Balance					
a) As of July 1 - Unaudited		9791	71,549.50	72,299.13	1.0%
b) Audit Adjustments		9793	0.00	0.00	0.0%
c) As of July 1 - Audited (F1a + F1b)			71,549.50	72,299.13	1.0%
d) Other Restatements		9795	0.00	0.00	0.0%
e) Adjusted Beginning Balance (F1c + F1d)			71,549.50	72,299.13	1.0%
2) Ending Balance, June 30 (E + F1e) Components of Ending Fund Balance			72,299.13	72,299.13	0.0%
a) Nonspendable					
Revolving Cash		9711	0.00	0.00	0.0%
Stores		9712	0.00	0.00	0.0%
Prepaid Items		9713	0.00	0.00	0.0%
All Others		9719	0.00	0.00	0.0%
b) Restricted		9740	72,299.13	72,299.13	0.0%
c) Committed Stabilization Arrangements		9750	0.00	0.00	0.0%
Other Commitments		9760	0.00	0.00	0.0%
d) Assigned Other Assignments		9780	0.00	0.00	0.0%
e) Unassigned/Unappropriated Reserve for Economic Uncertainties		9789	0.00	0.00	0.0%
Unassigned/Unappropriated Amount		9790	0.00	0.00	0.0%

Description	Resource Codes	Object Codes	2020-21 Unaudited Actuals	2021-22 Budget	Percent Difference
G. ASSETS					
Cash     a) in County Treasury		9110	72,299.13		
Fair Value Adjustment to Cash in County Treasury		9111	0.00		
b) in Banks		9120	0.00		
c) in Revolving Cash Account		9130	0.00		
d) with Fiscal Agent/Trustee		9135	0.00		
e) Collections Awaiting Deposit		9140	0.00		
2) Investments		9150	0.00		
3) Accounts Receivable		9200	0.00		
4) Due from Grantor Government		9290	0.00		
5) Due from Other Funds		9310	0.00		
6) Stores		9320	0.00		
7) Prepaid Expenditures		9330	0.00		
8) Other Current Assets		9340	0.00		
9) TOTAL, ASSETS			72,299.13		
H. DEFERRED OUTFLOWS OF RESOURCES					
1) Deferred Outflows of Resources		9490	0.00		
2) TOTAL, DEFERRED OUTFLOWS			0.00		
. LIABILITIES					
1) Accounts Payable		9500	0.00		
2) Due to Grantor Governments		9590	0.00		
3) Due to Other Funds		9610	0.00		
4) Current Loans		9640			
5) Unearned Revenue		9650	0.00		
6) TOTAL, LIABILITIES		0000	0.00		
J. DEFERRED INFLOWS OF RESOURCES			0.00		
Deferred Inflows of Resources		0600	0.00		
		9690	0.00		
2) TOTAL, DEFERRED INFLOWS			0.00		
K. FUND EQUITY					
Ending Fund Balance, June 30 (must agree with line F2) (G9 + H2) - (I6 + J2)			72,299.13		

Description	Resource Codes	Object Codes	2020-21 Unaudited Actuals	2021-22 Budget	Percent Difference
FEDERAL REVENUE					
Child Nutrition Programs		8220	0.00	0.00	0.0%
Donated Food Commodities		8221	0.00	0.00	0.0%
All Other Federal Revenue		8290	0.00	0.00	0.0%
TOTAL, FEDERAL REVENUE			0.00	0.00	0.0%
OTHER STATE REVENUE					
Child Nutrition Programs		8520	0.00	0.00	0.0%
All Other State Revenue		8590	0.00	0.00	0.0%
TOTAL, OTHER STATE REVENUE			0.00	0.00	0.0%
OTHER LOCAL REVENUE					
Other Local Revenue					
Sales Sale of Equipment/Supplies		8631	0.00	0.00	0.0%
Food Service Sales		8634	0.00	0.00	0.0%
Leases and Rentals		8650	0.00	0.00	0.0%
Interest		8660	749.63	0.00	-100.0%
Net Increase (Decrease) in the Fair Value of Investment	s	8662	0.00	0.00	0.0%
Fees and Contracts					
Interagency Services		8677	0.00	0.00	0.0%
Other Local Revenue					
All Other Local Revenue		8699	0.00	0.00	0.0%
TOTAL, OTHER LOCAL REVENUE			749.63	0.00	-100.0%
TOTAL, REVENUES			749.63	0.00	-100.0%

			2020-21	2021-22	Percent
Description	Resource Codes	Object Codes	Unaudited Actuals	Budget	Difference
CERTIFICATED SALARIES					
Certificated Supervisors' and Administrators' Salaries		1300	0.00	0.00	0.0%
Other Certificated Salaries		1900	0.00	0.00	0.0%
TOTAL, CERTIFICATED SALARIES			0.00	0.00	0.0%
CLASSIFIED SALARIES					
Classified Support Salaries		2200	0.00	0.00	0.0%
Classified Supervisors' and Administrators' Salaries		2300	0.00	0.00	0.0%
Clerical, Technical and Office Salaries		2400	0.00	0.00	0.0%
Other Classified Salaries		2900	0.00	0.00	0.0%
TOTAL, CLASSIFIED SALARIES			0.00	0.00	0.0%
EMPLOYEE BENEFITS					
STRS		3101-3102	0.00	0.00	0.0%
PERS		3201-3202	0.00	0.00	0.0%
OASDI/Medicare/Alternative		3301-3302	0.00	0.00	0.0%
Health and Welfare Benefits		3401-3402	0.00	0.00	0.0%
Unemployment Insurance		3501-3502	0.00	0.00	0.0%
Workers' Compensation		3601-3602	0.00	0.00	0.0%
OPEB, Allocated		3701-3702	0.00	0.00	0.0%
OPEB, Active Employees		3751-3752	0.00	0.00	0.0%
Other Employee Benefits		3901-3902	0.00	0.00	0.0%
TOTAL, EMPLOYEE BENEFITS			0.00	0.00	0.0%
BOOKS AND SUPPLIES					
Books and Other Reference Materials		4200	0.00	0.00	0.0%
Materials and Supplies		4300	0.00	0.00	0.0%
Noncapitalized Equipment		4400	0.00	0.00	0.0%
Food		4700	0.00	0.00	0.0%
TOTAL, BOOKS AND SUPPLIES			0.00	0.00	0.09

Description F	Resource Codes Object Codes	2020-21 Unaudited Actuals	2021-22 Budget	Percent Difference
SERVICES AND OTHER OPERATING EXPENDITURES			-	
Subagreements for Services	5100	0.00	0.00	0.09
Travel and Conferences	5200	0.00	0.00	0.09
Dues and Memberships	5300	0.00	0.00	0.0
Insurance	5400-5450	0.00	0.00	0.0
Operations and Housekeeping Services	5500	0.00	0.00	0.09
Rentals, Leases, Repairs, and Noncapitalized Improvements	s 5600	0.00	0.00	0.00
Transfers of Direct Costs	5710	0.00	0.00	0.0
Transfers of Direct Costs - Interfund	5750	0.00	0.00	0.0
Professional/Consulting Services and Operating Expenditures	5800	0.00	0.00	0.0
Communications	5900	0.00	0.00	0.0
TOTAL, SERVICES AND OTHER OPERATING EXPENDIT	URES	0.00	0.00	0.0
CAPITAL OUTLAY				
Buildings and Improvements of Buildings	6200	0.00	0.00	0.0
Equipment	6400	0.00	0.00	0.0
Equipment Replacement	6500	0.00	0.00	0.0
Lease Assets	6600	0.00	0.00	0.0
TOTAL, CAPITAL OUTLAY		0.00	0.00	0.0
OTHER OUTGO (excluding Transfers of Indirect Costs)				
Debt Service				
Debt Service - Interest	7438	0.00	0.00	0.0
Other Debt Service - Principal	7439	0.00	0.00	0.00
TOTAL, OTHER OUTGO (excluding Transfers of Indirect C	osts)	0.00	0.00	0.0
OTHER OUTGO - TRANSFERS OF INDIRECT COSTS				
Transfers of Indirect Costs - Interfund	7350	0.00	0.00	0.0
TOTAL, OTHER OUTGO - TRANSFERS OF INDIRECT CO	OSTS	0.00	0.00	0.0

Description	Resource Codes	Object Codes	2020-21 Unaudited Actuals	2021-22 Budget	Percent Difference
INTERFUND TRANSFERS					
INTERFUND TRANSFERS IN					
From: General Fund		8916	0.00	0.00	0.0%
Other Authorized Interfund Transfers In		8919	0.00	0.00	0.0%
(a) TOTAL, INTERFUND TRANSFERS IN			0.00	0.00	0.0%
INTERFUND TRANSFERS OUT					
Other Authorized Interfund Transfers Out		7619	0.00	0.00	0.0%
(b) TOTAL, INTERFUND TRANSFERS OUT			0.00	0.00	0.0%
OTHER SOURCES/USES					
SOURCES					
Long-Term Debt Proceeds					
Proceeds from Leases		8972	0.00	0.00	0.0%
All Other Financing Sources		8979	0.00	0.00	0.0%
(c) TOTAL, SOURCES			0.00	0.00	0.0%
USES					
All Other Financing Uses		7699	0.00	0.00	0.0%
(d) TOTAL, USES			0.00	0.00	0.0%
CONTRIBUTIONS					
Contributions from Unrestricted Revenues		8980	0.00	0.00	0.0%
Contributions from Restricted Revenues		8990	0.00	0.00	0.0%
(e) TOTAL, CONTRIBUTIONS			0.00	0.00	0.0%
TOTAL, OTHER FINANCING SOURCES/USES (a - b + c - d + e)			0.00	0.00	0.0%

			2020-21	2021-22	Percent
<u>Description</u>	Function Codes	Object Codes	Unaudited Actuals	Budget	Difference
A. REVENUES					
1) LCFF Sources		8010-8099	0.00	0.00	0.0%
2) Federal Revenue		8100-8299	0.00	0.00	0.0%
3) Other State Revenue		8300-8599	0.00	0.00	0.0%
4) Other Local Revenue		8600-8799	749.63	0.00	-100.0%
5) TOTAL, REVENUES			749.63	0.00	-100.0%
B. EXPENDITURES (Objects 1000-7999)					
1) Instruction	1000-1999		0.00	0.00	0.0%
2) Instruction - Related Services	2000-2999		0.00	0.00	0.0%
3) Pupil Services	3000-3999		0.00	0.00	0.0%
4) Ancillary Services	4000-4999		0.00	0.00	0.0%
5) Community Services	5000-5999		0.00	0.00	0.0%
6) Enterprise	6000-6999		0.00	0.00	0.0%
7) General Administration	7000-7999		0.00	0.00	0.0%
8) Plant Services	8000-8999		0.00	0.00	0.0%
9) Other Outgo	9000-9999	Except 7600-7699	0.00	0.00	0.0%
10) TOTAL, EXPENDITURES			0.00	0.00	0.0%
C. EXCESS (DEFICIENCY) OF REVENUES					
OVER EXPENDITURES BEFORE OTHER FINANCING SOURCES AND USES (A5 - B10)			749.63	0.00	-100.0%
D. OTHER FINANCING SOURCES/USES					
1) Interfund Transfers					
a) Transfers In		8900-8929	0.00	0.00	0.0%
b) Transfers Out		7600-7629	0.00	0.00	0.0%
Other Sources/Uses     a) Sources		8930-8979	0.00	0.00	0.0%
b) Uses		7630-7699	0.00	0.00	0.0%
3) Contributions		8980-8999	0.00	0.00	0.0%
4) TOTAL, OTHER FINANCING SOURCES/USES			0.00	0.00	0.0%

Description	Function Codes	Object Codes	2020-21 Unaudited Actuals	2021-22 Budget	Percent Difference
E. NET INCREASE (DECREASE) IN FUND BALANCE (C + D4)			749.63	0.00	-100.0%
F. FUND BALANCE, RESERVES					
1) Beginning Fund Balance					
a) As of July 1 - Unaudited		9791	71,549.50	72,299.13	1.0%
b) Audit Adjustments		9793	0.00	0.00	0.0%
c) As of July 1 - Audited (F1a + F1b)			71,549.50	72,299.13	1.0%
d) Other Restatements		9795	0.00	0.00	0.0%
e) Adjusted Beginning Balance (F1c + F1d)			71,549.50	72,299.13	1.0%
2) Ending Balance, June 30 (E + F1e)			72,299.13	72,299.13	0.0%
Components of Ending Fund Balance a) Nonspendable					
Revolving Cash		9711	0.00	0.00	0.0%
Stores		9712	0.00	0.00	0.0%
Prepaid Items		9713	0.00	0.00	0.0%
All Others		9719	0.00	0.00	0.0%
b) Restricted		9740	72,299.13	72,299.13	0.0%
c) Committed Stabilization Arrangements		9750	0.00	0.00	0.0%
Other Commitments (by Resource/Object)		9760	0.00	0.00	0.0%
d) Assigned Other Assignments (by Resource/Object)		9780	0.00	0.00	0.0%
e) Unassigned/Unappropriated Reserve for Economic Uncertainties		9789	0.00	0.00	0.0%
Unassigned/Unappropriated Amount		9790	0.00	0.00	0.0%

57 10579 0000000 Form 13

		2020-21	2021-22
Resource	Description	Unaudited Actuals	Budget
5320	Child Nutrition: Child Care Food Program (CCFP) Claims-Cen	71,915.60	71,915.60
5340	Child Nutrition: CCFP Cash in Lieu of Commodities	383.53	383.53
Total, Restri	icted Balance	72,299.13	72,299.13

Description	Resource Codes	Object Codes	2020-21 Unaudited Actuals	2021-22 Budget	Percent Difference
A. REVENUES					
1) LCFF Sources		8010-8099	175,000.00	175,000.00	0.0%
2) Federal Revenue		8100-8299	0.00	0.00	0.0%
3) Other State Revenue		8300-8599	0.00	0.00	0.0%
4) Other Local Revenue		8600-8799	16,990.36	11,909.00	-29.9%
5) TOTAL, REVENUES			191,990.36	186,909.00	-2.6%
B. EXPENDITURES					
1) Certificated Salaries		1000-1999	0.00	0.00	0.0%
2) Classified Salaries		2000-2999	0.00	0.00	0.0%
3) Employee Benefits		3000-3999	0.00	0.00	0.0%
4) Books and Supplies		4000-4999	0.00	0.00	0.0%
5) Services and Other Operating Expenditures		5000-5999	0.00	10,000.00	New
6) Capital Outlay		6000-6999	156,128.81	281,200.00	80.1%
Other Outgo (excluding Transfers of Indirect Costs)		7100-7299, 7400-7499	0.00	0.00	0.0%
8) Other Outgo - Transfers of Indirect Costs		7300-7399	0.00	0.00	0.0%
9) TOTAL, EXPENDITURES			156,128.81	291,200.00	86.5%
C. EXCESS (DEFICIENCY) OF REVENUES OVER EXPENDITURES BEFORE OTHER			05 004 55	(10.1.00.1.00)	200 201
FINANCING SOURCES AND USES (A5 - B9)  D. OTHER FINANCING SOURCES/USES			35,861.55	(104,291.00)	-390.8%
1) Interfund Transfers					
a) Transfers In		8900-8929	0.00	0.00	0.0%
b) Transfers Out		7600-7629	0.00	0.00	0.0%
Other Sources/Uses    a) Sources		8930-8979	0.00	0.00	0.0%
b) Uses		7630-7699	0.00	0.00	0.0%
3) Contributions		8980-8999	0.00	0.00	0.0%
4) TOTAL, OTHER FINANCING SOURCES/USES			0.00	0.00	0.0%

Description	Resource Codes	Object Codes	2020-21 Unaudited Actuals	2021-22 Budget	Percent Difference
E. NET INCREASE (DECREASE) IN FUND BALANCE (C + D4)			35,861.55	(104,291.00)	-390.8%
F. FUND BALANCE, RESERVES					
Beginning Fund Balance     a) As of July 1 - Unaudited		9791	1,719,176.52	1,755,038.07	2.1%
b) Audit Adjustments		9793	0.00	0.00	0.0%
c) As of July 1 - Audited (F1a + F1b)			1,719,176.52	1,755,038.07	2.1%
d) Other Restatements		9795	0.00	0.00	0.0%
e) Adjusted Beginning Balance (F1c + F1d)			1,719,176.52	1,755,038.07	2.1%
Ending Balance, June 30 (E + F1e)     Components of Ending Fund Balance     a) Nonspendable			1,755,038.07	1,650,747.07	-5.9%
Revolving Cash		9711	0.00	0.00	0.0%
Stores		9712	0.00	0.00	0.0%
Prepaid Items		9713	0.00	0.00	0.0%
All Others		9719	0.00	0.00	0.0%
b) Restricted		9740	0.00	0.00	0.0%
c) Committed Stabilization Arrangements		9750	0.00	0.00	0.0%
Other Commitments		9760	0.00	0.00	0.0%
d) Assigned Other Assignments		9780	1,755,038.07	1,650,747.07	-5.9%
e) Unassigned/Unappropriated Reserve for Economic Uncertainties		9789	0.00	0.00	0.0%
Unassigned/Unappropriated Amount		9790	0.00	0.00	0.0%

Description	Resource Codes	Object Codes	2020-21 Unaudited Actuals	2021-22 Budget	Percent Difference
G. ASSETS	Resource Codes	Object Codes	Ollaudited Actuals	Buuget	Difference
1) Cash					
a) in County Treasury		9110	1,580,038.07		
1) Fair Value Adjustment to Cash in County Treasury		9111	0.00		
b) in Banks		9120	0.00		
c) in Revolving Cash Account		9130	0.00		
d) with Fiscal Agent/Trustee		9135	0.00		
e) Collections Awaiting Deposit		9140	0.00		
2) Investments		9150	0.00		
3) Accounts Receivable		9200	0.00		
4) Due from Grantor Government		9290	0.00		
5) Due from Other Funds		9310	175,000.00		
6) Stores		9320	0.00		
7) Prepaid Expenditures		9330	0.00		
8) Other Current Assets		9340	0.00		
9) TOTAL, ASSETS			1,755,038.07		
H. DEFERRED OUTFLOWS OF RESOURCES					
1) Deferred Outflows of Resources		9490	0.00		
2) TOTAL, DEFERRED OUTFLOWS			0.00		
I. LIABILITIES					
1) Accounts Payable		9500	0.00		
2) Due to Grantor Governments		9590	0.00		
3) Due to Other Funds		9610	0.00		
4) Current Loans		9640			
5) Unearned Revenue		9650	0.00		
6) TOTAL, LIABILITIES			0.00		
J. DEFERRED INFLOWS OF RESOURCES	_				
1) Deferred Inflows of Resources		9690	0.00		
2) TOTAL, DEFERRED INFLOWS			0.00		
K. FUND EQUITY			2.20		
Ending Fund Balance, June 30 (must agree with line F2) (G9 + H2) - (I6 + J2)			1,755,038.07		

Description	Resource Codes	Object Codes	2020-21 Unaudited Actuals	2021-22 Budget	Percent Difference
LCFF SOURCES					
LCFF Transfers					
LCFF Transfers - Current Year		8091	175,000.00	175,000.00	0.0%
LCFF/Revenue Limit Transfers - Prior Years		8099	0.00	0.00	0.0%
TOTAL, LCFF SOURCES			175,000.00	175,000.00	0.0%
OTHER STATE REVENUE					
All Other State Revenue		8590	0.00	0.00	0.0%
TOTAL, OTHER STATE REVENUE			0.00	0.00	0.0%
OTHER LOCAL REVENUE					
Other Local Revenue					
Community Redevelopment Funds Not Subject to LCFF Deduction		8625	0.00	0.00	0.0%
Sales Sale of Equipment/Supplies		8631	0.00	0.00	0.0%
Interest		8660	16,990.36	11,909.00	-29.9%
Net Increase (Decrease) in the Fair Value of Investments	3	8662	0.00	0.00	0.0%
Other Local Revenue					
All Other Local Revenue		8699	0.00	0.00	0.0%
All Other Transfers In from All Others		8799	0.00	0.00	0.0%
TOTAL, OTHER LOCAL REVENUE			16,990.36	11,909.00	-29.9%
TOTAL, REVENUES			191,990.36	186,909.00	-2.6%

Description	Resource Codes	Object Codes	2020-21 Unaudited Actuals	2021-22 Budget	Percent Difference
CLASSIFIED SALARIES					
Classified Support Salaries		2200	0.00	0.00	0.0%
Other Classified Salaries		2900	0.00	0.00	0.0%
TOTAL, CLASSIFIED SALARIES		2000	0.00	0.00	0.0%
EMPLOYEE BENEFITS			0.00	0.00	0.070
STRS		3101-3102	0.00	0.00	0.0%
PERS		3201-3202	0.00	0.00	0.0%
OASDI/Medicare/Alternative		3301-3302	0.00	0.00	0.0%
Health and Welfare Benefits		3401-3402	0.00	0.00	0.0%
Unemployment Insurance		3501-3502	0.00	0.00	0.0%
Workers' Compensation		3601-3602	0.00	0.00	0.0%
OPEB, Allocated		3701-3702	0.00	0.00	0.0%
OPEB, Active Employees		3751-3752	0.00	0.00	0.0%
Other Employee Benefits		3901-3902	0.00	0.00	0.0%
TOTAL, EMPLOYEE BENEFITS			0.00	0.00	0.0%
BOOKS AND SUPPLIES					
Books and Other Reference Materials		4200	0.00	0.00	0.0%
Materials and Supplies		4300	0.00	0.00	0.0%
Noncapitalized Equipment		4400	0.00	0.00	0.0%
TOTAL, BOOKS AND SUPPLIES			0.00	0.00	0.0%

			2020-21	2021-22	Percent
Description	Resource Codes	Object Codes	Unaudited Actuals	Budget	Difference
SERVICES AND OTHER OPERATING EXPENDITURES					
Subagreements for Services		5100	0.00	0.00	0.0%
Travel and Conferences		5200	0.00	0.00	0.0%
Rentals, Leases, Repairs, and Noncapitalized Improvemen	ts	5600	0.00	10,000.00	New
Transfers of Direct Costs		5710	0.00	0.00	0.0%
Transfers of Direct Costs - Interfund		5750	0.00	0.00	0.0%
Professional/Consulting Services and Operating Expenditures		5800	0.00	0.00	0.0%
TOTAL, SERVICES AND OTHER OPERATING EXPENDI	TURES		0.00	10,000.00	New
CAPITAL OUTLAY					
Land Improvements		6170	23,500.00	0.00	-100.0%
Buildings and Improvements of Buildings		6200	132,628.81	281,200.00	112.0%
Equipment		6400	0.00	0.00	0.0%
Equipment Replacement		6500	0.00	0.00	0.0%
Lease Assets		6600	0.00	0.00	0.0%
TOTAL, CAPITAL OUTLAY			156,128.81	281,200.00	80.1%
OTHER OUTGO (excluding Transfers of Indirect Costs)					
Debt Service					
Debt Service - Interest		7438	0.00	0.00	0.0%
Other Debt Service - Principal		7439	0.00	0.00	0.0%
TOTAL, OTHER OUTGO (excluding Transfers of Indirect C	Costs)		0.00	0.00	0.0%
TOTAL, EXPENDITURES			156,128.81	291,200.00	86.5%

Description	Resource Codes	Object Codes	2020-21 Unaudited Actuals	2021-22 Budget	Percent Difference
INTERFUND TRANSFERS					
INTERFUND TRANSFERS IN					
Other Authorized Interfund Transfers In		8919	0.00	0.00	0.0%
(a) TOTAL, INTERFUND TRANSFERS IN			0.00	0.00	0.0%
INTERFUND TRANSFERS OUT					
Other Authorized Interfund Transfers Out		7619	0.00	0.00	0.0%
(b) TOTAL, INTERFUND TRANSFERS OUT			0.00	0.00	0.0%
OTHER SOURCES/USES					
SOURCES					
Long-Term Debt Proceeds					
Proceeds from Leases		8972	0.00	0.00	0.0%
All Other Financing Sources		8979	0.00	0.00	0.0%
(c) TOTAL, SOURCES			0.00	0.00	0.0%
USES					
All Other Financing Uses		7699	0.00	0.00	0.0%
(d) TOTAL, USES			0.00	0.00	0.0%
CONTRIBUTIONS					
Contributions from Unrestricted Revenues		8980	0.00	0.00	0.0%
Contributions from Restricted Revenues		8990	0.00	0.00	0.0%
(e) TOTAL, CONTRIBUTIONS			0.00	0.00	0.0%
TOTAL, OTHER FINANCING SOURCES/USES					
(a - b + c - d + e)			0.00	0.00	0.0%

Description	Function Codes	Object Codes	2020-21 Unaudited Actuals	2021-22 Budget	Percent Difference
A. REVENUES					
1) LCFF Sources		8010-8099	175,000.00	175,000.00	0.0%
2) Federal Revenue		8100-8299	0.00	0.00	0.0%
3) Other State Revenue		8300-8599	0.00	0.00	0.0%
4) Other Local Revenue		8600-8799	16,990.36	11,909.00	-29.9%
5) TOTAL, REVENUES			191,990.36	186,909.00	-2.6%
B. EXPENDITURES (Objects 1000-7999)					
1) Instruction	1000-1999		0.00	0.00	0.0%
2) Instruction - Related Services	2000-2999		0.00	0.00	0.0%
3) Pupil Services	3000-3999		0.00	0.00	0.0%
4) Ancillary Services	4000-4999		0.00	0.00	0.0%
5) Community Services	5000-5999		0.00	0.00	0.0%
6) Enterprise	6000-6999		0.00	0.00	0.0%
7) General Administration	7000-7999		0.00	0.00	0.0%
8) Plant Services	8000-8999		156,128.81	291,200.00	86.5%
9) Other Outgo	9000-9999	Except 7600-7699	0.00	0.00	0.0%
10) TOTAL, EXPENDITURES			156,128.81	291,200.00	86.5%
C. EXCESS (DEFICIENCY) OF REVENUES					
OVER EXPENDITURES BEFORE OTHER FINANCING SOURCES AND USES (A5 - B10)			35,861.55	(104,291.00)	-390.8%
D. OTHER FINANCING SOURCES/USES					
1) Interfund Transfers					
a) Transfers In		8900-8929	0.00	0.00	0.0%
b) Transfers Out		7600-7629	0.00	0.00	0.0%
Other Sources/Uses     a) Sources		8930-8979	0.00	0.00	0.0%
b) Uses		7630-7699	0.00	0.00	0.0%
3) Contributions		8980-8999	0.00	0.00	0.0%
4) TOTAL, OTHER FINANCING SOURCES/USES			0.00	0.00	0.0%

Description	Function Codes	Object Codes	2020-21 Unaudited Actuals	2021-22 Budget	Percent Difference
E. NET INCREASE (DECREASE) IN FUND BALANCE (C + D4)			35,861.55	(104,291.00)	-390.8%
F. FUND BALANCE, RESERVES					
1) Beginning Fund Balance					
a) As of July 1 - Unaudited		9791	1,719,176.52	1,755,038.07	2.1%
b) Audit Adjustments		9793	0.00	0.00	0.0%
c) As of July 1 - Audited (F1a + F1b)			1,719,176.52	1,755,038.07	2.1%
d) Other Restatements		9795	0.00	0.00	0.0%
e) Adjusted Beginning Balance (F1c + F1d)			1,719,176.52	1,755,038.07	2.1%
2) Ending Balance, June 30 (E + F1e)			1,755,038.07	1,650,747.07	-5.9%
Components of Ending Fund Balance a) Nonspendable					
Revolving Cash		9711	0.00	0.00	0.0%
Stores		9712	0.00	0.00	0.0%
Prepaid Items		9713	0.00	0.00	0.0%
All Others		9719	0.00	0.00	0.0%
b) Restricted		9740	0.00	0.00	0.0%
c) Committed Stabilization Arrangements		9750	0.00	0.00	0.0%
Other Commitments (by Resource/Object)		9760	0.00	0.00	0.0%
d) Assigned Other Assignments (by Resource/Object)		9780	1,755,038.07	1,650,747.07	-5.9%
e) Unassigned/Unappropriated Reserve for Economic Uncertainties		9789	0.00	0.00	0.0%
Unassigned/Unappropriated Amount		9790	0.00	0.00	0.0%

#### Unaudited Actuals Deferred Maintenance Fund Exhibit: Restricted Balance Detail

Resource Description	2020-21 Unaudited Actuals	2021-22 Budget
Total, Restricted Balance	0.00	0.00

Description	Resource Codes Ob	ject Codes	2020-21 Unaudited Actuals	2021-22 Budget	Percent Difference
A. REVENUES					
1) LCFF Sources	8	3010-8099	0.00	0.00	0.0%
2) Federal Revenue	8	3100-8299	0.00	0.00	0.0%
3) Other State Revenue	8	3300-8599	0.00	0.00	0.0%
4) Other Local Revenue	8	3600-8799	7,488.96	1,096.00	-85.4%
5) TOTAL, REVENUES			7,488.96	1,096.00	-85.4%
B. EXPENDITURES					
1) Certificated Salaries	1	000-1999	0.00	0.00	0.0%
2) Classified Salaries	2	2000-2999	0.00	0.00	0.0%
3) Employee Benefits	3	3000-3999	0.00	0.00	0.0%
4) Books and Supplies	4	1000-4999	0.00	0.00	0.0%
5) Services and Other Operating Expenditures		5000-5999	0.00	0.00	0.0%
6) Capital Outlay		6000-6999	0.00	0.00	0.0%
7) Other Outgo (excluding Transfers of Indirect		100-7299,			
Costs)		400-7499	0.00	0.00	0.0%
8) Other Outgo - Transfers of Indirect Costs	7	300-7399	0.00	0.00	0.0%
9) TOTAL, EXPENDITURES			0.00	0.00	0.0%
C. EXCESS (DEFICIENCY) OF REVENUES					
OVER EXPENDITURES BEFORE OTHER FINANCING SOURCES AND USES (A5 - B9)			7,488.96	1,096.00	-85.4%
D. OTHER FINANCING SOURCES/USES					
1) Interfund Transfers					
a) Transfers In	8	3900-8929	158,631.74	0.00	-100.0%
b) Transfers Out	7	7600-7629	0.00	0.00	0.0%
Other Sources/Uses     a) Sources	8	3930-8979	0.00	0.00	0.0%
b) Uses		7630-7699	0.00	0.00	0.0%
3) Contributions		3980-8999	0.00	0.00	0.0%
4) TOTAL, OTHER FINANCING SOURCES/USES	, and the second se		158,631.74	0.00	-100.0%

Description	Resource Codes	Object Codes	2020-21 Unaudited Actuals	2021-22 Budget	Percent Difference
E. NET INCREASE (DECREASE) IN FUND BALANCE (C + D4)			166,120.70	1,096.00	-99.3%
F. FUND BALANCE, RESERVES					
1) Beginning Fund Balance					
a) As of July 1 - Unaudited		9791	723,867.65	889,988.35	22.9%
b) Audit Adjustments		9793	0.00	0.00	0.0%
c) As of July 1 - Audited (F1a + F1b)			723,867.65	889,988.35	22.9%
d) Other Restatements		9795	0.00	0.00	0.0%
e) Adjusted Beginning Balance (F1c + F1d)			723,867.65	889,988.35	22.9%
2) Ending Balance, June 30 (E + F1e) Components of Ending Fund Balance			889,988.35	891,084.35	0.1%
a) Nonspendable					
Revolving Cash		9711	0.00	0.00	0.0%
Stores		9712	0.00	0.00	0.0%
Prepaid Items		9713	0.00	0.00	0.0%
All Others		9719	0.00	0.00	0.0%
b) Restricted		9740	0.00	0.00	0.0%
c) Committed Stabilization Arrangements		9750	0.00	0.00	0.0%
Other Commitments		9760	0.00	0.00	0.0%
d) Assigned Other Assignments		9780	889,988.35	891,084.35	0.1%
e) Unassigned/Unappropriated Reserve for Economic Uncertainties		9789	0.00	0.00	0.0%
Unassigned/Unappropriated Amount		9790	0.00	0.00	0.0%

Description	Resource Codes	Object Codes	2020-21 Unaudited Actuals	2021-22 Budget	Percent Difference
G. ASSETS					
1) Cash a) in County Treasury		9110	731,356.61		
Transport Transport     T	rv.	9111	0.00		
b) in Banks	· y	9120	0.00		
c) in Revolving Cash Account		9130	0.00		
		9135	0.00		
d) with Fiscal Agent/Trustee					
e) Collections Awaiting Deposit		9140	0.00		
2) Investments		9150	0.00		
3) Accounts Receivable		9200	0.00		
Due from Grantor Government		9290	0.00		
5) Due from Other Funds		9310	158,631.74		
6) Stores		9320	0.00		
7) Prepaid Expenditures		9330	0.00		
8) Other Current Assets		9340	0.00		
9) TOTAL, ASSETS			889,988.35		
H. DEFERRED OUTFLOWS OF RESOURCES					
1) Deferred Outflows of Resources		9490	0.00		
2) TOTAL, DEFERRED OUTFLOWS			0.00		
I. LIABILITIES					
1) Accounts Payable		9500	0.00		
2) Due to Grantor Governments		9590	0.00		
3) Due to Other Funds		9610	0.00		
4) Current Loans		9640			
5) Unearned Revenue		9650	0.00		
6) TOTAL, LIABILITIES			0.00		
J. DEFERRED INFLOWS OF RESOURCES					
Deferred Inflows of Resources		9690	0.00		
2) TOTAL, DEFERRED INFLOWS			0.00		
K. FUND EQUITY					
Ending Fund Balance, June 30					
(must agree with line F2) (G9 + H2) - (I6 + J2)			889,988.35		

### Unaudited Actuals Special Reserve Fund for Postemployment Benefits Expenditures by Object

Description	Resource Codes	Object Codes	2020-21 Unaudited Actuals	2021-22 Budget	Percent Difference
OTHER LOCAL REVENUE	Resource Codes	Object Codes	Onaudited Actuals	Buuget	Difference
OTHER LOCAL REVENUE					
Other Local Revenue					
Interest		8660	7,488.96	1,096.00	-85.4%
Net Increase (Decrease) in the Fair Value of Investments		8662	0.00	0.00	0.0%
TOTAL, OTHER LOCAL REVENUE			7,488.96	1,096.00	-85.4%
TOTAL, REVENUES			7,488.96	1,096.00	-85.4%

Description	Resource Codes	Object Codes	2020-21 Unaudited Actuals	2021-22 Budget	Percent Difference
INTERFUND TRANSFERS					
INTERFUND TRANSFERS IN					
From: General Fund/CSSF		8912	26,256.24	0.00	-100.0%
Other Authorized Interfund Transfers In		8919	132,375.50	0.00	-100.0%
(a) TOTAL, INTERFUND TRANSFERS IN			158,631.74	0.00	-100.0%
INTERFUND TRANSFERS OUT					
To: General Fund/CSSF		7612	0.00	0.00	0.0%
To: State School Building Fund/ County School Facilities Fund		7613	0.00	0.00	0.0%
Other Authorized Interfund Transfers Out		7619	0.00	0.00	0.0%
(b) TOTAL, INTERFUND TRANSFERS OUT			0.00	0.00	0.0%
CONTRIBUTIONS					
Contributions from Restricted Revenues		8990	0.00	0.00	0.0%
(e) TOTAL, CONTRIBUTIONS			0.00	0.00	0.0%
TOTAL, OTHER FINANCING SOURCES/USES (a-b+e)			158,631.74	0.00	-100.0%

Description	Function Codes	Object Codes	2020-21 Unaudited Actuals	2021-22 Budget	Percent Difference
A. REVENUES		•			
1) LCFF Sources		8010-8099	0.00	0.00	0.0%
2) Federal Revenue		8100-8299	0.00	0.00	0.0%
3) Other State Revenue		8300-8599	0.00	0.00	0.0%
4) Other Local Revenue		8600-8799	7,488.96	1,096.00	-85.4%
5) TOTAL, REVENUES			7,488.96	1,096.00	-85.4%
B. EXPENDITURES (Objects 1000-7999)					
1) Instruction	1000-1999		0.00	0.00	0.0%
2) Instruction - Related Services	2000-2999		0.00	0.00	0.0%
3) Pupil Services	3000-3999		0.00	0.00	0.0%
4) Ancillary Services	4000-4999		0.00	0.00	0.0%
5) Community Services	5000-5999		0.00	0.00	0.0%
6) Enterprise	6000-6999		0.00	0.00	0.0%
7) General Administration	7000-7999		0.00	0.00	0.0%
8) Plant Services	8000-8999		0.00	0.00	0.0%
9) Other Outgo	9000-9999	Except 7600-7699	0.00	0.00	0.0%
10) TOTAL, EXPENDITURES			0.00	0.00	0.0%
C. EXCESS (DEFICIENCY) OF REVENUES					
OVER EXPENDITURES BEFORE OTHER FINANCING SOURCES AND USES (A5 - B10)			7,488.96	1,096.00	-85.4%
D. OTHER FINANCING SOURCES/USES					
Interfund Transfers     a) Transfers In		8900-8929	158,631.74	0.00	-100.0%
b) Transfers Out		7600-7629	0.00	0.00	0.0%
2) Other Sources/Uses		. 555 1 525	3.30	5.50	3.070
a) Sources		8930-8979	0.00	0.00	0.0%
b) Uses		7630-7699	0.00	0.00	0.0%
3) Contributions		8980-8999	0.00	0.00	0.0%
4) TOTAL, OTHER FINANCING SOURCES/USES			158,631.74	0.00	-100.0%

Description	Function Codes	Object Codes	2020-21 Unaudited Actuals	2021-22 Budget	Percent Difference
E. NET INCREASE (DECREASE) IN FUND BALANCE (C + D4)			166,120.70	1,096.00	-99.3%
F. FUND BALANCE, RESERVES					
1) Beginning Fund Balance					
a) As of July 1 - Unaudited		9791	723,867.65	889,988.35	22.9%
b) Audit Adjustments		9793	0.00	0.00	0.0%
c) As of July 1 - Audited (F1a + F1b)			723,867.65	889,988.35	22.9%
d) Other Restatements		9795	0.00	0.00	0.0%
e) Adjusted Beginning Balance (F1c + F1d)			723,867.65	889,988.35	22.9%
2) Ending Balance, June 30 (E + F1e)			889,988.35	891,084.35	0.1%
Components of Ending Fund Balance a) Nonspendable					
Revolving Cash		9711	0.00	0.00	0.0%
Stores		9712	0.00	0.00	0.0%
Prepaid Items		9713	0.00	0.00	0.0%
All Others		9719	0.00	0.00	0.0%
b) Restricted		9740	0.00	0.00	0.0%
c) Committed					
Stabilization Arrangements		9750	0.00	0.00	0.0%
Other Commitments (by Resource/Object)		9760	0.00	0.00	0.0%
d) Assigned Other Assignments (by Resource/Object)		9780	889,988.35	891,084.35	0.1%
e) Unassigned/Unappropriated Reserve for Economic Uncertainties		9789	0.00	0.00	0.0%
Unassigned/Unappropriated Amount		9790	0.00	0.00	0.0%

### Unaudited Actuals Special Reserve Fund for Postemployment Benefits Exhibit: Restricted Balance Detail

Resource Description		2020-21 Unaudited Actuals	2021-22 Budget
Total, Restri	cted Balance	0.00	0.00

2) Federal Revenue 8100-8299 0.00 0.00 0.00 0.00 0.00 0.00 0.00 0						
A REVENUES  1) LCFF Sources  8010-8099  0.00  0.00  0.00  0.00  3) Other State Revenue  8000-8799  734,468,41  293,358.00  -60  5) TOTAL, REVENUES  1) Certificated Salaries  1) Certificated Salaries  2000-2999  0.00	Description	Resource Codes	Object Codes			
2) Federal Revenue 8100-8299 0.00 0.00 0.00 (0.00 0.00 0.00 0.00 0	·					
2) Federal Revenue 8100-8299 0.00 0.00 0.00 (0.00 0.00 0.00 0.00 0						
3) Other State Revenue 8300-8599 0.00 0.00 0.00 (0.00	1) LCFF Sources		8010-8099	0.00	0.00	0.0%
4) Other Local Revenue 8600-8799 734,468.41 293,358.00 -60 5) TOTAL, REVENUES 734,468.41 293,358.00 -60  B. EXPENDITURES  1) Certificated Salaries 1000-1999 0.00 0.00 0.00 0 2) Classified Salaries 2000-2999 0.00 0.00 0.00 0 3) Employee Benefits 3000-3999 0.00 0.00 0.00 0 4) Books and Supplies 4000-4999 0.00 0.00 0.00 0 5) Services and Other Operating Expenditures 5000-5999 18,810.23 30,000.00 55 6) Capital Outlay 6000-6999 0.00 0.00 0.00 0 7) Other Outgo (excluding Transfers of Indirect 7100-7299, Costs) 7400-7499 363,118.78 378,744.00 4 8) Other Outgo - Transfers of Indirect Costs 7300-7399 0.00 0.00 0.00 0 9) TOTAL, EXPENDITURES 381,929.01 408,744.00 7 C. EXCESS (DEFICIENCY) OF REVENUES OVER EXPENDITURES 352,539.40 (115,386.00 -132) 0.00 0.00 0.00 0.00 0.00 0.00 0.00 0.	2) Federal Revenue		8100-8299	0.00	0.00	0.0%
5) TOTAL, REVENUES	3) Other State Revenue		8300-8599	0.00	0.00	0.0%
B. EXPENDITURES  1) Certificated Salaries  1000-1999  0.00  0.00  0.00  0.00  3) Employee Benefits  3000-3999  0.00  0.0	4) Other Local Revenue		8600-8799	734,468.41	293,358.00	-60.1%
1) Certificated Salaries 1000-1999 0.00 0.00 0.00 (2) Classified Salaries 2000-2999 0.00 0.00 0.00 (3) Employee Benefits 3000-3999 0.00 0.00 0.00 (3) Employee Benefits 4000-4999 0.00 0.00 0.00 (3) Employee Benefits 5000-5999 18,810.23 30,000.00 (5) Services and Other Operating Expenditures 5000-5999 18,810.23 30,000.00 (5) Services and Other Operating Expenditures 5000-5999 0.00 0.00 0.00 (6) Capital Outlay 6000-6999 0.00 0.00 0.00 (6) (7) Other Outgo (excluding Transfers of Indirect 7100-7299, Costs) 7400-7499 363,118.78 378,744.00 48 (8) Other Outgo - Transfers of Indirect Costs 7300-7399 0.00 0.00 (6) (7) OTAL, EXPENDITURES 381,929.01 408,744.00 77 (7) OTAL, EXPENDITURES 0VER EXPENDITURES 381,929.01 408,744.00 77 (7) OTAL, EXPENDITURES 8EFORE OTHER FINANCING SOURCES (A5 - B9) 352,539.40 (115,386.00) -132 (15,386.00) 115,386.00	5) TOTAL, REVENUES			734,468.41	293,358.00	-60.1%
2) Classified Salaries 2000-2999 0.00 0.00 0.00 0.00 0.00 0.00 0.00	B. EXPENDITURES					
2) Classified Salaries 2000-2999 0.00 0.00 0.00 0.00 0.00 0.00 0.00	Certificated Salaries		1000-1999	0.00	0.00	0.0%
3) Employee Benefits 3000-3999 0.00 0.00 0.00 0.00 0.00 0.00 0.00						0.0%
4) Books and Supplies 4000-4999 0.00 0.00 0.00 (	,					0.0%
5) Services and Other Operating Expenditures  5000-5999  18,810.23  30,000.00  56 6) Capital Outlay  6000-6999  0.00  0.00  0.00  7) Other Outgo (excluding Transfers of Indirect 7100-7299, Costs)  7400-7499  363,118.78  378,744.00  4 8) Other Outgo - Transfers of Indirect Costs  7300-7399  0.00  0.0						0.0%
6) Capital Outlay 6000-6999 0.00 0.00 0.00 7) Other Outgo (excluding Transfers of Indirect 7100-7299, Costs) 7400-7499 363,118.78 378,744.00 4 8) Other Outgo - Transfers of Indirect Costs 7300-7399 0.00 0.00 0 0 9) TOTAL, EXPENDITURES 381,929.01 408,744.00 7 C. EXCESS (DEFICIENCY) OF REVENUES OVER EXPENDITURES BEFORE OTHER FINANCING SOURCES AND USES (A5 - B9) 352,539.40 (115,386.00) -132 D. OTHER FINANCING SOURCES/USES 1) Interfund Transfers a) Transfers In 8900-8929 0.00 115,386.00						59.5%
7) Other Outgo (excluding Transfers of Indirect Costs) 7400-7299, 7400-7499 363,118.78 378,744.00 4 8) Other Outgo - Transfers of Indirect Costs 7300-7399 0.00 0.00 0.00 0 9) TOTAL, EXPENDITURES 381,929.01 408,744.00 7 C. EXCESS (DEFICIENCY) OF REVENUES OVER EXPENDITURES BEFORE OTHER FINANCING SOURCES AND USES (A5 - B9) 352,539.40 (115,386.00) -132 D. OTHER FINANCING SOURCES/USES 1) Interfund Transfers a) Transfers In 8900-8929 0.00 115,386.00				,	,	0.0%
Costs   7400-7499   363,118.78   378,744.00   24   25   25   25   25   25   25   25				0.00	0.00	0.070
9) TOTAL, EXPENDITURES 381,929.01 408,744.00 7  C. EXCESS (DEFICIENCY) OF REVENUES				363,118.78	378,744.00	4.3%
C. EXCESS (DEFICIENCY) OF REVENUES	8) Other Outgo - Transfers of Indirect Costs		7300-7399	0.00	0.00	0.0%
OVER EXPENDITURES BEFORE OTHER         352,539.40         (115,386.00)         -132           D. OTHER FINANCING SOURCES/USES         1) Interfund Transfers         0.00         115,386.00           1) Transfers In         8900-8929         0.00         115,386.00	9) TOTAL, EXPENDITURES			381,929.01	408,744.00	7.0%
### FINANCING SOURCES AND USES (A5 - B9)    D. OTHER FINANCING SOURCES/USES						
1) Interfund Transfers a) Transfers In 8900-8929 0.00 115,386.00				352,539.40	(115,386.00)	-132.7%
a) Transfers In 8900-8929 0.00 115,386.00	D. OTHER FINANCING SOURCES/USES					
b) Transfers Out 7600-7629 0.00 0.00 0	a) Transfers In		8900-8929	0.00	115,386.00	New
	b) Transfers Out		7600-7629	0.00	0.00	0.0%
2) Other Sources/Uses a) Sources 8930-8979 0.00 0.00 0			8930-8979	0.00	0.00	0.0%
	,					0.0%
	,					0.0%
	,		0000-0000			New

			2020-21	2021-22	Percent
Description	Resource Codes	Object Codes	Unaudited Actuals	Budget	Difference
E. NET INCREASE (DECREASE) IN FUND BALANCE (C + D4)			352,539.40	0.00	-100.0%
F. FUND BALANCE, RESERVES					
Beginning Fund Balance     a) As of July 1 - Unaudited		9791	599,524.79	952,064.19	58.8%
b) Audit Adjustments		9793	0.00	0.00	0.0%
c) As of July 1 - Audited (F1a + F1b)			599,524.79	952,064.19	58.8%
d) Other Restatements		9795	0.00	0.00	0.0%
e) Adjusted Beginning Balance (F1c + F1d)			599,524.79	952,064.19	58.8%
Ending Balance, June 30 (E + F1e)     Components of Ending Fund Balance			952,064.19	952,064.19	0.0%
a) Nonspendable Revolving Cash		9711	0.00	0.00	0.0%
Stores		9712	0.00	0.00	0.0%
Prepaid Items		9713	0.00	0.00	0.0%
All Others		9719	0.00	0.00	0.0%
b) Restricted		9740	952,064.19	952,064.19	0.0%
c) Committed Stabilization Arrangements		9750	0.00	0.00	0.0%
Other Commitments		9760	0.00	0.00	0.0%
d) Assigned Other Assignments		9780	0.00	0.00	0.0%
e) Unassigned/Unappropriated Reserve for Economic Uncertainties		9789	0.00	0.00	0.0%
Unassigned/Unappropriated Amount		9790	0.00	0.00	0.0%

Description	Resource Codes	Object Codes	2020-21 Unaudited Actuals	2021-22 Budget	Percent Difference
Description	vesource codes	Object Codes	Griadulted Actuals	Duuget	Dillerence
G. ASSETS 1) Cash					
a) in County Treasury		9110	952,064.19		
1) Fair Value Adjustment to Cash in County Treasu	ry	9111	0.00		
b) in Banks		9120	0.00		
c) in Revolving Cash Account		9130	0.00		
d) with Fiscal Agent/Trustee		9135	0.00		
e) Collections Awaiting Deposit		9140	0.00		
2) Investments		9150	0.00		
3) Accounts Receivable		9200	0.00		
4) Due from Grantor Government		9290	0.00		
5) Due from Other Funds		9310	0.00		
6) Stores		9320	0.00		
7) Prepaid Expenditures		9330	0.00		
8) Other Current Assets		9340	0.00		
9) TOTAL, ASSETS			952,064.19		
H. DEFERRED OUTFLOWS OF RESOURCES					
1) Deferred Outflows of Resources		9490	0.00		
2) TOTAL, DEFERRED OUTFLOWS			0.00		
I. LIABILITIES					
1) Accounts Payable		9500	0.00		
2) Due to Grantor Governments		9590	0.00		
3) Due to Other Funds		9610	0.00		
4) Current Loans		9640	0.00		
5) Unearned Revenue		9650	0.00		
6) TOTAL, LIABILITIES			0.00		
J. DEFERRED INFLOWS OF RESOURCES					
1) Deferred Inflows of Resources		9690	0.00		
			0.00		
2) TOTAL, DEFERRED INFLOWS					
2) TOTAL, DEFERRED INFLOWS  K. FUND EQUITY					

Description	Resource Codes	Object Codes	2020-21 Unaudited Actuals	2021-22 Budget	Percent Difference
OTHER STATE REVENUE	Nocource sease	object ocuse	Ondudition Floridation	Duagot	Billorolloo
Tax Relief Subventions Restricted Levies - Other					
Homeowners' Exemptions		8575	0.00	0.00	0.0
Other Subventions/In-Lieu					
Taxes		8576	0.00	0.00	0.0
All Other State Revenue		8590	0.00	0.00	0.0
TOTAL, OTHER STATE REVENUE			0.00	0.00	0.0
OTHER LOCAL REVENUE					
Other Local Revenue County and District Taxes					
Other Restricted Levies Secured Roll		8615	0.00	0.00	0.0
Unsecured Roll		8616	0.00	0.00	0.0
Prior Years' Taxes		8617	0.00	0.00	0.0
Supplemental Taxes		8618	0.00	0.00	0.0
Non-Ad Valorem Taxes Parcel Taxes		8621	0.00	0.00	0.0
Other		8622	0.00	0.00	0.0
Community Redevelopment Funds Not Subject to LCFF Deduction		8625	728,486.52	292,358.00	-59.9
Penalties and Interest from Delinquent Non-LCFF					
Taxes		8629	0.00	0.00	0.0
Sales Sale of Equipment/Supplies		8631	0.00	0.00	0.0
Interest		8660	5,981.89	1,000.00	-83.3
Net Increase (Decrease) in the Fair Value of Investments		8662	0.00	0.00	0.0
Fees and Contracts	2	0002	0.00	0.00	0.0
Mitigation/Developer Fees		8681	0.00	0.00	0.0
Other Local Revenue		3301	5.55	0.00	0.0
All Other Local Revenue		8699	0.00	0.00	0.0
		8799			
All Other Transfers In from All Others		0199	0.00	0.00	0.0
TOTAL, OTHER LOCAL REVENUE			734,468.41	293,358.00	-60.1

Description	Resource Codes	Object Codes	2020-21 Unaudited Actuals	2021-22 Budget	Percent Difference
CERTIFICATED SALARIES					
Other Certificated Salaries		1900	0.00	0.00	0.0%
TOTAL, CERTIFICATED SALARIES			0.00	0.00	0.0%
CLASSIFIED SALARIES			3.55		
Classified Support Salaries		2200	0.00	0.00	0.0%
Classified Supervisors' and Administrators' Salaries		2300	0.00	0.00	0.0%
Clerical, Technical and Office Salaries		2400	0.00	0.00	0.0%
Other Classified Salaries		2900	0.00	0.00	0.0%
TOTAL, CLASSIFIED SALARIES			0.00	0.00	0.0%
EMPLOYEE BENEFITS			0.00	0.00	0.070
STRS		3101-3102	0.00	0.00	0.0%
PERS		3201-3202	0.00	0.00	0.0%
OASDI/Medicare/Alternative		3301-3302	0.00	0.00	0.0%
Health and Welfare Benefits		3401-3402	0.00	0.00	0.0%
Unemployment Insurance		3501-3502	0.00	0.00	0.0%
Workers' Compensation		3601-3602	0.00	0.00	0.0%
OPEB, Allocated		3701-3702	0.00	0.00	0.0%
OPEB, Active Employees		3751-3752	0.00	0.00	0.0%
Other Employee Benefits		3901-3902	0.00	0.00	0.0%
TOTAL, EMPLOYEE BENEFITS			0.00	0.00	0.0%
BOOKS AND SUPPLIES					
Approved Textbooks and Core Curricula Materials		4100	0.00	0.00	0.0%
Books and Other Reference Materials		4200	0.00	0.00	0.0%
Materials and Supplies		4300	0.00	0.00	0.0%
Noncapitalized Equipment		4400	0.00	0.00	0.0%
TOTAL, BOOKS AND SUPPLIES			0.00	0.00	0.0%

	_		2020-21	2021-22	Percent
Description	Resource Codes	Object Codes	Unaudited Actuals	Budget	Difference
SERVICES AND OTHER OPERATING EXPENDITURES					
Subagreements for Services		5100	0.00	0.00	0.0%
Travel and Conferences		5200	0.00	0.00	0.0%
Insurance		5400-5450	0.00	0.00	0.0%
Operations and Housekeeping Services		5500	0.00	0.00	0.0%
Rentals, Leases, Repairs, and Noncapitalized Improvement	nts	5600	0.00	0.00	0.0%
Transfers of Direct Costs		5710	0.00	0.00	0.0%
Transfers of Direct Costs - Interfund		5750	0.00	0.00	0.0%
Professional/Consulting Services and Operating Expenditures		5800	18,810.23	30,000.00	59.5%
Communications		5900	0.00	0.00	0.0%
TOTAL, SERVICES AND OTHER OPERATING EXPEND	ITURES		18,810.23	30,000.00	59.5%
CAPITAL OUTLAY					
Land		6100	0.00	0.00	0.0%
Land Improvements		6170	0.00	0.00	0.0%
Buildings and Improvements of Buildings		6200	0.00	0.00	0.0%
Books and Media for New School Libraries or Major Expansion of School Libraries		6300	0.00	0.00	0.0%
Equipment		6400	0.00	0.00	0.0%
Equipment Replacement		6500	0.00	0.00	0.0%
Lease Assets		6600	0.00	0.00	0.0%
TOTAL, CAPITAL OUTLAY			0.00	0.00	0.0%
OTHER OUTGO (excluding Transfers of Indirect Costs)					
Other Transfers Out					
All Other Transfers Out to All Others		7299	0.00	0.00	0.0%
Debt Service					
Debt Service - Interest		7438	188,118.78	178,744.00	-5.0%
Other Debt Service - Principal		7439	175,000.00	200,000.00	14.3%
TOTAL, OTHER OUTGO (excluding Transfers of Indirect	Costs)		363,118.78	378,744.00	4.3%
TOTAL, EXPENDITURES			381,929.01	408,744.00	7.0%

Description	Resource Codes	Object Codes	2020-21 Unaudited Actuals	2021-22 Budget	Percent Difference
INTERFUND TRANSFERS					
INTERFUND TRANSFERS IN					
Other Authorized Interfund Transfers In		8919	0.00	115,386.00	New
(a) TOTAL, INTERFUND TRANSFERS IN			0.00	115,386.00	New
INTERFUND TRANSFERS OUT					
To: State School Building Fund/ County School Facilities Fund		7613	0.00	0.00	0.0%
Other Authorized Interfund Transfers Out		7619	0.00	0.00	0.0%
(b) TOTAL, INTERFUND TRANSFERS OUT			0.00	0.00	0.0%
OTHER SOURCES/USES			0.00	0.00	0.070
SOURCES					
Proceeds					
Proceeds from Disposal of Capital Assets		8953	0.00	0.00	0.0%
Other Sources					
Long-Term Debt Proceeds					
Proceeds from Certificates of Participation		8971	0.00	0.00	0.0%
Proceeds from Leases		8972	0.00	0.00	0.0%
Proceeds from Lease Revenue Bonds		8973	0.00	0.00	0.0%
All Other Financing Sources		8979	0.00	0.00	0.0%
(c) TOTAL, SOURCES			0.00	0.00	0.0%
USES					
All Other Financing Uses		7699	0.00	0.00	0.0%
(d) TOTAL, USES			0.00	0.00	0.0%
CONTRIBUTIONS					
Contributions from Unrestricted Revenues		8980	0.00	0.00	0.0%
Contributions from Restricted Revenues		8990	0.00	0.00	0.0%
(e) TOTAL, CONTRIBUTIONS			0.00	0.00	0.0%
TOTAL, OTHER FINANCING SOURCES/USES (a - b + c - d + e)			0.00	115,386.00	New

			2020-21	2021-22	Percent
<u>Description</u>	Function Codes	Object Codes		Budget	Difference
A. REVENUES					
1) LCFF Sources		8010-8099	0.00	0.00	0.0%
2) Federal Revenue		8100-8299	0.00	0.00	0.0%
3) Other State Revenue		8300-8599	0.00	0.00	0.0%
4) Other Local Revenue		8600-8799	734,468.41	293,358.00	-60.1%
5) TOTAL, REVENUES			734,468.41	293,358.00	-60.1%
B. EXPENDITURES (Objects 1000-7999)					
1) Instruction	1000-1999		0.00	0.00	0.0%
2) Instruction - Related Services	2000-2999		0.00	0.00	0.0%
3) Pupil Services	3000-3999		0.00	0.00	0.0%
4) Ancillary Services	4000-4999		0.00	0.00	0.0%
5) Community Services	5000-5999		0.00	0.00	0.0%
6) Enterprise	6000-6999		0.00	0.00	0.0%
7) General Administration	7000-7999		18,810.23	30,000.00	59.5%
8) Plant Services	8000-8999		0.00	0.00	0.0%
9) Other Outgo	9000-9999	Except 7600-7699	363,118.78	378,744.00	4.3%
10) TOTAL, EXPENDITURES			381,929.01	408,744.00	7.0%
C. EXCESS (DEFICIENCY) OF REVENUES					
OVER EXPENDITURES BEFORE OTHER FINANCING SOURCES AND USES (A5 - B10)			352,539.40	(115,386.00)	-132.7%
D. OTHER FINANCING SOURCES/USES					
1) Interfund Transfers		0000 0000	0.00	445.000.00	N
a) Transfers In		8900-8929	0.00	115,386.00	New
b) Transfers Out		7600-7629	0.00	0.00	0.0%
Other Sources/Uses     a) Sources		8930-8979	0.00	0.00	0.0%
b) Uses		7630-7699	0.00	0.00	0.0%
3) Contributions		8980-8999	0.00	0.00	0.0%
4) TOTAL, OTHER FINANCING SOURCES/USES			0.00	115,386.00	New

Description	Function Codes	Object Codes	2020-21 Unaudited Actuals	2021-22 Budget	Percent Difference
E. NET INCREASE (DECREASE) IN FUND BALANCE (C + D4)			352,539.40	0.00	-100.0%
F. FUND BALANCE, RESERVES					
1) Beginning Fund Balance					
a) As of July 1 - Unaudited		9791	599,524.79	952,064.19	58.8%
b) Audit Adjustments		9793	0.00	0.00	0.0%
c) As of July 1 - Audited (F1a + F1b)			599,524.79	952,064.19	58.8%
d) Other Restatements		9795	0.00	0.00	0.0%
e) Adjusted Beginning Balance (F1c + F1d)			599,524.79	952,064.19	58.8%
Ending Balance, June 30 (E + F1e)     Components of Ending Fund Balance			952,064.19	952,064.19	0.0%
a) Nonspendable Revolving Cash		9711	0.00	0.00	0.0%
Stores		9712	0.00	0.00	0.0%
Prepaid Items		9713	0.00	0.00	0.0%
All Others		9719	0.00	0.00	0.0%
b) Restricted		9740	952,064.19	952,064.19	0.0%
c) Committed Stabilization Arrangements		9750	0.00	0.00	0.0%
Other Commitments (by Resource/Object)		9760	0.00	0.00	0.0%
d) Assigned Other Assignments (by Resource/Object)		9780	0.00	0.00	0.0%
e) Unassigned/Unappropriated Reserve for Economic Uncertainties		9789	0.00	0.00	0.0%
Unassigned/Unappropriated Amount		9790	0.00	0.00	0.0%

#### Unaudited Actuals Capital Facilities Fund Exhibit: Restricted Balance Detail

Resource	Description	2020-21 Unaudited Actuals	2021-22 Budget
9010	Other Restricted Local	952,064.19	952,064.19
Total, Restric	eted Balance	952,064.19	952,064.19

Description	Resource Codes	Object Codes	2020-21 Unaudited Actuals	2021-22 Budget	Percent Difference
A. REVENUES					
1) LCFF Sources		8010-8099	0.00	0.00	0.0%
2) Federal Revenue		8100-8299	0.00	0.00	0.0%
3) Other State Revenue		8300-8599	0.00	0.00	0.0%
4) Other Local Revenue		8600-8799	359,839.13	329,100.00	-8.5%
5) TOTAL, REVENUES			359,839.13	329,100.00	-8.5%
B. EXPENSES					
1) Certificated Salaries		1000-1999	0.00	0.00	0.0%
2) Classified Salaries		2000-2999	0.00	0.00	0.0%
3) Employee Benefits		3000-3999	0.00	0.00	0.0%
4) Books and Supplies		4000-4999	0.00	0.00	0.0%
5) Services and Other Operating Expenses		5000-5999	322,056.93	329,100.00	2.2%
6) Depreciation and Amortization		6000-6999	0.00	0.00	0.0%
Other Outgo (excluding Transfers of Indirect Costs)		7100-7299, 7400-7499	0.00	0.00	0.0%
8) Other Outgo - Transfers of Indirect Costs		7300-7399	0.00	0.00	0.0%
9) TOTAL, EXPENSES			322,056.93	329,100.00	2.2%
C. EXCESS (DEFICIENCY) OF REVENUES OVER EXPENSES BEFORE OTHER					
FINANCING SOURCES AND USES (A5 - B9)			37,782.20	0.00	-100.0%
D. OTHER FINANCING SOURCES/USES					
1) Interfund Transfers a) Transfers In		8900-8929	0.00	0.00	0.0%
b) Transfers Out		7600-7629	132,375.50	0.00	-100.0%
2) Other Sources/Uses					
a) Sources		8930-8979	0.00	0.00	0.0%
b) Uses		7630-7699	0.00	0.00	0.0%
3) Contributions		8980-8999	0.00	0.00	0.0%
4) TOTAL, OTHER FINANCING SOURCES/USES			(132,375.50)	0.00	-100.0%

Description	Resource Codes	Object Codes	2020-21 Unaudited Actuals	2021-22 Budget	Percent Difference
E. NET INCREASE (DECREASE) IN					
NET POSITION (C + D4)			(94,593.30)	0.00	-100.0%
F. NET POSITION					
1) Beginning Net Position					
a) As of July 1 - Unaudited		9791	94,593.30	0.00	-100.0%
b) Audit Adjustments		9793	0.00	0.00	0.0%
c) As of July 1 - Audited (F1a + F1b)			94,593.30	0.00	-100.0%
d) Other Restatements		9795	0.00	0.00	0.0%
e) Adjusted Beginning Net Position (F1c + F1d)			94,593.30	0.00	-100.0%
2) Ending Net Position, June 30 (E + F1e)			0.00	0.00	0.0%
Components of Ending Net Position					
a) Net Investment in Capital Assets		9796	0.00	0.00	0.0%
b) Restricted Net Position		9797	0.00	0.00	0.0%
c) Unrestricted Net Position		9790	0.00	0.00	0.0%

Description	Resource Codes	Object Codes	2020-21 Unaudited Actuals	2021-22 Budget	Percent Difference
G. ASSETS					
1) Cash a) in County Treasury		9110	156,219.80		
1) Fair Value Adjustment to Cash in County Treasury	<b>/</b>	9111	0.00		
b) in Banks		9120	0.00		
c) in Revolving Cash Account		9130	0.00		
d) with Fiscal Agent/Trustee		9135	0.00		
e) Collections Awaiting Deposit		9140	0.00		
2) Investments		9150	0.00		
3) Accounts Receivable		9200	2,650.00		
4) Due from Grantor Government		9290	0.00		
5) Due from Other Funds		9310	0.00		
6) Stores		9320	0.00		
7) Prepaid Expenditures		9330	0.00		
8) Other Current Assets		9340	0.00		
9) Fixed Assets a) Land		9410	0.00		
b) Land Improvements		9420	0.00		
c) Accumulated Depreciation - Land Improvements		9425	0.00		
d) Buildings		9430	0.00		
e) Accumulated Depreciation - Buildings		9435	0.00		
f) Equipment		9440	0.00		
g) Accumulated Depreciation - Equipment		9445	0.00		
h) Work in Progress		9450	0.00		
10) TOTAL, ASSETS			158,869.80		
H. DEFERRED OUTFLOWS OF RESOURCES					
1) Deferred Outflows of Resources		9490	0.00		
2) TOTAL, DEFERRED OUTFLOWS			0.00		

		<del></del>			
			2020-21	2021-22	Percent
Description	Resource Codes	Object Codes		Budget	Difference
I. LIABILITIES				ı	
1) Accounts Payable		9500	26,494.30	ı	
2) Due to Grantor Governments		9590	0.00	ı	
3) Due to Other Funds		9610	132,375.50	1	
4) Current Loans		9640		1	
5) Unearned Revenue		9650	0.00	1	
6) Long-Term Liabilities a) Net Pension Liability		9663	0.00	ı	
b) Total/Net OPEB Liability		9664	0.00		
c) Compensated Absences		9665	0.00	1	
d) COPs Payable		9666	0.00	1	
e) Capital Leases Payable		9667	0.00	1	
f) Lease Revenue Bonds Payable		9668	0.00	1	
g) Other General Long-Term Liabilities		9669	0.00	1	
7) TOTAL, LIABILITIES			158,869.80	I	
J. DEFERRED INFLOWS OF RESOURCES				1	
1) Deferred Inflows of Resources		9690	0.00	ı	
2) TOTAL, DEFERRED INFLOWS			0.00	I	
K. NET POSITION				1	
Net Position, June 30 (must agree with line F2) (G10 + H2) - (I7 + J2)			0.00	ı	

Description	Resource Codes	Object Codes	2020-21 Unaudited Actuals	2021-22 Budget	Percent Difference
OTHER STATE REVENUE					
STRS On-Behalf Pension Contributions	7690	8590	0.00	0.00	0.0%
All Other State Revenue	All Other	8590	0.00	0.00	0.0%
TOTAL, OTHER STATE REVENUE			0.00	0.00	0.0%
OTHER LOCAL REVENUE					
Other Local Revenue					
Sales Sale of Equipment/Supplies		8631	0.00	0.00	0.0%
Interest		8660	972.63	100.00	-89.7%
Net Increase (Decrease) in the Fair Value of Investmer	nts	8662	0.00	0.00	0.0%
Fees and Contracts					
In-District Premiums/ Contributions		8674	358,866.50	329,000.00	-8.3%
All Other Fees and Contracts		8689	0.00	0.00	0.0%
Other Local Revenue					
All Other Local Revenue		8699	0.00	0.00	0.0%
All Other Transfers In from All Others		8799	0.00	0.00	0.0%
TOTAL, OTHER LOCAL REVENUE			359,839.13	329,100.00	-8.5%
TOTAL, REVENUES			359,839.13	329,100.00	-8.5%

Description	Resource Codes	Object Codes	2020-21 Unaudited Actuals	2021-22 Budget	Percent Difference
CERTIFICATED SALARIES					
Certificated Pupil Support Salaries		1200	0.00	0.00	0.0%
Certificated Supervisors' and Administrators' Salaries		1300	0.00	0.00	0.0%
TOTAL, CERTIFICATED SALARIES			0.00	0.00	0.0%
CLASSIFIED SALARIES					
Classified Support Salaries		2200	0.00	0.00	0.0%
Classified Supervisors' and Administrators' Salaries		2300	0.00	0.00	0.0%
Clerical, Technical and Office Salaries		2400	0.00	0.00	0.0%
Other Classified Salaries		2900	0.00	0.00	0.0%
TOTAL, CLASSIFIED SALARIES			0.00	0.00	0.0%
EMPLOYEE BENEFITS					
STRS		3101-3102	0.00	0.00	0.0%
PERS		3201-3202	0.00	0.00	0.0%
OASDI/Medicare/Alternative		3301-3302	0.00	0.00	0.0%
Health and Welfare Benefits		3401-3402	0.00	0.00	0.0%
Unemployment Insurance		3501-3502	0.00	0.00	0.0%
Workers' Compensation		3601-3602	0.00	0.00	0.0%
OPEB, Allocated		3701-3702	0.00	0.00	0.0%
OPEB, Active Employees		3751-3752	0.00	0.00	0.0%
Other Employee Benefits		3901-3902	0.00	0.00	0.0%
TOTAL, EMPLOYEE BENEFITS			0.00	0.00	0.0%
BOOKS AND SUPPLIES					
Books and Other Reference Materials		4200	0.00	0.00	0.0%
Materials and Supplies		4300	0.00	0.00	0.0%
Noncapitalized Equipment		4400	0.00	0.00	0.0%
TOTAL, BOOKS AND SUPPLIES			0.00	0.00	0.0%

			2020-21	2021-22	Percent
<u>Description</u> Re	esource Codes	Object Codes	Unaudited Actuals	Budget	Difference
SERVICES AND OTHER OPERATING EXPENSES					
Subagreements for Services		5100	0.00	0.00	0.0%
Travel and Conferences		5200	0.00	0.00	0.0%
Dues and Memberships		5300	0.00	0.00	0.0%
Insurance		5400-5450	0.00	0.00	0.0%
Operations and Housekeeping Services		5500	0.00	0.00	0.0%
Rentals, Leases, Repairs, and Noncapitalized Improvements		5600	0.00	0.00	0.0%
Transfers of Direct Costs - Interfund		5750	0.00	0.00	0.0%
Professional/Consulting Services and Operating Expenditures		5800	322,056.93	329,100.00	2.2%
Communications		5900	0.00	0.00	0.0%
TOTAL, SERVICES AND OTHER OPERATING EXPENSES		3900	322,056.93	329,100.00	2.2%
DEPRECIATION AND AMORTIZATION			322,000.93	323,100.00	2.270
Depreciation Expense		6900	0.00	0.00	0.0%
Amortization Expense-Lease Assets		6910	0.00	0.00	0.0%
TOTAL, DEPRECIATION AND AMORTIZATION			0.00	0.00	0.0%
TOTAL, EXPENSES			322,056.93	329,100.00	2.2%

Description	Resource Codes	Object Codes	2020-21 Unaudited Actuals	2021-22 Budget	Percent Difference
INTERFUND TRANSFERS					
INTERFUND TRANSFERS IN					
Other Authorized Interfund Transfers In		8919	0.00	0.00	0.0%
(a) TOTAL, INTERFUND TRANSFERS IN			0.00	0.00	0.0%
INTERFUND TRANSFERS OUT					
Other Authorized Interfund Transfers Out		7619	132,375.50	0.00	-100.0%
(b) TOTAL, INTERFUND TRANSFERS OUT			132,375.50	0.00	-100.0%
CONTRIBUTIONS					
Contributions from Unrestricted Revenues		8980	0.00	0.00	0.0%
Contributions from Restricted Revenues		8990	0.00	0.00	0.0%
(e) TOTAL, CONTRIBUTIONS			0.00	0.00	0.0%
TOTAL, OTHER FINANCING SOURCES/USES (a-b+e)			(132,375.50)	0.00	-100.0%

			2020-21	2021-22	Percent
Description	Function Codes	Object Codes	Unaudited Actuals	Budget	Difference
A. REVENUES					
1) LCFF Sources		8010-8099	0.00	0.00	0.0%
2) Federal Revenue		8100-8299	0.00	0.00	0.0%
3) Other State Revenue		8300-8599	0.00	0.00	0.0%
4) Other Local Revenue		8600-8799	359,839.13	329,100.00	-8.5%
5) TOTAL, REVENUES			359,839.13	329,100.00	-8.5%
B. EXPENSES (Objects 1000-7999)					
1) Instruction	1000-1999		0.00	0.00	0.0%
2) Instruction - Related Services	2000-2999		0.00	0.00	0.0%
3) Pupil Services	3000-3999		0.00	0.00	0.0%
4) Ancillary Services	4000-4999		0.00	0.00	0.0%
5) Community Services	5000-5999		0.00	0.00	0.0%
6) Enterprise	6000-6999		322,056.93	329,100.00	2.2%
7) General Administration	7000-7999		0.00	0.00	0.0%
8) Plant Services	8000-8999		0.00	0.00	0.0%
9) Other Outgo	9000-9999	Except 7600-7699	0.00	0.00	0.0%
10) TOTAL, EXPENSES			322,056.93	329,100.00	2.2%
C. EXCESS (DEFICIENCY) OF REVENUES					
OVER EXPENSES BEFORE OTHER FINANCING SOURCES AND USES (A5 - B10)			37,782.20	0.00	-100.0%
D. OTHER FINANCING SOURCES/USES					
Interfund Transfers     a) Transfers In		8900-8929	0.00	0.00	0.0%
b) Transfers Out		7600-7629	132,375.50	0.00	-100.0%
Other Sources/Uses		123.023	.02,010.00	3.00	.33.070
a) Sources		8930-8979	0.00	0.00	0.0%
b) Uses		7630-7699	0.00	0.00	0.0%
3) Contributions		8980-8999	0.00	0.00	0.0%
4) TOTAL, OTHER FINANCING SOURCES/USES			(132,375.50)	0.00	-100.0%

Description	Function Codes	Object Codes	2020-21 Unaudited Actuals	2021-22 Budget	Percent Difference
E. NET INCREASE (DECREASE) IN NET POSITION (C + D4)			(94,593.30)	0.00	-100.0%
F. NET POSITION			,,,,,,,,,,,,,,,,,,,,,,,,,,,,,,,,,,,,,,,		
1) Beginning Net Position					
a) As of July 1 - Unaudited		9791	94,593.30	0.00	-100.0%
b) Audit Adjustments		9793	0.00	0.00	0.0%
c) As of July 1 - Audited (F1a + F1b)			94,593.30	0.00	-100.0%
d) Other Restatements		9795	0.00	0.00	0.0%
e) Adjusted Beginning Net Position (F1c + F1d)			94,593.30	0.00	-100.0%
2) Ending Net Position, June 30 (E + F1e)			0.00	0.00	0.0%
Components of Ending Net Position					
a) Net Investment in Capital Assets		9796	0.00	0.00	0.0%
b) Restricted Net Position		9797	0.00	0.00	0.0%
c) Unrestricted Net Position		9790	0.00	0.00	0.0%

#### Unaudited Actuals Self-Insurance Fund Exhibit: Restricted Net Position Detail

	2020-21	2021-22
Resource Description	Unaudited Actuals	Budget
Tatal Dashistad Nat Dasition		0.00
Total, Restricted Net Position	0.00	0.00

Description	Resource Codes	Object Codes	2020-21 Unaudited Actuals	2021-22 Budget	Percent Difference
A. ADDITIONS					
1) Other Local Revenue		8600-8799	0.00	0.00	0.0%
2) Funds Collected for Others		8800	485,970,652.28	0.00	-100.0%
3) TOTAL, ADDITIONS			485,970,652.28	0.00	-100.0%
B. DEDUCTIONS					
1) Services and Other Operating Expenditures		5000-5999	0.00	0.00	0.0%
2) Funds Distributed for Others		7500	485,965,675.49	0.00	-100.0%
9) TOTAL, DEDUCTIONS			485,965,675.49	0.00	-100.0%
C. NET INCREASE (DECREASE) IN NET POSITION (A3 - B3)			4,976.79	0.00	-100.0%
D. NET POSITION					
Beginning Net Position     As of July 1 - Unaudited		9791	0.00	343,738.92	New
b) Audit Adjustments		9793	0.00	0.00	0.0%
c) As of July 1 - Audited (D1a + D1b)			0.00	343,738.92	New
d) Other Restatements		9795	338,762.13	0.00	-100.0%
e) Adjusted Beginning Net Position (D1c + D1d)			338,762.13	343,738.92	1.5%
2) Ending Net Position, June 30 (C + D1e)			343,738.92	343,738.92	0.0%
Components of Ending Net Position a) Net Investment in Capital Assets		9796	0.00	0.00	0.0%
b) Restricted Net Position		9797	343,738.92	343,738.92	0.0%
c) Unrestricted Net Position		9790	0.00	0.00	0.0%

			2002 24	2004 22	Den 1
Description	Resource Codes	Object Codes	2020-21 Unaudited Actuals	2021-22 Budget	Percent Difference
E. ASSETS					
1) Cash		1	1		
a) in County Treasury		9110	21,333,369.48		
1) Fair Value Adjustment to Cash in County Treasury	,	9111	0.00		
b) in Banks		9120	0.00	1	
c) Collections Awaiting			1		
Deposit		9140	0.00		
2) Investments		9150	0.00	i	
3) Accounts Receivable		9200	0.00		
4) Due from Other Funds		9310	0.00	i	
5) Other Current Assets		9340	0.00	i	
6) TOTAL, ASSETS			21,333,369.48	i	
F. DEFERRED OUTFLOWS OF RESOURCES				i	
1) Deferred Outflows of Resources		9490	0.00	i	
2) TOTAL, DEFERRED OUTFLOWS			0.00		
G. LIABILITIES					
1) Accounts Payable		9500	0.00	i	
2) Due to Other Funds		9610	2,576,862.48		
3) Due to Student Groups/Other Agencies		9620	18,412,768.08		
4) TOTAL, LIABILITIES			20,989,630.56		
H. DEFERRED INFLOWS OF RESOURCES				•	
1) Deferred Inflows of Resources		9690	0.00		
2) TOTAL, DEFERRED INFLOWS			0.00		
I. NET POSITION	_				
Net Position, June 30				•	
(E6 + F2) - (G4 + H2)			343,738.92	•	

Description	Resource Codes	Object Codes	2020-21 Unaudited Actuals	2021-22 Budget	Percent Difference
TOTAL ADDITIONS					
Interest		8660	0.00	0.00	0.09
Net Increase (Decrease) in the Fair Value of Investments		8662	0.00	0.00	0.0%
Funds Collected for Others		8800	485,970,652.28	0.00	-100.0%
TOTAL, ADDITIONS			485,970,652.28	0.00	-100.0%
TOTAL DEDUCTIONS					
Professional/Consulting Services and Operating Expenditures		5800	0.00	0.00	0.09
Funds Distributed to Others		7500	485,965,675.49	0.00	-100.09
TOTAL. DEDUCTIONS			485.965.675.49	0.00	-100.09

287 Printed: 9/28/2021 11:37 AM

	2020-	21 Unaudited	Actuals	2021-22 Budget		
				Estimated P-2	Estimated	Estimated
Description	P-2 ADA	Annual ADA	Funded ADA	ADA	Annual ADA	Funded ADA
B. COUNTY OFFICE OF EDUCATION						
1. County Program Alternative Education						
Grant ADA						
a. County Group Home and Institution Pupils						
b. Juvenile Halls, Homes, and Camps	9.60	9.60	19.77	0.50	0.50	0.50
<ul> <li>c. Probation Referred, On Probation or Parole,</li> </ul>						
Expelled per EC 48915(a) or (c) [EC 2574(c)(4)(A)]	38.85	38.85	51.68	16.00	16.00	16.00
d. Total, County Program Alternative Education						
ADA (Sum of Lines B1a through B1c)	48.45	48.45	71.45	16.50	16.50	16.50
2. District Funded County Program ADA						
a. County Community Schools						
b. Special Education-Special Day Class	128.79	128.79	128.79	128.79	128.79	128.79
c. Special Education-NPS/LCI						
d. Special Education Extended Year	9.43	9.43	9.43	9.43	9.43	9.43
e. Other County Operated Programs:						
Opportunity Schools and Full Day						
Opportunity Classes, Specialized Secondary						
Schools						
f. County School Tuition Fund						
(Out of State Tuition) [EC 2000 and 46380]						
g. Total, District Funded County Program ADA						
(Sum of Lines B2a through B2f)	138.22	138.22	138.22	138.22	138.22	138.22
3. TOTAL COUNTY OFFICE ADA						
(Sum of Lines B1d and B2g)	186.67	186.67	209.67	154.72	154.72	154.72
4. Adults in Correctional Facilities						
5. County Operations Grant ADA	28,475.21	28,475.21	29,149.37	28,475.21	28,475.21	28,475.2
6. Charter School ADA						
(Enter Charter School ADA using						
Tab C. Charter School ADA)						

	Unaudited Balance July 1	Audit Adjustments/ Restatements	Audited Balance July 1	Increases	Decreases	Ending Balance June 30
Governmental Activities:						
Capital assets not being depreciated:	000 000 00	1.000.00	809,908.00			809,908.00
Land Work in Progress	808,908.00	559,432.00	559,432.00	20,395.00	559,432.00	20,395.00
<u> </u>	808,908.00	,	,	,		,
Total capital assets not being depreciated Capital assets being depreciated:	808,908.00	560,432.00	1,369,340.00	20,395.00	559,432.00	830,303.00
Land Improvements	0.704.000.04	(252 440 04)	2 260 074 00	444 244 00	E24 EE6 00	2 240 062 00
1	2,721,223.04	(352,149.04)	2,369,074.00	411,344.00	531,556.00	2,248,862.00
Buildings	13,982,052.18	(544,750.18)	13,437,302.00	988,827.00	450,313.00	13,975,816.00
Equipment	2,369,539.79	21,083.21	2,390,623.00	154,207.00	253,856.00	2,290,974.00
Total capital assets being depreciated	19,072,815.01	(875,816.01)	18,196,999.00	1,554,378.00	1,235,725.00	18,515,652.00
Accumulated Depreciation for:	// //		(222 242 22)			/- / /
Land Improvements	(1,140,328.00)	187,588.00	(952,740.00)	11,177.00		(941,563.00
Buildings	(5,241,194.00)	224,436.00	(5,016,758.00)		101,417.00	(5,118,175.00
Equipment	(1,839,342.00)	147,941.00	(1,691,401.00)	174,293.00		(1,517,108.00
Total accumulated depreciation	(8,220,864.00)	559,965.00	(7,660,899.00)	185,470.00	101,417.00	(7,576,846.00
Total capital assets being depreciated, net	10,851,951.01	(315,851.01)	10,536,100.00	1,739,848.00	1,337,142.00	10,938,806.00
Governmental activity capital assets, net	11,660,859.01	244,580.99	11,905,440.00	1,760,243.00	1,896,574.00	11,769,109.00
Business-Type Activities:						
Capital assets not being depreciated:						
Land			0.00			0.00
Work in Progress			0.00			0.00
Total capital assets not being depreciated	0.00	0.00	0.00	0.00	0.00	0.00
Capital assets being depreciated:		7.77		3.33		7.77
Land Improvements			0.00			0.00
Buildings			0.00			0.00
Equipment			0.00			0.00
Total capital assets being depreciated	0.00	0.00	0.00	0.00	0.00	0.00
Accumulated Depreciation for:						
Land Improvements			0.00			0.00
Buildings			0.00			0.00
Equipment			0.00			0.00
Total accumulated depreciation	0.00	0.00	0.00	0.00	0.00	0.00
Total capital assets being depreciated, net	0.00	0.00	0.00	0.00	0.00	0.00
Business-type activity capital assets, net	0.00	0.00	0.00	0.00	0.00	0.00

#### Unaudited Actuals 2020-21 Unaudited Actuals Schedule of Long-Term Liabilities

	Unaudited Balance July 1	Audit Adjustments/ Restatements	Audited Balance July 1	Increases	Decreases	Ending Balance June 30	Amounts Due Within One Year
Governmental Activities:							
General Obligation Bonds Payable			0.00			0.00	
State School Building Loans Payable			0.00			0.00	
Certificates of Participation Payable	5,320,000.00	20,000.00	5,340,000.00		175,000.00	5,165,000.00	
Capital Leases Payable			0.00			0.00	
Lease Revenue Bonds Payable			0.00			0.00	
Other General Long-Term Debt			0.00			0.00	
Net Pension Liability			0.00			0.00	
Total/Net OPEB Liability	414,331.22	309,536.43	723,867.65	166,120.70	127,125.00	762,863.35	
Compensated Absences Payable	148,924.35		148,924.35		7,372.35	141,552.00	
Governmental activities long-term liabilities	5,883,255.57	329,536.43	6,212,792.00	166,120.70	309,497.35	6,069,415.35	0.00
Business-Type Activities:							
General Obligation Bonds Payable			0.00			0.00	
State School Building Loans Payable			0.00			0.00	
Certificates of Participation Payable			0.00			0.00	
Capital Leases Payable			0.00			0.00	
Lease Revenue Bonds Payable			0.00			0.00	
Other General Long-Term Debt			0.00			0.00	
Net Pension Liability			0.00			0.00	
Total/Net OPEB Liability			0.00			0.00	
Compensated Absences Payable			0.00			0.00	
Business-type activities long-term liabilities	0.00	0.00	0.00	0.00	0.00	0.00	0.00

#### Unaudited Actuals 2020-21 Unaudited Actuals Every Student Succeeds Act Maintenance of Effort Expenditures

57 10579 0000000 Form ESMOE

	Funds 01, 09, and 62			2020-21
Section I - Expenditures	Goals	Functions	Objects	Expenditures
A. Total state, federal, and local expenditures (all resources)	All	All	1000-7999	24,975,689.63
B. Less all federal expenditures not allowed for MOE				
(Resources 3000-5999, except 3385)	All	All	1000-7999	5,236,972.00
C. Less state and local expenditures not allowed for MOE: (All resources, except federal as identified in Line B)				
1. Community Services	All	5000-5999	1000-7999	919.40
2. Capital Outlay	All except 7100-7199	All except 5000-5999	6000-6999	787,936.21
3. Debt Service	All	9100	5400-5450, 5800, 7430- 7439	0.00
4. Other Transfers Out	All	9200	7200-7299	3,528.00
5. Interfund Transfers Out	All	9300	7600-7629	26,256.24
6. All Other Financing Uses	All	9100 9200	7699 7651	0.00
7. Nonagency	7100-7199	All except 5000-5999, 9000-9999	1000-7999	0.00
Tuition (Revenue, in lieu of expenditures, to approximate costs of services for which tuition is received)				
	All	All	8710	3,504,819.04
Supplemental expenditures made as a result of a     Presidentially declared disaster		entered. Must es in lines B, C D2.		
Total state and local expenditures not allowed for MOE calculation				
(Sum lines C1 through C9)		T		4,323,458.89
D. Plus additional MOE expenditures:			1000-7143, 7300-7439	
Expenditures to cover deficits for food services     (Funds 13 and 61) (If negative, then zero)	All	All	minus 8000-8699	0.00
Expenditures to cover deficits for student body activities	Manually entered. Must not include expenditures in lines A or D1.			
E. Total expenditures subject to MOE				45 445 050 74
(Line A minus lines B and C10, plus lines D1 and D2)				15,415,258.74

Page 1

Printed: 9/28/2021 11:35 AM

#### Unaudited Actuals 2020-21 Unaudited Actuals Every Student Succeeds Act Maintenance of Effort Expenditures

57 10579 0000000 Form ESMOE

Section II - Expenditures Per ADA		2020-21 Annual ADA/ Exps. Per ADA
A. Average Daily Attendance (Form A, Annual ADA column, sum of lines B1d and C9)		40.45
B. Expenditures per ADA (Line I.E divided by Line II.A)	-	48.45 318,168.40
Section III - MOE Calculation (For data collection only. Final determination will be done by CDE)	Total	Per ADA
A. Base expenditures (Preloaded expenditures from prior year official CDE MOE calculation). (Note: If the prior year MOE was not met, CDE has adjusted the prior year base to 90 percent of the preceding prior year amount rather than the actual prior year expenditure amount.)		
Adjustment to base expenditure and expenditure per ADA amounts for LEAs failing prior year MOE calculation (From Section IV)	14,987,703.96	209,208.60
Total adjusted base expenditure amounts (Line A plus Line A.1)	14,987,703.96	209,208.60
B. Required effort (Line A.2 times 90%)	13,488,933.56	188,287.74
C. Current year expenditures (Line I.E and Line II.B)	15,415,258.74	318,168.40
D. MOE deficiency amount, if any (Line B minus Line C) (If negative, then zero)	0.00	0.00
E. MOE determination (If one or both of the amounts in line D are zero, the MOE requirement is met; if both amounts are positive, the MOE requirement is not met. If either column in Line A.2 or Line C equals zero, the MOE calculation is incomplete.)	MOE	Met
F. MOE deficiency percentage, if MOE not met; otherwise, zero (Line D divided by Line B) (Funding under ESSA covered programs in FY 2022-23 may be reduced by the lower of the two percentages)	0.00%	0.00%

Printed: 9/28/2021 11:35 AM

### Unaudited Actuals 2020-21 Unaudited Actuals Every Student Succeeds Act Maintenance of Effort Expenditures

57 10579 0000000 Form ESMOE

escription of Adjustments	Total Expenditures	Expenditures Per ADA
escription of Adjustments	Experiantires	I el ADA
otal adjustments to base expenditures	0.00	0

o County C	Tounty Office Approp		ulations			Form GANN
		2020-21 Calculations			2021-22 Calculations	
	Extracted	54.54.4.5.15	Entered Data/	Extracted		Entered Data/
	Data	Adjustments*	Totals	Data	Adjustments*	Totals
A. PRIOR YEAR DATA		2019-20 Actual			2020-21 Actual	
(2019-20 Actual Appropriations Limit and Gann ADA are						
from county's prior year Gann data reported to the CDE.						
LCFF data are from the 2019 annual LCFF Target Entitlement Exhibit.)						
PRIOR YEAR APPROPRIATIONS LIMIT						
Program Portion of Prior Year Appropriations Limit						
(A3 times [A6 divided by (A6 plus A7)], not to exceed A6) Excess is added to Other Services portion.	1,229,655.00		1,229,655.00			1,229,655.00
Other Services Portion of Prior Year Appropriations	1,220,000.00		1,220,000.00			1,220,000.00
Limit (A3 minus A1)	11,196,373.92		10,296,477.85			10,295,387.09
TOTAL PRIOR YEAR APPROPRIATIONS LIMIT  (Preload/Line DAG DV askump)	12,426,028.92	(899,896.07)	11,526,132.85			11,525,042.09
(Preload/Line D16, PY column) PRIOR YEAR GANN ADA	12,420,020.92	(099,090.07)	11,020,132.03			11,323,042.09
4. Program ADA (Preload/Line B3, PY column)	73.64		73.64			48.45
5. Other ADA (Preload/Line B4, PY column)	27,404.39		27,404.39			27,417.31
PRIOR YEAR LCFF	,					,
6. LCFF Alternative Education Grant (Preload/Line A28,						
Alternative Education Grant, 2019-20 Annual County LCFF Calculation)	1,229,655.00		1,229,655.00			1,229,655.00
7. LCFF Operations Grant, (Preload/Line A1, Operations	.,===,====		,,===,,====			.,==,,,,,,,,,,,,,,,,,,,,,,,,,,,,,,,,,,,
Grant, 2019-20 Annual County LCFF Calculation)	3,552,544.00		3,552,544.00			3,552,544.00
ADJUSTMENTS TO PRIOR YEAR LIMIT AND ADA	Ad	justments to 2019	-20	Ad	justments to 2020	-21
ADJUSTMENTS TO PRIOR YEAR LIMIT						
8. Reorganizations and Other Transfers						
9. Temporary Voter Approved Increases 10. Less: Lapses of Voter Approved Increases						
11. TOTAL ADJUSTMENTS TO PRIOR YEAR LIMIT						
(Lines A8 plus A9 minus A10)			0.00		<u> </u>	0.00
12. Adjustments to Program Portion ([Lines A1 divided by A3] times Line A11)	0.00		0.00	0.00		0.00
13. Adjustments to Other Services Portion	0.00		0.00	0.00		0.00
(Lines A11 minus A12)			0.00			0.00
ADJUSTMENTS TO PRIOR YEAR ADA (Only for reorganizations and other transfers, and only if						
adjustments to the appropriations limit amounts are entered						
in Line A8 or A12 above) 14. Adjustments to Program ADA						
15. Adjustments to Other ADA						
B. CURRENT YEAR GANN ADA						
CURRENT YEAR PROGRAM ADA	20	20-21 Annual Rep	ort	202	1-22 Annual Estim	ate
(2020-21 data should tie to Principal Apportionment Software Attendance reports and include ADA for						
charter schools reporting with the COE)						
Total County Program ADA (Form A, Line B1d)	48.45		48.45	16.50		16.50
Total Charter Schools ADA (Form A, Line C2d plus C6d)	0.00		0.00	0.00		0.00
Total Current Year ADA (Lines B1 through B2)	48.45	0.00 2020-21 P2 Report	48.45	16.50 <b>2</b>	0.00 021-22 P2 Estimat	16.50 e
				<u> </u>		
CURRENT YEAR DISTRICT ADA			07 447 04			26,724.20
Total District Gann ADA (District Form GANN, Line B3)     C. CURRENT YEAR LOCAL PROCEEDS OF TAXES/STATE		2020 24 Actual	27,417.31		2024 22 Budget	20,724.20
AID RECEIVED		2020-21 Actual			2021-22 Budget	
TAXES AND SUBVENTIONS (Funds 01, 09, and 62)						
Homeowners' Exemption (Object 8021)     Timber Yield Tax (Object 8022)	57,658.62		57,658.62 0.00	59,401.00 0.00		59,401.00 0.00
3. Other Subventions/In-Lieu Taxes (Object 8029)	4,675.55		4,675.55	3,000.00		3,000.00
4. Secured Roll Taxes (Object 8041)	7,649,041.02		7,649,041.02	7,134,265.00		7,134,265.00
5. Unsecured Roll Taxes (Object 8042)	340,591.33		340,591.33	319,056.00		319,056.00
6. Prior Years' Taxes (Object 8043) 7. Supplemental Taxes (Object 8044)	12,561.01 124,240.19		12,561.01 124,240.19	1,766.00 169,500.00		1,766.00 169,500.00
8. Ed. Rev. Augmentation Fund (ERAF) (Object 8045)	55,488.18		55,488.18	79,628.00		79,628.00
9. Penalties and Int. from Delinquent Taxes (Object 8048)	0.00		0.00	0.00		0.00
10. Receipts from County Bd. of Supervisors (Object 8070)	0.00		0.00	0.00		0.00
11. Other In-Lieu Taxes (Object 8082) 12. Comm. Redevelopment Funds (Objects 8047 & 8625)	6,767.65 598,469.81		6,767.65 598,469.81	3,253.00 502,011.00		3,253.00 502,011.00
13. Parcel Taxes (Object 8621)	0.00		0.00	0.00		0.00
14. Other Non-Ad Valorem Taxes (Object 8622) (Taxes only)	0.00		0.00	0.00		0.00
15. Penalties and Int. from Delinquent Non-LCFF	0.00		0.00	0.00		0.00
Taxes (Object 8629) (Only those for the above taxes)	0.00		0.00	0.00		0.00

o County Co	ounty Office Approp	oriations Limit Calc	ulations			Form GANN
		2020-21 Calculations			2021-22 Calculations	
	Extracted Data	Adjustments*	Entered Data/ Totals	Extracted Data	Adjustments*	Entered Data/ Totals
16. Transfers to Charter Schools					-	
in Lieu of Property Taxes (Object 8096)  17. TOTAL TAXES AND SUBVENTIONS (Lines C1 through C16)	8,849,493.36	0.00	8,849,493.36	8,271,880.00	0.00	8,271,880.00
OTHER LOCAL REVENUES (Funds 01, 09, and 62)  18. To General Fund from Bond Interest and Redemption Fund (Excess debt service taxes) (Object 8914)  19. TOTAL LOCAL PROCEEDS OF TAXES						
(Lines C17 plus C18)	8,849,493.36	0.00	8,849,493.36	8,271,880.00	0.00	8,271,880.00
EXCLUDED APPROPRIATIONS						
Medicare (Enter federally mandated amounts only from objs.    3301 and 3302; do not include negotiated amounts)			213,144.20			242,342.00
OTHER EXCLUSIONS 21. Americans with Disabilities Act 22. Unreimbursed Court Mandated Desegregation Costs 23. Other Unfunded Court-ordered or Federal Mandates						
23. Other Unfunded Court-ordered or Federal Mandates 24. TOTAL EXCLUSIONS (Lines C20 through C23)			213,144.20			242,342.00
STATE AID RECEIVED (Funds 01, 09, and 62)						
25. LCFF - CY (objects 8011 and 8012)	3,381,492.00 15.292.90		3,381,492.00 15,292.90	2,507,565.00		2,507,565.00 0.00
26. LCFF/Revenue Limit State Aid - Prior Years (Object 8019) 27. TOTAL STATE AID RECEIVED	13,292.90		13,292.90	0.00		0.00
(Line C25 plus C26)	3,396,784.90	0.00	3,396,784.90	2,507,565.00	0.00	2,507,565.00
DATA FOR INTEREST CALCULATION 28. Total Revenues (Funds 01, 09 & 62, objects 8000-8799)	25,607,044.65		25,607,044.65	29,072,704.00		29,072,704.00
29. Total Interest and Return on Investments						
(Funds 01, 09, and 62, objects 8660 and 8662)	199,632.86		199,632.86	65,000.00	2004.00.7. 1. 4	65,000.00
D. APPROPRIATIONS LIMIT CALCULATIONS PRELIMINARY APPROPRIATIONS LIMIT		2020-21 Actual			2021-22 Budget	
Revised Prior Year Program Limit (Lines A1 plus A12)			1,229,655.00			1,229,655.00
Inflation Adjustment     Program Population Adjustment (Lines B3 divided			1.0373			1.0573
by [A4 plus A14]) (Round to four decimal places)			0.6579			0.3406
PRELIMINARY PROGRAM LIMIT     (Lines D1 times D2 times D3)			839,165.35			442,818.91
5. Revised Prior Year Other Services Limit			10,296,477.85			10,295,387.09
(Lines A2 plus A13) 6. Inflation Adjustment			1.0373			1.0573
7. Other Services Population Adj. (Lines B4 divided			1 0005			0.0747
by [A5 plus A15]) (Round to four decimal places)  8. PRELIMINARY OTHER SERVICES LIMIT			1.0005			0.9747
(Lines D5 times D6 times D7)  9. PRELIMINARY TOTAL APPROPRIATIONS LIMIT (Lines D4 plus D8)			10,685,876.74			10,609,914.36
(Lines D4 plus D8)  APPROPRIATIONS SUBJECT TO THE LIMIT			11,323,042.09			11,052,733.27
Local Revenues Excluding Interest (Line C19)     Preliminary State Aid Calculation			8,849,493.36			8,271,880.00
a. Maximum State Aid in Local Limit						
(Lesser of Line C27 or [Lines D9 minus			2,888,692.93			2,507,565.00
D10 plus C24]; if negative, then zero)  12. Local Revenues in Proceeds of Taxes			2,000,092.93			2,307,303.00
a. Interest Counting in Local Limit (Lines C29 divided by						
[C28 minus C29] times [D10 plus D11a]) b. Total Local Proceeds of Taxes (Lines D10 plus D12a)			92,230.08 8,941,723.44			24,154.41 8,296,034.41
13. State Aid in Proceeds of Taxes (lesser of Line D11a or			5,5 , 5			5,255,55
[Lines D9 minus D12b plus C24]; if negative, then zero) 14. Total Appropriations Subject to the Limit			2,796,462.85			2,507,565.00
a. Local Revenues (Line D12b)			8,941,723.44 2,796,462.85			
<ul><li>b. State Subventions (Line D13)</li><li>c. Less: Excluded Appropriations (Line C24)</li></ul>			213,144.20			
d. TOTAL APPROPRIATIONS SUBJECT TO THE LIMIT (Lines D14a plus D14b minus D14c)			11,525,042.09			

#### Unaudited Actuals Fiscal Year 2020-21 County Office Appropriations Limit Calculations

57 10579 0000000 Form GANN

		2020-21 Calculations		2021-22 Calculations		
	Extracted	Calculations	Entered Data/	Extracted	Calculations	Entered Data/
	Data	Adjustments*	Totals	Data	Adjustments*	Totals
15. Adjustments to the Limit Per						
Government Code Section 7902.1						
(Line D14d minus D9; if negative, then zero)			0.00			
If not zero report amount to:						
Keely Bosler, Director						
State Department of Finance Attention: School Gann Limits						
State Capitol, Room 1145						
Sacramento, CA 95814						
SUMMARY		2020-21 Actual			2021-22 Budget	
16. Adjusted Appropriations Limit					_	
(Lines D9 plus D15)			11,525,042.09			11,052,733.27
17. Appropriations Subject to the Limit			44 505 040 00			
(Line D14d)			11,525,042.09			
* Please provide below an explanation for each entry in the adjustmen			1.000			
Government Code 7902.2, which was added by Addembly Bill (AB) 13						
with a Fiscal Year 2019-20 appropriations limit in excess of its proceed					-	unty
Office of Education reported an appropriations limit of \$12,426,028.92	, but proceeds of t	axes of \$11,526,13	2.85. As such, Yolo C	ounty Office of Ed	ucation has	
\$899,896.07 in excess limit, which has been transferred to the State of	of California.					
Dahwa Ulirah		E20 CC0 0700				
Debra Hinely Gann Contact Person		530-668-3728 Contact Phone Nu	mber			

В.

Part I	- General	<b>Administrative</b>	Share of Plant	Services	Costs

California's indirect cost plan allows that the general administrative costs in the indirect cost pool may include that portion of plant services costs (maintenance and operations costs and facilities rents and leases costs) attributable to the general administrative offices. The calculation of the plant services costs attributed to general administration and included in the pool is standardized and automated using occu

Percentage of Plant Services Costs Attributable to General Administration

(Line A1 plus Line A2a, divided by Line B1; zero if negative) (See Part III, Lines A5 and A6)

-	e percentage of salaries and benefits relating to general administration as proxy for the percentage of square footage d by general administration.	
Sa	laries and Benefits - Other General Administration and Centralized Data Processing	
1.	Salaries and benefits paid through payroll (Funds 01, 09, and 62, objects 1000-3999 except 3701-3702) (Functions 7200-7700, goals 0000 and 9000)	1,922,708.54
2.	Contracted general administrative positions not paid through payroll  a. Enter the costs, if any, of general administrative positions performing services ON SITE but paid through a contract, rather than through payroll, in functions 7200-7700, goals 0000 and 9000, Object 5800.	
ſ	b. If an amount is entered on Line A2a, provide the title, duties, and approximate FTE of each general administrative position paid through a contract. Retain supporting documentation in case of audit.	
2	Larine and Borneffte. All Others Arthritis	
	laries and Benefits - All Other Activities  Salaries and benefits paid through payroll (Funds 01, 09, and 62, objects 1000-3999 except 3701-3702)  (Functions 1000-6999, 7100-7180, & 8100-8400; Functions 7200-7700, all goals except 0000 & 9000)	17,278,522.30

#### Part II - Adjustments for Employment Separation Costs

When an employee separates from service, the local educational agency (LEA) may incur costs associated with the separation in addition to the employee's regular salary and benefits for the final pay period. These additional costs can be categorized as "normal" or "abnormal or mass" separation costs.

Normal separation costs include items such as pay for accumulated unused leave or routine severance pay authorized by governing board policy. Normal separation costs are not allowable as direct costs to federal programs, but are allowable as indirect costs. State programs may have similar restrictions. Where federal or state program guidelines required that the LEA charge an employee's normal separation costs to an unrestricted resource rather than to the restricted program in which the employee worked, the LEA may identify and enter these costs on Line A for inclusion in the indirect cost pool.

Abnormal or mass separation costs are those costs resulting from actions taken by an LEA to influence employees to terminate their employment earlier than they normally would have. Abnormal or mass separation costs include retirement incentives such as a Golden Handshake or severance packages negotiated to effect termination. Abnormal or mass separation costs may not be charged to federal programs as either direct costs or indirect costs. Where an LEA paid abnormal or mass separation costs on behalf of positions in general administrative functions included in the indirect cost pool, the LEA must identify and enter these costs on Line B for exclusion from the pool.

#### **Normal Separation Costs (optional)**

Enter any normal separation costs paid on behalf of employees of restricted state or federal programs that were charged to an unrestricted resource (0000-1999) in funds 01, 09, and 62 with functions 1000-6999 or 8100-8400 rather than to the restricted program. These costs will be moved in Part III from base costs to the indirect cost pool. Retain supporting documentation.

#### **Abnormal or Mass Separation Costs (required)**

Enter any abnormal or mass separation costs paid on behalf of general administrative positions charged to unrestricted resources (0000-1999) in funds 01, 09, and 62 with functions 7200-7700. These costs will be moved in Part III from the indirect cost pool to base costs. If none, enter zero.

n		n	U
v	•	v	v

11.13%

Printed: 9/28/2021 11:34 AM

Par	Part III - Indirect Cost Rate Calculation (Funds 01, 09, and 62, unless indicated otherwise)				
Α.		irect Costs			
	1.	Other General Administration, less portion charged to restricted resources or specific goals			
		(Functions 7200-7600, objects 1000-5999, minus Line B9)	1,883,175.53		
	2.	Centralized Data Processing, less portion charged to restricted resources or specific goals			
		(Function 7700, objects 1000-5999, minus Line B10)	478,350.11		
	3.				
		goals 0000 and 9000, objects 5000-5999)	0.00		
	4.	Staff Relations and Negotiations (Function 7120, resources 0000-1999,			
		goals 0000 and 9000, objects 1000-5999)	0.00		
	5.	Plant Maintenance and Operations (portion relating to general administrative offices only)			
	•	(Functions 8100-8400, objects 1000-5999 except 5100, times Part I, Line C)	169,656.67		
	6.	Facilities Rents and Leases (portion relating to general administrative offices only) (Function 8700, resources 0000-1999, objects 1000-5999 except 5100, times Part I, Line C)	1,219.85		
	7.	Adjustment for Employment Separation Costs	1,219.00		
	• •	a. Plus: Normal Separation Costs (Part II, Line A)	0.00		
		b. Less: Abnormal or Mass Separation Costs (Part II, Line B)	0.00		
	8.	Total Indirect Costs (Lines A1 through A7a, minus Line A7b)	2,532,402.16		
	9.	Carry-Forward Adjustment (Part IV, Line F)	97,325.40		
_	10.	· · · · · · · · · · · · · · · · · · ·	2,629,727.56		
В.		se Costs  Instruction (Functions 1000 1000, chicate 1000 5000 except 5100)	0 220 902 24		
	1. 2.	Instruction (Functions 1000-1999, objects 1000-5999 except 5100) Instruction-Related Services (Functions 2000-2999, objects 1000-5999 except 5100)	9,339,892.21 4,801,644.26		
	3.	Pupil Services (Functions 3000-3999, objects 1000-5999 except 4700 and 5100)	3,172,538.15		
	4.	Ancillary Services (Functions 4000-4999, objects 1000-5999 except 5100)	0.00		
	5.	Community Services (Functions 5000-5999, objects 1000-5999 except 5100)	919.40		
	6.	Enterprise (Function 6000, objects 1000-5999 except 4700 and 5100)	0.00		
	7.	Board and Superintendent (Functions 7100-7180, objects 1000-5999,			
		minus Part III, Line A4)	555,600.91		
	8.	External Financial Audit - Single Audit and Other (Functions 7190-7191, objects 5000-5999, minus Part III, Line A3)			
	•		30,450.00		
	9.	Other General Administration (portion charged to restricted resources or specific goals only)			
		(Functions 7200-7600, resources 2000-9999, objects 1000-5999; Functions 7200-7600, resources 0000-1999, all goals except 0000 and 9000, objects 1000-5999)	1,050,837.23		
	10.	Centralized Data Processing (portion charged to restricted resources or specific goals only)	1,000,007.20		
		(Function 7700, resources 2000-9999, objects 1000-5999; Function 7700, resources 0000-1999, all goals			
		except 0000 and 9000, objects 1000-5999)	848,544.15		
	11.	Plant Maintenance and Operations (all except portion relating to general administrative offices)			
		(Functions 8100-8400, objects 1000-5999 except 5100, minus Part III, Line A5)	1,354,661.98		
	12.	Facilities Rents and Leases (all except portion relating to general administrative offices)			
	40	(Function 8700, objects 1000-5999 except 5100, minus Part III, Line A6)	9,740.15		
	١٥.	Adjustment for Employment Separation Costs  a. Less: Normal Separation Costs (Part II, Line A)	0.00		
		b. Plus: Abnormal or Mass Separation Costs (Part II, Line B)	0.00		
	14.	Student Activity (Fund 08, functions 4000-5999, objects 1000-5999 except 5100)	0.00		
	15.	Adult Education (Fund 11, functions 1000-6999, 8100-8400, and 8700, objects 1000-5999 except 5100)	161,289.17		
	16.	Child Development (Fund 12, functions 1000-6999, 8100-8400 & 8700, objects 1000-5999 except 4700 & 5100)	2,675,686.44		
	17.	Cafeteria (Funds 13 & 61, functions 1000-6999, 8100-8400 & 8700, objects 1000-5999 except 4700 & 5100)	0.00		
	18.	Foundation (Funds 19 & 57, functions 1000-6999, 8100-8400 & 8700, objects 1000-5999 except 4700 & 5100)	0.00		
_	19.	Total Base Costs (Lines B1 through B12 and Lines B13b through B18, minus Line B13a)	24,001,804.05		
C.		hight Indirect Cost Percentage Before Carry-Forward Adjustment			
	-	r information only - not for use when claiming/recovering indirect costs) e A8 divided by Line B19)	10.55%		
ь.	-	· · · · · · · · · · · · · · · · · · ·	10.5570		
D.		liminary Proposed Indirect Cost Rate r final approved fixed-with-carry-forward rate for use in 2022-23 see www.cde.ca.gov/fg/ac/ic)			
	-	e A10 divided by Line B19)	10.96%		
	\ <del>-</del>		10.0070		

#### Part IV - Carry-forward Adjustment

The carry-forward adjustment is an after-the-fact adjustment for the difference between indirect costs recoverable using the indirect cost rate approved for use in a given year, and the actual indirect costs incurred in that year. The carry-forward adjustment eliminates the need for LEAs to file amended federal reports when their actual indirect costs vary from the estimated indirect costs on which the approved rate was based.

Where the ratio of indirect costs incurred in the current year is less than the estimated ratio of indirect costs on which the approved rate for use in the current year was based, the carry-forward adjustment is limited by using either the approved rate times current year base costs, or the highest rate actually used to recover costs from any program times current year base costs, if the highest rate used was less than the approved rate. Rates used to recover costs from programs are displayed in Exhibit A.

A.	Indirect c	2,532,402.16				
В.	Carry-for	ward adjustment from prior year(s)				
	1. Carry	-forward adjustment from the second prior year	118,715.19			
	2. Carry	r-forward adjustment amount deferred from prior year(s), if any	0.00			
C.	Carry-for	ward adjustment for under- or over-recovery in the current year				
		r-recovery: Part III, Line A8, plus carry-forward adjustment from prior years, minus (approved indirect rate (10.64%) times Part III, Line B19); zero if negative	97,325.40			
	(appr	recovery: Part III, Line A8, plus carry-forward adjustment from prior years, minus the lesser of oved indirect cost rate (10.64%) times Part III, Line B19) or (the highest rate used to er costs from any program (10.64%) times Part III, Line B19); zero if positive	0.00			
D.	Prelimina	ry carry-forward adjustment (Line C1 or C2)	97,325.40			
E.	Optional	allocation of negative carry-forward adjustment over more than one year				
	Where a negative carry-forward adjustment causes the proposed approved rate to fall below zero or would reduce the rate at who the LEA could recover indirect costs to such an extent that it would cause the LEA significant fiscal harm, the LEA may request the carry-forward adjustment be allocated over more than one year. Where allocation of a negative carry-forward adjustment over than one year does not resolve a negative rate, the CDE will work with the LEA on a case-by-case basis to establish an approve					
	Option 1.	Preliminary proposed approved rate (Part III, Line D) if entire negative carry-forward adjustment is applied to the current year calculation:	not applicable			
	Option 2.	Preliminary proposed approved rate (Part III, Line D) if one-half of negative carry-forward adjustment is applied to the current year calculation and the remainder is deferred to one or more future years:	not applicable			
	Option 3.	Preliminary proposed approved rate (Part III, Line D) if one-third of negative carry-forward adjustment is applied to the current year calculation and the remainder is deferred to one or more future years:	not applicable			
	LEA requ	est for Option 1, Option 2, or Option 3				
			1			
F.		ward adjustment used in Part III, Line A9 (Line D minus amount deferred if or Option 3 is selected)	97,325.40			

#### Unaudited Actuals 2020-21 Unaudited Actuals Exhibit A: Indirect Cost Rates Charged to Programs

57 10579 0000000 Form ICR

Approved indirect cost rate: 10.64% Highest rate used in any program: 10.64%

			Eligible Expenditures (Objects 1000-5999	Indirect Costs Charged	Rate
_	Fund	Resource	except Object 5100)	(Objects 7310 and 7350)	Used
					_
	01	1100	5,950.12	633.10	10.64%
	01	3010	214,175.69	22,788.29	10.64%
	01	3025	74,054.30	7,879.38	10.64%
	01	3182	89,550.93	9,528.22	10.64%
	01	3183	26,023.73	2,768.92	10.64%
	01	3210	58,325.11	6,205.79	10.64%
	01	3215	22,902.81	2,436.86	10.64%
	01	3385	73,253.80	7,794.20	10.64%
	01	3395	6,993.75	744.13	10.64%
	01	4035	7,226.85	768.94	10.64%
	01	4203	12,083.33	1,285.67	10.64%
	01	5210	3,617,419.57	378,176.58	10.45%
	01	5630	44,026.21	4,684.39	10.64%
	01	6010	9,523.81	476.19	5.00%
	01	6387	124,500.35	13,246.84	10.64%
	01	6388	415,026.21	30,129.19	7.26%
	01	6500	8,695,507.85	545,820.60	6.28%
	01	6510	699,996.21	41,999.77	6.00%
	01	6520	36,553.07	3,857.44	10.55%
	01	6680	67,787.42	7,212.58	10.64%
	01	6685	44,577.15	2,228.85	5.00%
	01	6690	98,690.24	10,346.88	10.48%
	01	7366	296,452.84	31,542.60	10.64%
	01	7420	47,837.13	5,089.87	10.64%
	01	9010	598,963.10	55,398.22	9.25%
	11	6391	161,289.17	8,064.46	5.00%
	12	5025	180,835.75	18,083.58	10.00%
	12	5035	168,323.42	17,909.61	10.64%
	12	5055	47,781.79	4,778.18	10.00%
	12	6045	4,129.00	379.46	9.19%
	12	6052	8,831.18	883.12	10.00%
	12	6105	1,829,810.04	182,722.40	9.99%
	12	6123	4,374.55	465.45	10.64%
	12	6127	315,437.91	33,562.64	10.64%
	12	6128	3,188.85	339.29	10.64%

Printed: 9/28/2021 11:34 AM

Description	Object Codes	Lottery: Unrestricted (Resource 1100)	Transferred to Other Resources for Expenditure	Lottery: Instructional Materials (Resource 6300)*	Totals
A. AMOUNT AVAILABLE FOR THIS FISCAI	YEAR				
1. Adjusted Beginning Fund Balance	9791-9795	210,775.45		80,780.47	291,555.92
2. State Lottery Revenue	8560	32,692.99		10,657.96	43,350.95
3. Other Local Revenue	8600-8799	0.00		0.00	0.00
Transfers from Funds of     Lapsed/Reorganized Districts	8965	0.00		0.00	0.00
<ol><li>Contributions from Unrestricted</li></ol>					
Resources (Total must be zero)	8980	0.00			0.00
6. Total Available					
(Sum Lines A1 through A5)		243,468.44	0.00	91,438.43	334,906.87
	NO 11050				
B. EXPENDITURES AND OTHER FINANCI		0.00			0.00
Certificated Salaries     Classified Calaries	1000-1999	0.00		-	0.00
2. Classified Salaries	2000-2999 3000-3999	0.00		-	0.00
Employee Benefits     Realty and Symplication				0.00	
4. Books and Supplies	4000-4999	2,709.00		0.00	2,709.00
<ol><li>a. Services and Other Operating Expenditures (Resource 1100)</li></ol>	5000-5999	3,241.12			3,241.12
<ul> <li>b. Services and Other Operating Expenditures (Resource 6300)</li> </ul>	5000-5999, except 5100, 5710, 5800				
<ul> <li>c. Duplicating Costs for Instructional Materials (Resource 6300)</li> </ul>	5100, 5710, 5800				
Capital Outlay	6000-6999	0.00			0.00
7. Tuition	7100-7199	0.00			0.00
Interagency Transfers Out     a. To Other Districts, County     Offices, and Charter Schools	7211,7212,7221,				
b. To JPAs and All Others	7222,7281,7282 7213,7223, 7283,7299	0.00			0.00
	·	0.00		_	0.00
9. Transfers of Indirect Costs	7300-7399	633.10			633.10
10. Debt Service	7400-7499	0.00			0.00
11. All Other Financing Uses	7630-7699	0.00			0.00
12. Total Expenditures and Other Financin	g Uses				
(Sum Lines B1 through B11)		6,583.22	0.00	0.00	6,583.22
C. ENDING BALANCE	0707	226 005 22	0.00	01 129 12	220 222 65
(Must equal Line A6 minus Line B12)  D. COMMENTS:	979Z	236,885.22	0.00	91,438.43	328,323.65
D. COMMENTO.					

Data from this report will be used to prepare a report to the Legislature as required by Control Section 24.60 of the Budget Act.

<sup>\*</sup>Pursuant to Government Code Section 8880.4(a)(2)(B) and the definition in Education Code Section 60010(h), Resource 6300 funds are to be used for the purchase of instructional materials only. Any amounts in the shaded cells of this column should be reviewed for appropriateness.

### Unaudited Actuals 57 10579 000000 2020-21 57 10579 000000 vice Fund and Charter Schools Funds Form PCRAF

### 2020-21 County School Service Fund and Charter Schools Funds Program Cost Report Schedule of Allocation Factors (AF) for Support Costs

			Teacher Full-Time E	anivalents		Classroo	Pupils Transported	
		Instructional Supervision and Administration (Functions 2100-2200)	Library, Media,	School Administration (Function 2700)	Pupil Support Services (Functions 3100-3199 & 3900)	Plant Maintenance and Operations (Functions 8100-8400)	Facilities Rents and Leases (Function 8700)	Pupil Transportation (Function 3600)
	istributed Expenditures, Funds 01, 09, and 62, 9000 (will be allocated based on factors input)	104,178.48	0.00	112,126.54	0.00	342,508.09	10.960.00	0.00
(Note: Al	B. Enter Allocation Factor(s) by Goal:  (Note: Allocation factors are only needed for a column if there are undistributed expenditures in line A.)		FTE Factor(s)	FTE Factor(s)	FTE Factor(s)	CU Factor(s)	CU Factor(s)	PT Factor(s)
Instructional Goal	s Description							
0001	Pre-Kindergarten	3.54		3.67		0.91	0.91	
1110	Regular Education, K-12							
3100	Alternative Schools							
3300	Independent Study Centers							
3400	Opportunity Schools							
3500	County Community Schools	0.50				0.09	0.09	
3550	Community Day Schools							
3600	Juvenile Courts	0.49				0.01	0.01	
3700	Specialized Secondary Programs							
3800	Career Technical Education	3.45				0.03	0.03	
4110	Regular Education, Adult							
4610	Adult Independent Study Centers							
4620	Adult Correctional Education							
4630	Adult Career Technical Education							
4760	Bilingual							
4850	Migrant Education							
4900	Other Supplemental Education	1.19				0.19	0.19	
5000-5999	Special Education (allocated to 5001)	6.00		2.75		1.64	1.64	
6000	ROC/P							
Other Goals	Description							
7110	Nonagency - Educational							
7150	Nonagency - Other							
8100	Community Services							
8500	Child Care and Development Services							
8600	County Services to Districts	6.68		0.50		0.09	0.09	
Other Funds	Description	0.00		0.30		0.07	0.07	
other runus	Adult Education (Fund 11)							
	Child Development (Fund 12)	2.56		0.73				
	Cafeteria (Funds 13 & 61)	2.30		0.73				
C. Total Allocation	,	24.41	0.00	7.65	0.00	2.96	2.96	0.00

# Unaudited Actuals 2020-21 County School Service Fund and Charter Schools Funds Program Cost Report Schedule of Allocated Support Costs (AC)

		Allocated Support Cos	sts (Based on factors in	put on Form PCRAF)	
Goal	Type of Program	Full-Time Equivalents	Classroom Units	Pupils Transported	Total
<b>Instructional Goa</b>					
0001	Pre-Kindergarten	68,899.66	108,667.56	0.00	177,567.22
1110	Regular Education, K-12	0.00	0.00	0.00	0.00
3100	Alternative Schools	0.00	0.00	0.00	0.00
3300	Independent Study Centers	0.00	0.00	0.00	0.00
3400	Opportunity Schools	0.00	0.00	0.00	0.00
3500	County Community Schools	2,133.93	10,747.34	0.00	12,881.27
3550	Community Day Schools	0.00	0.00	0.00	0.00
3600	Juvenile Courts	2,091.25	1,194.15	0.00	3,285.40
3700	Specialized Secondary Programs	0.00	0.00	0.00	0.00
3800	Career Technical Education	14,724.12	3,582.45	0.00	18,306.5
4110	Regular Education, Adult	0.00	0.00	0.00	0.0
4610	Adult Independent Study Centers	0.00	0.00	0.00	0.0
4620	Adult Correctional Education	0.00	0.00	0.00	0.00
4630	Adult Career Technical Education	0.00	0.00	0.00	0.00
4760	Bilingual	0.00	0.00	0.00	0.00
4850	Migrant Education	0.00	0.00	0.00	0.00
4900	Other Supplemental Education	5,078.75	22,688.83	0.00	27,767.58
5000-5999	Special Education (allocated to 5001)	65,914.09	195,840.43	0.00	261,754.52
6000	ROC/P	0.00	0.00	0.00	0.00
Other Goals	-				
7110	Nonagency - Educational	0.00	0.00	0.00	0.00
7150	Nonagency - Other	0.00	0.00	0.00	0.00
8100	Community Services	0.00	0.00	0.00	0.00
8500	Child Care and Development Svcs.	0.00	0.00	0.00	0.00
8600	County Services to Districts	35,837.84	10,747.34	0.00	46,585.18
Other Funds	Sound Sol floor to Bibaton	23,037.01	10,7 17.5 1	0.00	10,505.11
	Adult Education (Fund 11)		0.00		0.00
	Child Development (Fund 12)	21,625.38	0.00	0.00	21,625.38
	Cafeteria (Funds 13 and 61)		0.00		0.00
Total Allocated S	· · · · · · · · · · · · · · · · · · ·	216,305.02	353,468.10	0.00	569,773.12

## Unaudited Actuals 2020-21 Program Cost Report Schedule of Central Administration Costs (CAC)

57 10579 0000000 Form PCR

Α.	Central Administration Costs in County School Service and Charter Schools Funds	
	Board and Superintendent (Funds 01, 09, and 62, Functions 7100-7180, Goals 0000-6999 and	
1	9000, Objects 1000-7999)	284,392.21
	External Financial Audits (Funds 01, 09, and 62, Functions 7190-7191, Goals 0000-6999 and	
2	9000, Objects 1000-7999)	30,450.00
	Other General Administration (Funds 01, 09, and 62, Functions 7200-7600 except 7210, Goal	
3	0000, Objects 1000-7999)	1,907,618.07
	Centralized Data Processing (Funds 01, 09, and 62, Function 7700, Goal 0000, Objects 1000-	
4	7999)	478,350.11
		2.700.010.20
5	Total Central Administration Costs in County School Service and Charter Schools Funds	2,700,810.39
В.	Direct Charged and Allocated Costs in County School Service and Charter Schools Funds	
D.	Total Direct Charged Costs (from Form PCR, Column 1, Total)	21,102,491.35
1	Total Direct Charged Costs (Holli Form Feet, Column 1, Total)	21,102,491.33
2	Total Allocated Costs (from Form PCR, Column 2, Total)	569,773.12
3	Total Direct Charged and Allocated Costs in County School Service and Charter Schools Funds	21,672,264.47
<b>C.</b>	Direct Charged Costs in Other Funds	171 200 17
1	Adult Education (Fund 11, Objects 1000-5999, except 5100)	161,289.17
2	Child Development (Fund 12, Objects 1000-5999, except 5100)	2,676,266.36
	, , , , , , , , , , , , , , , , , , , ,	, , , , , , , , , , , , , , , , , , , ,
3	Cafeteria (Funds 13 & 61, Objects 1000-5999, except 5100)	0.00
	Francisco (Francisco 9, 57, Objects 1000, 5000	0.00
4	Foundation (Funds 19 & 57, Objects 1000-5999, except 5100)	0.00
5	Total Direct Charged Costs in Other Funds	2,837,555.53
D.	Total Direct Charged and Allocated Costs (B3 + C5)	24,509,820.00
	,	
Ε.	Ratio of Central Administration Costs to Direct Charged and Allocated Costs (A5/D)	11.02%

# Unaudited Actuals 2020-21 County School Service Fund and Charter Schools Funds Program Cost Report Schedule of Direct Charged Costs (DCC)

57 10579 0000000 Form PCR

Goal	Type of Program	Instruction (Functions 1000-1999)	Instructional Supervision and Administration (Functions 2100- 2200)	Library, Media, Technology and Other Instructional Resources (Functions 2420- 2495)	School Administration (Function 2700)	Pupil Support Services (Functions 3110- 3160 and 3900)	Pupil Transportation (Function 3600)	Ancillary Services (Functions 4000- 4999)	Community Services (Functions 5000- 5999)	General Administration (Functions 7000- 7999, except 7210)*	Plant Maintenance and Operations (Functions 8100- 8400)	Facilities Rents and Leases (Function 8700)	Total
Instructional Goals													
0001	Pre-Kindergarten	1,701,077.15	330,376.75	441,374.99	340,930.13	993,084.81	0.00	0.00			328,153.94	0.00	4,134,997.77
	-		0.00	ŕ	0.00	0.00	0.00				0.00	0.00	
1110	Regular Education, K–12	3,204.50		0.00				0.00					3,204.50
3100	Alternative Schools	0.00	0.00	0.00	0.00	0.00	0.00	0.00			0.00	0.00	0.00
3300	Independent Study Centers	0.00	0.00	0.00	0.00	0.00	0.00	0.00			0.00	0.00	0.00
3400	Opportunity Schools	0.00	0.00	0.00	0.00	0.00	0.00	0.00			0.00	0.00	0.00
3500	County Community Schools	754,325.71	234,304.09	0.00	16,785.00	10,246.78	0.00	0.00			171,346.24	0.00	1,187,007.82
3550	Community Day Schools	0.00	0.00	0.00	0.00	0.00	0.00	0.00			0.00	0.00	0.00
3600	Juvenile Courts	177,303.83	99,167.45	0.00	25,177.00	17,808.00	0.00	0.00			4,548.24	0.00	324,004.52
3700	Specialized Secondary Programs	0.00	0.00	0.00	0.00	0.00	0.00	0.00			0.00	0.00	0.00
3800	Career Technical Education	218,716.18	463,435.20	71,949.98	0.00	56,559.10	0.00	0.00			4,370.72	0.00	815,031.18
4110	Regular Education, Adult	0.00	0.00	0.00	0.00	0.00	0.00	0.00			0.00	0.00	0.00
4610	Adult Independent Study	0.00	0.00	0.00	0.00	0.00	0.00	0.00			0.00	0.00	0.00
	Centers												
4620	Adult Correctional Education Adult Career Technical	0.00	0.00	0.00	0.00	0.00	0.00	0.00			0.00	0.00	0.00
4630	Education	0.00	0.00	0.00	0.00	0.00	0.00	0.00			0.00	0.00	0.00
4760	Bilingual	0.00	0.00	0.00	0.00	0.00	0.00	0.00			0.00	0.00	0.00
4850	Migrant Education	0.00	0.00	0.00	0.00	0.00	0.00	0.00			0.00	0.00	0.00
4900	Other Supplemental Education	42,043.50	285,450.44	0.00	0.00	282,968.40	0.00	0.00			10,751.63	0.00	621,213.97
5000-5999	Special Education	6,628,929.84	988,983.65	0.00	384,232.19	2,140,631.02	369.02	0.00			502,094.41	0.00	10,645,240.13
6000	ROC/P	0.00	0.00	0.00	0.00	0.00	0.00	0.00			0.00	0.00	0.00
Other Goals													
7110	Nonagency - Educational	0.00	0.00	0.00	0.00	0.00	0.00	0.00	0.00	0.00	0.00	0.00	0.00
7150	Nonagency - Other	0.00	0.00	0.00	0.00	0.00	0.00		0.00	0.00	0.00	0.00	0.00
8100		0.00	0.00	0.00	0.00	0.00	0.00		919.40	0.00		0.00	919.40
	Community Services Child Care and Development										0.00		
8500	Services	0.00	0.00	0.00	0.00	0.00	0.00		0.00	0.00	0.00	0.00	0.00
8600	County Services to Districts		1,007,511.06	0.00	46,667.81	10,000.27	0.00			2,146,147.54	160,545.38	0.00	3,370,872.06
Total Direct (	Charged Costs	9,525,600.71	3,409,228.64	513,324.97	813,792.13	3,511,298.38	369.02	0.00	919.40	2,146,147.54	1,181,810.56	0.00	21,102,491.35

\* Functions 7100-7199 for goals 8100 and 8500

# Unaudited Actuals 2020-21 County School Service Fund and Charter Schools Funds Program Cost Report Schedule of Other Costs (OC)

57 10579 0000000 Form PCR

Printed: 9/28/2021 11:32 AM

	Food Services	Enterprise	Facilities Acquisition & Construction	Other Outgo	
Type of Activity	(Function 3700)	(Function 6000)	(Function 8500)	(Functions 9000-9999)	Total
Food Services (Objects 1000-5999, 6400, and 6500)	30,868.17				30,868.17
Enterprise (Objects 1000-5999, 6400, and 6500)		0.00			0.00
Facilities Acquisition & Construction (Objects 1000-6500)			809,150.56		809,150.56
Other Outgo (Objects 1000-7999)				29,784.24	29,784.24
Total Other Costs	30,868.17	0.00	809,150.56	29,784.24	869,802.97

#### Unaudited Actuals 2020-21 County School Service Fund and Charter Schools Funds Program Cost Report

			Direct Costs		Central Admin	ĺ	Total Costs by
		Direct Charged	Allocated	Subtotal	Costs	Other Costs	Program
		(Schedule DCC)	(Schedule AC)	(col. 1 + 2)	(col. 3 x Sch. CAC line E	(Schedule OC)	(col. 3 + 4 + 5)
Goal	Program/Activity	Column 1	Column 2	Column 3	Column 4	Column 5	Column 6
Instructional	ž j	Column 1	Column 2	Column 5	Column 4	Column 5	Column
Goals							
0001	Pre-Kindergarten	4,134,997.77	177,567.22	4,312,564.99	475,214.44		4,787,779.43
1110	Regular Education, K–12	3,204.50	0.00	3,204.50	353.11		3,557.61
3100	Alternative Schools	0.00	0.00	0.00	0.00		0.00
3300	Independent Study Centers	0.00	0.00	0.00	0.00		0.00
3400	Opportunity Schools	0.00	0.00	0.00	0.00		0.00
3500	County Community Schools	1,187,007.82	12,881.27	1,199,889.09	132,219.37		1,332,108.46
3550	Community Day Schools	0.00	0.00	0.00	0.00		0.00
3600	Juvenile Courts	324,004.52	3,285.40	327,289.92	36,065.06		363,354.98
3700	Specialized Secondary Programs	0.00	0.00	0.00	0.00		0.00
3800	Career Technical Education	815,031.18	18,306.57	833,337.75	91,827.98		925,165.73
4110	Regular Education, Adult	0.00	0.00	0.00	0.00		0.00
4610	Adult Independent Study Centers	0.00	0.00	0.00	0.00		0.00
4620	Adult Correctional Education	0.00	0.00	0.00	0.00		0.00
4630	Adult Career Technical Education	0.00	0.00	0.00	0.00		0.00
4760	Bilingual	0.00	0.00	0.00	0.00		0.00
4850	Migrant Education	0.00	0.00	0.00	0.00		0.00
4900	Other Supplemental Education	621,213.97	27,767.58	648,981.55	71,513.22		720,494.77
5000-5999	Special Education	10,645,240.13	261,754.52	10,906,994.65	1,201,874.37		12,108,869.02
6000	Regional Occupational Ctr/Prg (ROC/P)	0.00	0.00	0.00	0.00		0.00
Other Goals							
7110	Nonagency - Educational	0.00	0.00	0.00	0.00		0.00
7150	Nonagency - Other	0.00	0.00	0.00	0.00		0.00
8100	Community Services	919.40	0.00	919.40	101.31		1,020.71
8500	Child Care and Development Services	0.00	0.00	0.00	0.00		0.00
8600	County Services to Districts	3,370,872.06	46,585.18	3,417,457.24	376,579.84		3,794,037.08
Other Costs		,	,	,	,		,
	Food Services					30,868.17	30,868.17
	Enterprise					0.00	0.00
	Facilities Acquisition & Construction					809,150.56	809,150.56
	Other Outgo					29,784.24	29,784.24
Other	Adult Education, Child Development,						•
Funds	Cafeteria, Foundation ([Column 3 +						
	CAC, line C5] times CAC, line E)		21,625.38	21,625.38	315,061.70		336,687.08
	Indirect Cost Transfers to Other Funds		·	·			
	(Net of Funds 01, 09, 62, Function 7210,						
	Object 7350)				(267,188.19)		(267,188.19)
	Total County School Service and						
	Charter Schools Funds Expenditures	21,102,491.35	569,773.12	21,672,264.47	2,433,622.21	869,802.97	24,975,689.65



#### YOLO COUNTY BOARD OF EDUCATION REGULAR BOARD MEETING 10/12/2021 - 03:30 PM

Printed: 10/08/2021 01:58 PM

#### 5. 8. 2021-2022 Budget Development Calendar @



#### Description

The attached Budget Development Calendar highlights the order of steps in the budget cycle, including the budget development process and interim budget reporting after budget adoption. This process is followed to ensure public hearing and adoption on the budget and Local Control and Accountability Plan prior to June 30.

Staff will review the timelines and activities at the meeting.

#### Recommendation

For information.

#### **Supporting Documents**



2021-2022 BUDGET CALENDAR

#### **Contact Person**

Debra Hinely, Director, Internal Business Services, will present this item.

### YCOE 2021-2022 BUDGET CALENDAR

Month	Activity
August	* BOE Information Item: Monthly Board Financial Report
September	* BOE Information Item: Monthly Board Financial Report
October	<ul> <li>* BOE Information Item: Budget Development Calendar</li> <li>* BOE Information Item: Unaudited Actuals (Prior budget year)</li> <li>* BOE Information Item: Monthly Board Financial Report</li> <li>* BOE Action Item: Committed Fund Balance for Facilities</li> <li>* BOE Action Item: Committed Fund Balance for Pension Contributions</li> <li>* BOE Action Item: Adoption of the Gann Limit</li> </ul>
November	<ul> <li>Prepare/verify new fiscal year position reports/FTEs</li> <li>Meet with Head Start Program Managers regarding preliminary budget</li> <li>Meet with all program managers: Review staffing, service levels and enrollment projections with program managers and staff</li> <li>BOE Information Item: Monthly Board Financial Report</li> </ul>
December	<ul> <li>* BOE Approval: First Interim Report</li> <li>* Head Start - Review staffing and service levels (Dec-Mar)</li> <li>* Meet with all program managers: Review staffing, service levels and enrollment projections with program managers and staff</li> <li>* BOE Information Item: Monthly Board Financial Report</li> </ul>
January	<ul> <li>* BOE Information Item: Governor's Budget Proposal</li> <li>* BOE Information Item: Monthly Board Financial Report</li> <li>* Budget analysis worksheets to Program Managers</li> <li>* Develop YCOE budget assumptions, guidelines and funding levels</li> <li>* Meet with all program managers: Review staffing, service levels and enrollment projections with program managers and staff</li> </ul>
February	<ul> <li>Program Managers return budget estimates to CSBS</li> <li>Hold budget and LCAP review meetings with programs as needed</li> <li>Develop personnel changes/FTEs</li> <li>Preliminary Head Start Budget to Board</li> <li>Meet with all program managers: Review staffing, service levels and enrollment projections with program managers and staff</li> <li>BOE Information Item: Monthly Board Financial Report</li> </ul>
March	<ul> <li>Program Managers continue budget development with staff</li> <li>BOE Approval: Second Interim Report</li> <li>BOE Information Item: Final Head Start Budget Presented</li> <li>BOE Information Item: Monthly Board Financial Report</li> <li>Meet with all program managers: Review staffing, service levels and enrollment projections with program managers and staff</li> </ul>

### YCOE 2021-2022 BUDGET CALENDAR

Month	Activity
April	* Finalize major changes in programs and services
	<ul> <li>Finalize personnel changes/positions to new budget year</li> </ul>
	<ul> <li>Head Start Grant Application submitted to Region 9</li> </ul>
	* Meet with all program managers: Review staffing, service levels and enrollment
	projections with program managers and staff
	* BOE Information Item: Monthly Board Financial Report
May	* BOE Information Item: Review Governor's May Revise
	* BOE Information Item: Monthly Board Financial Report
	* Meet with all program managers: Review staffing, service levels and enrollment
	projections with program managers and staff
	* Prepare final LCAP budget changes
	Complete prior year estimated actuals and beginning fund balance new year
	* Prepare and review final budget adjustments and state reports
	* Prepare budget summary documents
June	* BOE Information Item: Hold Board Budget Study Session
June	* BOE Information Item: Public Hearing for LCAP and Budget
	* BOE Information Item: Monthly Board Financial Report
	* BOE Approval: Approve/Adopt final LCAP and Budget
	BOL Approval. Approve/Adopt Illiai LeAr and Budget
July	* Budget and LCAP submitted to Superintendent of Public Instruction
	* BOE Information Item: Monthly Board Financial Report
	LCAP Timeline
July - Oct.	* Identify and consult stakeholders; conduct needs assessments
,	* Review available data for Annual Report
	·
Nov - Jan	* Continue Updating Progress on Annual Report
	<ul> <li>Review LCAP goals, actions and services for needed adjustments</li> </ul>
	* Meet with all program managers: Review LCAP related budget items
Feb - Mar	* Consult Stakeholders; Present draft LCAP to stakeholders
	* Continue modification of LCAP and updating progress on Annual Report
	* Meet with all program managers: Review LCAP related budget items
April - June	* Consult stakeholders
	* Meet with all program managers: Review LCAP related budget items
	* Finalize LCAP and Annual report
Ī	r · · ·



#### YOLO COUNTY BOARD OF EDUCATION REGULAR BOARD MEETING 10/12/2021 - 03:30 PM

Printed: 10/08/2021 01:58 PM

#### 5. 9. Monthly Board Financial Report



#### Description

Per request of the County Board of Education, attached is the current financial report for September 2021.

#### Recommendation

For information.

#### **Supporting Documents**



October Board Meeting (Sept)

#### **Contact Person**

Debra Hinely, Director, Internal Business Services, will present this item.

	Y SCHOOL SERVIC J3076 oard Meeting (Sept)	0 FINANCIAL STATEM	MENT FOR PERIOD (	07/01/2021-09/30/2	021 GLD500 L.00.0	03 09302021 1458 E	PAGE 1
	TED/RESTRICTED COMBINED	FUND: 01 GE	ENERAL FUND				
OBJECT NUMBER	DESCRIPTION	ADOPTED BUDGET	BUDGET ADJUSTMENTS		INCOME/ EXPENSE	BUDGET BALANCE	
		REVEN	NUE DETAIL				
	OTHER STATE REVENUES : OTHER LOCAL REVENUES :	6,649,256.00 3,638,185.00 7,589,240.00		7,589,240.00	609,127.81 583,965.26 69,268.42	6,040,128.19 3,054,219.74 7,519,971.58	16.05 0.91
* TOTAL Y		29,072,704.00 *					
		EXPEN	NDITURE DETAIL				
	CERTIFICATED SALARIES: CLASSIFIED SALARIES: EMPLOYEE BENEFITS: BOOKS AND SUPPLIES: SERVICES, OTHER OPER. EXPENSE: CAPITAL OUTLAY: DIRECT SUPPORT/INDIRECT COSTS:	7,984,580.00 6,719,744.00 920,842.00 7,320,092.00 153,016.00		7,984,580.00 6,719,744.00 920,842.00 7,320,092.00 153,016.00	1,735,591.73 1,140,861.84 54,027.28 826,820.63 106,926.09	5,578,882.16 866,814.72 6,493,271.37 46,089.91	21.73
* TOTAL Y	EAR TO DATE EXPENDITURES * *	29,420,666.00 *	.00 *	29,420,666.00 *	5,310,481.67 *	24,110,184.33 *	18.05
OBJECT NUMBER	DESCRIPTION					ENDING BALANCE	
ASSETS AN	D LIABILITIES :	FUND	RECONCILIATION				
9110	CASH IN COUNTY TREASURY				1,778,446.92-	1,778,446.92-	

<sup>\*\*\*</sup>Estimated beginning balance will be provided during the board meeting.



#### YOLO COUNTY BOARD OF EDUCATION REGULAR BOARD MEETING 10/12/2021 - 03:30 PM

Printed: 10/08/2021 01:58 PM

#### 6. Suggested Future Agenda Item(s)

#### Description

- Trustee Moreno -Report on why students decided not to return to campus (survey data).
- •
- Board Retreat items:
- Board Study Session/presentation on accountability and curriculum (hearing from students second language learners and parents on issue).
- Statement on YCOE's collective view that will set tone and template for future trustees on the budget.
- Create a sheet listing COE property leased and/or owned (amounts owed annual payment) for future use
- Document to share with Board to close out YCCA and the required steps in this process with lessons learned as a future board meeting item. Also a short financial report on this item.



### YOLO COUNTY BOARD OF EDUCATION REGULAR BOARD MEETING 10/12/2021 - 03:30 PM

Printed: 10/08/2021 01:58 PM

#### 7. ADJOURNMENT